
# PILOT









THE ALL-NEW 2016 PILOT

The all-new Honda Pilot is all about creating opportunities. To travel new places or revisit a favorite. To make a new acquaintance or reconnect with an old one. To try something new or rediscover a fun pastime. And to do it all in a vehicle restyled and reimagined to make every journey both seemingly effortless and eminently enjoyable. That's life in the Pilot.





Honda reminds you to secure cargo items.

DESIGN

The Pilot is at home wherever you park it. It's been completely restyled with a bold, new look that makes it stand out in a crowd and sleek, clean lines that help it fit in to any environment.

The world is full of possibilities. Go explore them.
The new intelligent Variable Torque Management™
(i-VTM4™) AWD system helps you hit the road with the confidence you'll stay on it (select models).



Honda reminds you to secure cargo items.

CONFIDENCE

#### INTELLIGENT TRACTION MANAGEMENT

Sandy strands of beach. Snowy mountain roads. Muddy rain-soaked routes. Simply push a button to select the mode\* that matches your driving conditions and the Pilot will optimize handling for that type of terrain (EX and above).





INTERIOR DESIGN

The beauty of the Pilot, aside from the obvious exquisite styling, is that you don't have to travel far to feel like you're getting away from it all. That's because the Pilot is packed with upscale amenities that put you in a better place no matter where you're headed.



**INTERIOR AMENITIES** 

Most SUVs boast forward-thinking technology, but the Pilot ensures its innovations reach the rear seats, too. While it's loaded with advanced features that help keep the driver in touch and at ease at all times, higher trims give rear-seat passengers extra luxuries to enjoy.

#### PANORAMIC ROOF


Follow the sun, chase the moon or just stare up at the sky through a panoramic roof that provides another way to see the world (Elite).

#### **HEATED 2ND-ROW CAPTAIN'S CHAIRS**

Although everyone rides in style in the Pilot Elite, 2nd-row passengers enjoy the added pleasures of a pair of heated captain's chairs.

#### ONE-TOUCH 2ND-ROW SEATS

Accessing the 3rd row is now effortless. Easy-to-reach one-touch buttons automatically slide the 2nd-row seats forward without the need to push, pull or prod (EX-L and above).



#### SIGNATURE LED HEADLIGHTS

The Pilot offers LED Daytime Running Lights (EX and above) with LED headlights (Elite) for a more stylish look and more illuminating performance.

#### **BLU-RAY REAR ENTERTAINMENT**

Passengers in the 2nd and 3rd rows enjoy high-definition entertainment thanks to the addition of a Blu-ray/DVD player (Touring, Elite).

#### INTEGRATED SUNSHADES

Let the sun shine in or enjoy the shade. The choice is yours with easily accessible built-in 2nd-row shades (EX-L RES and above).

#### **PUSH BUTTON START**

Every Pilot now comes with this feature so you can begin your everyday getaways with the push of a button.

#### CONNECTIVITY

There are many ways to plug and play via HDMI®2 (EX-L RES and above) and multiple USB ports (EX and above), or an MP3/auxiliary input jack.

#### **MULTI-INFORMATION DISPLAY**

The easy-to-read Multi-Information Display is right up front, ensuring that the information you want is always at the ready.

#### HD RADIO™3 AND DIGITAL TRAFFIC

Stay up to date on current music trends with HD Radio (Elite) and current traffic conditions with the subscription-free Honda HD Digital Traffic (Navi-equipped models).

#### HondaLINK<sup>1</sup> NEXT GENERATION

By making news, social media, audio books and more accessible from the Display Audio screen, you're never far from the info you want (EX and above).





\*Honda reminds you to properly secure items in the cargo area.

MOBILITY

No two days are ever the same. So you need a vehicle that can quickly shift focus to match your evolving interests. The Pilot does just that with an agile interior delivering a seemingly limitless level of versatility.

#### DUAL-POSITION REVERSIBLE CARGO LID

Flip the cargo lid up when you need a deeper space for taller items, or turn it over to keep the carpeted side clean when carrying wet or dirty items.

#### FLEXIBLE CARGO MANAGEMENT

Whether you want to fit a double stroller or a giant cooler, the Pilot has the cargo capacity to help meet your needs.\*



#### **PERFORMANCE**

When it comes to performance, the Pilot delivers in more ways than one. Take the new 3.5-liter direct-injection V-6 EarthDreams® Technology engine, for example. It produces 280 horsepower\* and 262 lb-ft of torque,\* but still helped the Pilot receive an impressive 27-mpg highway rating.†

\*SAE net. 120 city/27 highway/23 combined mpg rating for 2WD 9AT models. Based on 2016 EPA mileage ratings. Use for comparison purposes only. Your mileage will vary depending on how you drive and maintain your vehicle, driving conditions and other factors.


#### 9-SPEED AUTOMATIC TRANSMISSION

The new Pilot literally leads the way as the first Honda to offer a 9-speed transmission (Touring, Elite). Race-inspired paddle shifters help you appreciate each one.

#### Honda LANEWATCH<sup>TM4</sup>

Change lanes with confidence. Honda LaneWatch uses a small camera to put your passenger-side view right in front of you on the Display Audio screen (EX, EX-L, Touring).

REAR LOCK





**SAFETY** 

The new Pilot features a full suite of available technologies that can help you sense potential hazards on the road, and in some cases help keep those dangers from turning into something more.

#### COLLISION MITIGATION BRAKING SYSTEMTMS

This innovative offering can help bring your Pilot to a stop by automatically applying brake pressure when the system determines a frontal collision is unavoidable.\*

#### ROAD DEPARTURE MITIGATION SYSTEM<sup>6</sup>

The RDM system can determine if you cross over detected lanes without signaling and can even provide steering and braking assistance to help you stay in your lane.\*

#### LANE DEPARTURE WARNING<sup>7</sup>

If you make an unindicated and possibly unintentional departure from a detected lane, you'll be alerted by warnings both visual and audible.\*

#### FORWARD COLLISION WARNING<sup>8</sup>

Audio and visual alerts will warn you if this system determines you're at risk of colliding with a vehicle it detects in front of you.

#### ACE™ BODY STRUCTURE

By distributing frontal impact energy more evenly through the vehicle, the Advanced Compatibility Engineering™ body structure helps protect passengers.

#### SIGNATURE LED TAILLIGHTS

LED taillights are an attractive and important addition, as they clearly signal your braking intentions to vehicles behind you.

#### SMARTVENT® AIRBAGS

Front side airbags<sup>†</sup> feature SmartVent technology designed specifically to help protect the driver and front passenger in the event of a side-impact collision.

#### MULTI-ANGLE REARVIEW CAMERA9

Every 2016 Pilot comes with a standard multi-angle rearview camera with guidelines so you can get a better view when backing up.

\*EX with Honda Sensing, EX-L with Honda Sensing, Touring and Elite. †Honda reminds you and your passengers to always use seat belts and appropriate child seats. Children 12 and under are safest when properly restrained in the rear seat.

EXTERIOR SPECIFICATIONS

## WHITE DIAMOND PEARL STEEL SAPPHIRE METALLIC





CDVCTAL DLAGV DEADL	
CRYSTAL BLACK PEARL	

#### INTERIOR LX & EX INTERIOR EX-L, TOURING & ELITE

**DARK CHERRY PEARL** 

**GRAY FABRIC** 



BLACK LEATHER

#### KEY STANDARD FEATURES FOR ALL PILOT MODELS

- 280-hp,<sup>10</sup> 3.5-liter i-VTEC\* V-6 engine with direct injection
- Intelligent Variable Torque Management™ (i-VTM4™) AWD system (available)
- Multi-angle rearview camera<sup>9</sup> with guidelines
- Rear privacy glass
- Push button start

#### TRIM COMBINATIONS

Exterior/Interior Colors	LX & EX
Black Forest Pearl	Beige
Crystal Black Pearl	Gray
Dark Cherry Pearl	Beige
Lunar Silver Metallic	Gray
Modern Steel Metallic	Gray
Obsidian Blue Pearl	Gray
Steel Sapphire Metallic	Gray
White Diamond Pearl	Beige

EX-L	
Beige	
Black or Gray	
Beige	
Gray	
Black or Gray	
Gray	
Gray	
Beige	

	I
Exterior/Interior Colors	TOURING & ELITE
Black Forest Pearl	Beige
Crystal Black Pearl	Black or Gray
Dark Cherry Pearl	Beige
Lunar Silver Metallic	Black* or Gray
Modern Steel Metallic	Black or Gray
Obsidian Blue Pearl	Gray
Steel Sapphire Metallic	Gray
White Diamond Pearl	Black* or Beige
*Black Leather available only on	Elite.

\*\*Depending on use, HondaLink\*\* can transmit to Honda and its providers a vehicle's location, speed and other operating conditions, information that may be tied to the vehicle identification number (VIN) and can be combined to create a track of a vehicle. Check the HondaLink website for smartphone compatibility. For a full explanation of HondaLink functionality and Honda's data use and privacy policy, see http://owners.honda.com/hondalink. \*\*HDMII, the HDMI Logo, and High-Definition Multimedia Interface are trademarks or registered trademarks of HDMI Licensing, LLC, in the United States and other countries. \*\*HD Radio\*\* is a proprietary trademark of Billiquity Digital Corporation. \*\*Display accuracy will vary based on weather, size of object and speed, and the display may not observe the state of the conditions of the proprietary exhibition of the conditions of the proprietary exhibition of the conditions of the proprietary exhibition of the proprietar





EX & EX-L



TOURING & ELITE

#### LX

- 280-hp,10 3.5-liter i-VTEC® V-6 engine with direct injection
- 6-speed automatic transmission
- Variable Cylinder Management<sup>™</sup> (VCM®)
- Hill start assist
- Intelligent Variable Torque Management<sup>™</sup> (i-VTM4<sup>™</sup>) AWD system (available)
- 18-inch alloy wheels
- Multi-angle rearview camera with guidelines
- Tire Pressure Monitoring System (TPMS)<sup>11</sup> with Tire Fill Assist and location and pressure indicators
- One-touch turn indicators
- Rear privacy glass
- Push button start
- Tilt and telescopic steering column
- Capless fuel filler
- Illuminated steering wheel-mounted controls
- 5-inch color LCD screen
- Bluetooth®12 streaming audio
- $\bullet \ \textit{Bluetooth}^{12} \ \mathsf{HandsFreeLink}^{\circledast}$
- USB Audio Interface<sup>13</sup>
- 4.2-inch multi-information display

#### EX adds to or replaces LX features

- Intelligent Traction Management
- Remote engine start
- LED Daytime Running Lights (DRL)
- Smart Entry
- Fog lights
- Tri-zone automatic climate control system with humidity control and air filtration
- Driver's seat with 10-way power adjustment, including power lumbar support
- SMS text message function<sup>14</sup>
- USB Audio Interface<sup>13</sup> (additional 2 ports) (3 ports total)
- 8-inch Display Audio with electrostatic touch-screen
- HondaLink®1 Next Generation
- SiriusXM® Radio<sup>15</sup>
- Pandora®16 compatibility
- Exterior temperature indicator
- Available Honda Sensing suite of safety and driver-assist features

### EX-L adds to or replaces EX features

- One-touch power moonroof with tilt feature
- Power tailgate
- Leather-wrapped steering wheel
- Automatic-dimming rearview mirror
- One-touch 2nd-row seats
- Front passenger's seat with 4-way power adjustment
- Leather-trimmed interior
- Heated front seats
- Available Rear Entertainment System (RES)<sup>17</sup> with 115-volt power outlet, HDMI<sup>®2</sup> Interface and integrated 2nd-row sunshades
- Available Honda Satellite-Linked Navigation System™<sup>18</sup> with voice recognition and Honda HD Digital Traffic

#### TOURING

adds to or replaces EX-L features

- 9-speed automatic transmission with Shift-By-Wire (SBW) and paddle shifters
- 20-inch alloy wheels
- Roof rails
- Body-colored parking sensors
- Blu-ray Rear Entertainment System (RES) with 115-volt power outlet, HDMI<sup>2</sup> Interface and integrated 2nd-row sunshades
- Blue ambient LED lighting
- USB ports (additional two 2nd-row ports) (5 total)
- Honda Satellite-Linked Navigation System<sup>18</sup> with voice recognition and Honda HD Digital Traffic
- 540-watt premium audio system with 10 speakers, including subwoofer
- Standard Honda Sensing suite of safety and driver-assist features

#### ELITE

adds to or replaces Touring features

- Intelligent Variable Torque Management (i-VTM4) AWD system
- Blind spot information system (BSI)<sup>19</sup> with cross traffic monitor
- Rain-sensing windshield wipers
- Panoramic roof
- LED headlights with auto-on/off and auto high-beam
- Heated steering wheel
- Perforated heated and ventilated front seats
- Perforated heated 2nd-row captain's chairs
- HD Radio™3

**©HONDA**Financial
Services

Whether you buy or lease a Honda vehicle, Honda Financial Services can assist you with the process. Please ask your dealer which lease or purchase plan best suits your needs.



Honda Care\* is an affordable, comprehensive vehicle and travel protection plan backed by Honda reliability, service and parts. Please



Manufactured to the same strict standards as Honda vehicles, Honda Genuine Accessories are the perfect way to personalize and protect your vehicle. Please see your Honda dealer for details.

All 2016 Honda vehicles - and any Honda Genuine Accessories installed at the time of vehicle purchase - are covered by a 3-year/36,000-mile limited warranty.<sup>20</sup> Plus, Honda cars and trucks are covered by a 5-year/60,000-mile Limited Powertrain Warranty,<sup>20</sup> too. For more information or assistance, see your Honda dealer or please give us a call at 1-800-33-Honda.

24-hour emergency road service is available to you in the United States, Puerto Rico and Canada throughout your 3-year/36,000-mile limited warranty term, starting with 2015 vehicles. Services include jump-starting, flat tire and lockout assistance, towing, and more (limitations apply). Call 1-866-864-5211.

For more information and complete specifications, go to pilot.honda.com



 ${\sf pilot.honda.com}$ 





Powerful. Agile. Versatile enough to handle almost any condition. It's no wonder Honda is the official vehicle of the NHL.<sup>®21</sup>

















Join the millions of other Honda fans and connect with us socially.  $^{22}\,$