





INTRODUCING THE NEW 2011 F-150

With 4 high-tech new engines, including a revolutionary EcoBoost[™] Ti-VCT,¹ the toughest truck lineup in the class is now the most powerful and the most fuel-efficient too. It tows the most in the class – up to **11,300 LBS**² It hauls the most – up to **3,060 LBS**² It generates the most available power – up to **411 HP**. It gets you the most bang for your buck at the pump – up to **23 MPG HWY**.³ 10 distinctive models. 3 cab configurations. 3 box lengths. Whatever you need a truck to do best, the F-150 lineup delivers. This is the future. This is the new 2011 F-150.

¹EcoBoost available in early 2011. ²Class is Full-Size Pickups under 8,500 lbs. GVWR non-hybrid. Best-in-class payload and towing when properly equipped. ³EPA-estimated 17 city/23 hwy/19 combined mpg on 3.7L V6 4x2.





EVERY POWERTRAIN BEATS THE COMPETITION.

Horsepower. Torque. Or even mpg. The numbers speak for themselves. Get **BEST-IN-CLASS 23 MPG HWY**¹ with the standard 3.7L V6, **BEST-IN-CLASS 411 HP AND 434 LB-FT. OF TORQUE** with the available 6.2L V8, or your pick of powerful combinations in between. Equipped with the **ONLY STANDARD 6-SPEED AUTOMATIC TRANSMISSION** in the class and the available new SelectShift Automatic,[™] you can't go wrong. Twin-independent variable cam timing (Ti-VCT) enables precise control of the camshafts on 3 of these high-tech new engines to help deliver better fuel efficiency along with more power. And every one is engineered to meet Built Ford Tough® standards for **LONG-LASTING DURABILITY**. Proven over millions of miles of harsh real-world and laboratory testing, they've got what it takes to power the new F-150.

NEW 3.7L Ti-VCT 4-VALVE V6 FFV

It's the most fuel-efficient engine in the class, and it delivers the most horsepower along with torque no other standard V6 can beat. Piston cooling jets inside this engine spray oil directly on the underside of the pistons to help keep them cool under extreme operating conditions. As a Flex Fuel Vehicle (FFV) engine, the 3.7L can run on E85, gasoline or any combination of the two.

17 city/23 hwy/19 combined mpg²

NEW 5.0L Ti-VCT 4-VALVE V8 FFV

It's the most fuel-efficient of any comparable³ V8 engine and it delivers the most horsepower, torque and capability. The intake camshaft on this engine is specifically designed to help achieve its low-end torque. It also features cast exhaust manifolds and a unique engine oil cooler for heavy-duty use and durability.

15 city/21 hwy/17 combined mpg²

NEW 6.2L 2-VALVE V8

This free-breathing Ford-built beast delivers the most horsepower and torque available on any engine in the class. Baja-tested by the Ford Special Vehicle Team (SVT) and already proven in the 2011 Super Duty,[®] it boasts a cast-iron engine block with 4-bolt main bearing caps and 2 additional cross bolts for extreme durability. Using 2 spark plugs per cylinder helps improve efficiency and increase engine torque.

13 city/18 hwy/14 combined mpg²

NEW 3.5L ECOBOOST TI-VCT

This innovative new engine efficiently delivers the highest max. towing and payload capabilities in the class. Twin turbochargers combine with highpressure direct injection for a remarkably balanced performance. Read on to see how EcoBoost is advancing the future of truck.


EPA certification pending



NEW F-150





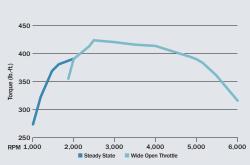


PROVEN TRUCK TECHNOLOGY. UNPRECEDENTED RESULTS.


The future is now. Introducing the innovative new 3.5L EcoBoost[™] Ti-VCT direct-injection twin-turbo engine! The first engine of its kind available in any full-size pickup, EcoBoost is the ideal choice for towing and hauling. It utilizes advanced technology and engineering similar to that found in heavy-duty turbo-diesel truck engines to help F-150 deliver a **BEST-IN-CLASS MIX OF TORQUE, CAPABILITY AND EFFICIENCY**. It can tow more than any competitor (up to 11,300 lbs.)? haul more (up to 3,060 lbs.), give you more torque (420 lb.-ft.) and do it all efficiently. Extensive durability testing pushed EcoBoost to extremes, ensuring that it is **BUILT FORD TOUGH**. Lab tests ran it at full-boost for over 1,900 hours straight. And deep thermal shock cycles repeatedly tortured it with abrupt 250° temperature swings, replicating 10 years of use in the harshest environments. This is the most productive truck engine in the class.

- BEST-IN-CLASS TORQUE
- BEST-IN-CLASS TOWING
- BEST-IN-CLASS PAYLOAD

¹3.5L EcoBoost available in early 2011. ²When properly equipped.



TORQUE BEATS ALL COMPETITORS with the new 3.5L EcoBoost Ti-VCT. It reaches over 90% of peak torque way down at 1,700 rpm and holds strong all the way up through 5,000 rpm.



TWIN TURBOCHARGERS create exceptional power by recycling exhaust gas through turbines – spinning up to 205,000 rpm – to pressurize or "boost" the air that mixes with atomized fuel in the combustion chamber. The turbo's convection cooling system works even after the engine is turned off, to help eliminate the extreme-heat issue of coking. And performance is unaffected in high-altitude environments.



HIGH-PRESSURE DIRECT INJECTION employs a precise spray pattern to disperse fuel directly into the chamber during intake, contributing to clean, fuel-efficient operation. Fuel literally atomizes with pressurized air before the spark ignites the mixture during the compression stroke. Combining the proven diesel truck engine technologies of direct injection and turbocharging in this new gasoline engine results in smooth, immediate acceleration. In any gear. At any speed.





THE BEST. WHATEVER THE MEASURE: HP. LB.-FT. MPG. LBS.

THE NEW **F-150**

BEST PERFORMANCE

- Best-in-class 411 hp with available 6.2L 2-Valve V8
- Best-in-class torque: 434 lb.-ft. with available 6.2L 2-Valve V8 or 420 lb.-ft. with available 3.5L EcoBoost[™] Ti-VCT¹

BEST MPG

- Best-in-class standard 17 city/23 hwy/ 19 combined mpg² on 3.7L V6
- Best of any comparable³ V8: 21 mpg² hwy on 5.0L V8

BEST TOWING

- Best-in-class max. towing capability: 11,300 lbs.⁴
- Standard trailer sway control
- Available trailer brake controller, rear view camera and telescoping trailer tow mirrors

BEST PAYLOAD

- Best-in-class max. payload capability: 3,060 lbs⁴
- Best-in-class cargo box volume: 81.3 cu. ft.
- Class-exclusive available box side steps
- Class-exclusive available tailgate step

BEST CONNECTIVITY

- Industry-exclusive available Ford SYNC[®] voice-activated, in-vehicle connectivity system with hands-free calling
- Available voice-activated Navigation System with SIRIUS Traffic[™] and SIRIUS Travel Link[™]
- Industry-exclusive available Ford Work Solutions[™] in-dash computer

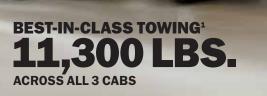
^{13.5L} EcoBoost available in early 2011. ²EPA-estimated non-hybrid 4x2 engine fuel economy. ³Small V8 engines of 5.0L or less displacement. ⁴Maximum capability when properly equipped. See your Ford Dealer for specific equipment and other limitations.





TOWS THE MOST WITH UNMATCHED CONFIDENCE.

F-150 is the first and only truck to combine best-in-class max. towing¹ capability of up to 11,300 lbs. in every cab type, the stabilization technology of standard trailer sway control, and an optional integrated trailer brake controller, offering you a level of **TOWING CONFIDENCE NO OTHER TRUCK CAN TOUCH**. New for 2011, the standard 6-speed transmission with available SelectShift Automatic[™] (included in all Trailer Tow Packages) features a progressive Range Select mode you can use to **LOCK OUT UPPER GEARS FOR BETTER PERFORMANCE** when the truck is heavily loaded or when towing on grades. Rest assured, your trailer's reign of terror is over.





TRAILER SWAY CONTROL uses a yaw motion sensor in the ADVANCETRAC® WITH RSC® (ROLL STABILITY CONTROL™) system to detect trailer sway through the motions of the truck. AdvanceTrac can then automatically take countermeasures, such as selective wheel braking and reducing engine torque, to help you maintain control of both the truck and the trailer.²



TRAILER BRAKE CONTROLLER³ is a factory-integrated option that uses braking input, vehicle speed and information from the vehicle's Anti-Lock Brake System (ABS) to balance the performance of the truck brakes and electric trailer brakes.



REAR VIEW CAMERA option displays a full-color image in your auto-dimming rearview mirror or on the available Navigation System's 8-in. screen (shown). Just shift into Reverse for a wide-angle view behind the truck, complete with a distance guide. The rearview mirror display is 37.5% larger this year.

¹Maximum capability when properly equipped. See your Ford Dealer for specific equipment and other limitations. ²Remember that even advanced technology cannot overcome the laws of physics. It's always possible to lose control of a vehicle due to inappropriate driver input for the conditions. ³Trailer brake controller verified to be compatible with electrically actuated drum brakes and certain electric-over-hydraulic brake systems. See your Ford Dealer for details.



fordvehicles.com



ge and other available equipment

Pac

Chroi

F-150 LARIAT SuperCrew 4x4 in Golden Bronze/Pale Adobe Two-Tone with LARIAT

HAULS THE MOST AND MAKES IT EASIER TO ACCESS.

This truck knows how to **HANDLE ANY SITUATION**. From lumber to pavers to your latest challenge, transporting even the heaviest cargo is fast and easy with F-150. You get:

- BEST-IN-CLASS MAX. PAYLOAD¹ CAPABILITY (3,060 lbs.)
- BEST-IN-CLASS CARGO BOX VOLUME (up to 81.3 cu. ft.)
- BEST AVAILABLE PICKUP BOX ACCESS (optional steps on all 3 sides)

Year after year, Ford puts practical new features on the road before anybody else to help you **GET THE MOST OUT OF EVERY DAY**. Features like the available class-exclusive tailgate step and box side steps, and the **STOWABLE BED EXTENDER** option. All ready whenever you need them. F-150 is the hardest working, most productive truck out there.





TAILGATE STEP is a classexclusive option that makes accessing the cargo box easy. Just raise the grab bar and flip down the skid-resistant step. Stows in the tailgate.



BOX SIDE STEPS are another classexclusive F-150 option. There's one on each side of the box and each can handle up to 500 lbs. No hands required – you can deploy or stow them with your foot.





CUTTING-EDGE TECHNOLOGY EASES YOUR DRIVE.

In so many ways. Take the standard electric power-assisted rack-and-pinion steering that makes **PARKING AND OTHER LOW-SPEED MANEUVERS MUCH EASIER** on you while helping F-150 achieve better fuel efficiency compared to hydraulic systems. This new steering system even counteracts the pull of a crowned road or steady crosswind and damps out steering wheel vibration from small road irregularities. Smart, voice-activated options like the ultra-capable Navigation System and our exclusive Ford SYNC[®] help **KEEP YOU CONNECTED, ENTERTAINED AND MORE** with your hands on the wheel and your eyes on the road.





NEW 4.2-IN. LCD PRODUCTIVITY SCREEN displays engaging, easy-to-use menus that can help you track fuel usage, explore unique truck applications and even properly connect your trailer. Steering wheel-mounted 5-way controls enable you to keep both hands on the wheel while utilizing this available technology.



NAVIGATION SYSTEM features a vibrant 8-in, LCD touch screen with colorful maps that you can zoom and scroll, paired with a premium AUDIO SYSTEM FROM SONY including in-dash single-CD player. New for 2011, HD RADIO[™] technology helps it deliver your favorite AM and FM channels, plus new local FM channels, in crystal-clear digital sound. This available system plays DVDs when in Park and provides nearly 10 gigs of storage space for your music and photos. It also includes an introductory 6-month subscription to SIRIUS TRAFFIC and SIRIUS TRAVEL LINK, which provides continuously updated traffic information, plus fuel prices, weather reports, movie listings, sports scores and more.





VOICE-ACTIVATED FORD SYNC is an award-winning, available system that works with your paired Bluetooth®-enabled mobile phone and your digital media player. It provides hands-free calling, plays music, and delivers Vehicle Health Reports and 911 ASSIST.[™] All with the touch of a button and voice commands. SYNC with TRAFFIC, DIRECTIONS AND INFORMATION services provides turn-by-turn directions, personalized traffic alerts and more.² SYNCMYRIDE.COM has the latest details. SYNC. Say the word.

SIRIUS® SATELLITE RADIO, available on many models, features an introductory 6-month subscription to over 130 channels including 100% commercial-free music, plus the best in sports, news, talk and entertainment, 24/7, coast-to-coast. New for 2011, you can add The Best of XM at no charge.¹

¹Service available in the 48 contiguous states and DC. Some SIRIUS Traffic and SIRIUS Travel Link features are unavailable while driving. Traffic updates available in select markets. SIRIUS, XM and all related marks and logos are trademarks of SIRIUS XM Radio, Inc. Subscriptions governed by SIRIUS Terms and Conditions available at sirius.com, and sold separately after complimentary trial period. ²Driving while distracted can result in loss of vehicle control. Only use mobile phones and other devices, even with voice commands, when it is safe to do so. Traffic alerts and turn-by-turn directions available in select markets. Standard text messaging and data rates apply.





USABI CAB SPACE IN THE CLASS.

It's true. F-150 SUPERCREW delivers an interior experience like no other. We're talking room to spare, lots of creature comforts, superb cargo space and utmost flexibility - this truck has it all. The ACTIVE COMFORT seat-contour design provides just the right amount of support in all the right places, while angled rear seat backs create a more relaxed, natural seating position. The ultra-convenient ONE-TOUCH 60/40 SPLIT REAR SEAT folds up to reveal a fully flat load floor. And IT'S SO QUIET in here you might forget you're in a truck.





/ F-150

COMPLETELY FLAT LOAD FLOOR on SuperCrew models - the only one available in the class. With the rear seat folded up, you've got 59.9 cu. ft. of cargo space to fill.

NEW POWER-TILT/ TELESCOPING STEERING COLUMN includes a memory feature that allows 2 different drivers to store their unique settings and recall them in an instant. Standard on KING RANCH,® PLATINUM, the new LARIAT LIMITED, and Ford Harley-Davidson[™] F-150.





NEW 110-VOLT POWER INVERTER is conveniently located on the back of the available flow-through center console.

DUAL-ZONE ELECTRONIC AUTOMATIC TEMPERATURE CONTROL. standard on LARIAT. KING RANCH, PLATINUM, LARIAT LIMITED and Ford Harley-Davidson F-150. combines with the available **HEATED AND COOLED FRONT** SEATS to help increase your comfort in all climates.



and

in Black with Sienna Brown

E-150 PLATINUM SuperCrew 4x4





OFF-ROAD WARRIOR, BUILT FOR ACTION.

When it's time to cut loose, you want the truck that's built to take whatever you dish out: F-150. **BUILT FORD TOUGH®** with proven underpinnings. It sits on a double-wishbone, coil-over-shock, independent front suspension with gas shock absorbers and two-stage, variable rate rear leaf springs. FX4 is off-road ready with standard **ELECTRONIC SHIFT-ON-THE-FLY 4x4**, an electronic-locking rear differential, 3 underbody **SKID PLATES** and 2 front tow hooks. A new **OFF-ROAD PACKAGE** including many of these same features is optional on XLT, LARIAT and KING RANCH® 4x4s.



CLASS-EXCLUSIVE OFF-ROAD

DISPLAY in the available new LCD Productivity Screen gives you instant feedback on pitch angle, wheel direction and bank angle for more precise maneuvering over treacherous terrain.



ELECTRONIC-LOCKING REAR DIFFERENTIAL uses a true mechanical dog-clutch mechanism

to lock both rear axle shafts together so they turn at the same speed for maximum traction. Standard on FX4 and SVT RAPTOR; included in the available new Off-Road Package.





STRONGEST BACKBONE IN THE CLASS.

HYDROFORMED FRAME RAIL DESIGN allows extremely tight tolerances for manufacturing consistency and excellent structural performance.

THROUGHWELDED, FULLY BOXED CROSSMEMBERS are optimized for strength and precisely positioned to create a flat load floor. Throughwelding helps create a highly rigid structure, which mitigates frame flex and contributes to stable towing.

TWIN-TUBE SHOCKS at all 4 corners help refine the ride and improve control in various road conditions. Rear shocks are mounted outside of the frame rails to reduce body lean and enhance rear axle control.

> WIDE REAR LEAF SPRINGS provide outstanding axle control, while balancing ride smoothness with best-in-class load capability.

TUNED SHEAR-STYLE BODY MOUNTS help keep road vibration away from the vehicle body so you can enjoy a quiet, comfortable ride. 4-WHEEL DISC BRAKES WITH ANTI-LOCK BRAKE SYSTEM provide the confidence of a firm pedal feel backed by substantial stopping power. Non-Asbestos Organic (NAO) type linings generate less dust for cleaner wheels.

COIL-OVER-SHOCK

includes control arm bushings for lateral stiffness, while the overall system delivers a smooth ride, crisp steering and excellent control.

Strategic use of **HIGH-STRENGTH STEEL** in key structural elements including the fully boxed, ladder-style frame (shown above) and **ULTRA-HIGH-STRENGTH STEEL** in the passenger safety cage (shown in red at right) helps F-150 deliver its **CLASS-LEADING CAPABILITIES** while maintaining a lighter weight than it could using plain steels. Every truck gets 6 standard airbags including front-seat side "K" bags and the side-curtain airbags in our Safety Canopy® System. The available MyKey® owner controls feature lets you program an ignition key with specific parameters to help **ENCOURAGE SMART DRIVING HABITS**. Perfect for work crews, it's one more way F-150 offers you peace of mind.





STANDARD FEATURES

MECHANICAL

90,000-mile tune-up interval ¹
Easy Fuel® capless fuel filler
Electronic brakeforce distribution (EBD)
Fail-Safe Engine Cooling System
Front stabilizer bar
Gas-pressurized twin-tube shock absorbers
Hood-open assist mechanisms
Jack (2-ton)
Lightweight aluminum hood
Maintenance-free 78-amp-hr, 750-CCA battery
with battery saver
Parking brake, foot-operated with hand-release
Power 4-wheel vented-disc brakes with ABS
Power rack-and-pinion steering
Spare tire with underframe winch with safety catch
Stainless steel exhaust system (major components)
Suspension – Front: long-spindle, double-wishbone
coil-over-shock; rear: leaf springs
Trailer tow with 4-pin connector

INTERIOR

belt energy-management retractors, safety belt usage 6, driver's seat position sensor, crash severity sensor, t control module and Front-Passenger Sensing System ³ Canopy [®] System with side-curtain airbags ² for all d rollover sensor
t control module and Front-Passenger Sensing System ³ Canopy® System with side-curtain airbags ² for all
Canopy® System with side-curtain airbags ² for all
d rollovar cancor
ock® Passive Anti-Theft System
trusion door beams
st-Crash Alert System™
ire/wheel lock
ssure Monitoring System (excludes spare)
way control

HD Radio is a proprietary trademark of iBiguity Digital Corp. Microsoft and Windows are registered trademarks of Microsoft Corporation. The Bluetooth word mark is a trademark of the Bluetooth SIG, Inc. King Ranch is a registered trademark of King Ranch, Inc. Harley-Davidson, Harley, and the Bar & Shield logo are among the trademarks of H-D Michigan LLC. Manufactured by Ford Motor Company under license from Harley-Davidson Motor Co FOX Racing Shox is a trademark of Fox Factory, Inc. Microlise is a registered trademark of Microlise Limited. DEWALT is a registered trademark of The Black & Decker Corporation.

Master Lock is a registered trademark of Master Lock Company LLC.

¹Under normal driving conditions with routine fluid and filter changes. ²Always wear your safety belt and follow airbag warning label instructions. ³Right-front-passenger seat only.

EXTERIOR

Cargo box tie-downs (4) Outer door-sill scuff pads

Stake-bed pockets

Stone guards, front and rear

SAFETY & SECURITY

Brake/shift interlock

Front-seat side airbags²

Fuel pump inertia shutoff switch

Tow hooks (2 in front; 4x4 only)

Windshield wipers - Intermittent

Aerodynamic clear-lens dual-beam halogen headlamps Cargo box lamp integrated into center high-mounted stop lamp

Removable tailgate with key lock and tailgate assist

3-point safety belts for all front and all rear seat positions

LATCH - Lower Anchors and Tether Anchors for Children Personal Safety System[™] for driver and right-front passenger

Alert chimes for headlamps-on, key-in-ignition and safety belt

AdvanceTrac[®] with RSC[®] (Roll Stability Control[™])

Belt-Minder® front safety belt reminder

New Vehicle Limited Warranty. We want your Ford F-150 ownership experience to be the best it can be. So under this warranty, your new vehicle comes with 3-year/36,000mile bumper-to-bumper coverage, 5-year/60,000-mile Powertrain Warranty coverage, 5-year/50,000-mile safety restraint coverage, and 5-year/unlimited-mile corrosion (perforation) coverage - all with no deductible. Please ask your Ford Dealer for a copy of this limited warranty.

Roadside Assistance. Covers your vehicle for 5 years or 60,000 miles, so you have the security of knowing that help may be only a phone call away should you run out of fuel, lock yourself out of the vehicle or need towing. Your Ford Dealer can provide complete details on all of these advantages.

Ford Credit. Get the ride you want. Whether you plan to lease or finance, you'll find the choices that are right for you at Ford Credit. Ask your Ford Dealer for details or check us out at fordcredit.com.



XL

Includes all standard features, plus:

MECHANICAL

3.7L Ti-VCT 4-valve V6 FFV engine (Regular Cab, SuperCab, and 4x2 SuperCrew 145-in. WB)

5.0L Ti-VCT 4-valve V8 FFV engine (4x4 SuperCrew

and 4x2 SuperCrew 157-in. WB)

Electric power-assisted steering

Electronic 6-speed automatic transmission with tow/haul mode Electronic shift-on-the-fly (ESOF) (4x4 with 5.0L engine) Mechanical shift-on-the-fly (MSOF) (4x4 with 3.7L engine)

17-in. Gray styled-steel wheels

P235/75R17 BSW all-terrain tires (Regular Cab and SuperCab) P255/65R17 OWL all-season tires (SuperCrew 4x2)

P265/70R17 OWL all-terrain tires (SuperCrew 4x4)

SEATING

40/20/40 split vinyl front seat 60/40 split flip-up rear seat (SuperCab and SuperCrew; one-touch flip-up on SuperCrew) Manual front seats

INTERIOR

2nd-row fixed windows (SuperCab)
AM/FM stereo with clock
Black urethane steering wheel
Black vinyl floor covering
Day/night rearview mirror
Fixed rear window with solar tint
Manual air conditioning
Manual door locks (Regular Cab and SuperCab)
Manual windows (Regular Cab and SuperCab)
Overhead console with storage bins and map lights (SuperCrew)
Passenger-side visor vanity mirror
Power door locks (SuperCrew)
Power windows with front one-touch-up/-down feature
(SuperCrew)
EXTERIOR
Argent-painted front bumper with black molded upper fascia
Argent-painted rear step bumper
Black door and tailgate handles

Black door and tailgate handles Black grille with black bar-style insert Black stone guards Manual sideview mirrors (Regular Cab and SuperCab) Perimeter alarm (SuperCrew) Power sideview mirrors (SuperCrew) Remote Keyless Entry System with 2 integrated keyhead transmitter remotes with panic button, and Illuminated Entry System (SuperCrew only)

Ford Extended Service Plan. For a purchase or lease, the Ford Extended Service Plan (ESP) gives you "Peace-of-Mind" protection designed to cover key vehicle components and protect you from the cost of unexpected repairs. Ask your dealer for a Ford ESP, the only service contract backed exclusively by Ford and honored at all Ford dealerships.

© 2010 Ford Motor Company 11F150WEBPDF



/ F-150



STX

Includes select XL features, plus:

MECHANICAL

3.7L Ti-VCT 4-valve V6 FFV engine
17-in. machined aluminum wheels
P255/65R17 OWL all-season tires (4x2)
P265/70R17 OWL all-terrain tires (4x4)

SEATING

40/20/40 split cloth front seat	
Manual driver lumbar	

INTERIOR

AM/FM stereo/single-CD player with clock
Accessory delay for power features
Auxiliary audio input jack
Cruise control
Customer information display with external temperature
MyKey® owner controls feature
Power door locks
Power windows with front one-touch-up/-down feature
EXTERIOR Body-color front bumper with body-color upper fascia
DOUV-COLOF HOHL DUILIDEL WITH DOUV-COLOF UDDEL JASCIA



XLT

Includes select STX features, plus:

MECHANICAL

3.7L Ti-VCT 4-valve V6 FFV engine (Regular Cab, 4x2 SuperCab and 4x2 SuperCrew 145-in. WB)
5.0L Ti-VCT 4-valve V8 FFV engine (4x4 SuperCab, 4x4 SuperCrew and 4x2 SuperCrew 157-in. WB)
17-in. machined aluminum wheels with painted accents
P235/75R17 BSW all-terrain tires (Regular Cab and SuperCab)
P255/65R17 OWL all-season tires (SuperCrew 4x2)
P265/70R17 OWL all-terrain tires (SuperCrew 4x4)

INTERIOR

Autolamp
Color-coordinated carpeted floor mats
Color-coordinated carpeted flooring
Color-coordinated urethane steering wheel
Compass
Driver and passenger-side visors with covered vanity mirrors
Fade-to-off interior lighting
Fixed rear window with privacy tint
Overhead console with storage bins and map lights
(SuperCab and SuperCrew)

EXTERIOR

Chrome front bumper with body-color upper fascia

Chrome grille surround with chrome bar-style insert

Chrome rear step bumper

Fog lamps



FX2/FX4

Includes select XLT features, plus:

MECHANICAL

5.0L Ti-VCT 4-valve V8 FFV engine
SelectShift Automatic™ transmission
4x2 (FX2)
4x4 (FX4)
Electronic-locking differential rear axle (FX4)
Skid plates (FX4; front differential, transfer case and fuel tank)
Trailer Tow Package
18-in. machined aluminum wheels
P265/60R18 OWL all-season tires (FX2)
P275/65R18 OWL all-terrain tires (FX4)

SEATING

6-way power driver's seat
Manual driver and passenger lumbar
Sport cloth front bucket seats with flow-through console
and floor shifter

INTERIOR

110-volt power inverter
Auto-dimming rearview mirror
Black leather-wrapped steering wheel
Black rubber off-road floor mats (FX4)
Color-coordinated carpeted floor mats (FX2)
Ford SYNC® voice-activated, in-vehicle connectivity system
Manually telescoping steering column
Message center with 4.2-in. LCD screen and trip computer
Rear-window defroster
SIRIUS Satellite Radio with introductory 6-month subscription
Steering wheel-mounted SYNC and audio controls

EXTERIOR

Black head	lamp and taillamp surrounds
Body-color	door and tailgate handles
Body-color	front bumper with body-color upper fascia
Body-color	grille surround with gray billet-style insert
Body-color	rear step bumper
Body-color	sideview mirror caps
Body-color	wheel-lip moldings (FX2)
SecuriCode	™ keyless entry keypad
Sterling Gra	ay wheel-lip moldings (FX4)

Insurance Services. Get Ford Motor Company quality in your auto insurance. Our program offers industry-leading benefits and competitive rates. Call 1.877-367-3847, or visit us at fordvip.com for a no-obligation quote. Insurance offered by American Road Services Company (in CA, American Road Insurance Agency), a licensed agency and subsidiary of Ford Motor Company.

Comparisons based on 2011 competitive models (class is Full-Size Pickups under 8,500 lbs. GVWR, non-hybrid), publicly available information and Ford certification data at time of release. Some features discussed may be optional. Vehicles throughout this PDF are shown with optional and aftermarket equipment. Features shown may be offered only in combination with other options or subject to additional ordering requirements or limitations. Dimensions and capacity ratings shown may vary due to optional features and/or production variability. Following publication of the catalog, certain changes in standard equipment, options and the like, or product delays may have occurred which would not be included in these pages. Your Ford Dealer is the best source for up-to-date information. Ford Division reserves the right to change product specifications at any time without incurring obligations.









LARIAT

Includes select XLT features, plus:

MECHANICAL

5.0L Ti-VCT V8 FFV engine
SelectShift Automatic™ transmission
Trailer Tow Package
18-in. bright aluminum wheels
P265/60R18 OWL all-season tires (4x2)
P275/65R18 OWL all-terrain tires (4x4)

SEATING

10-way power driver and front-passenger seats
60/40 split flip-up rear seat with folding armrest (SuperCrew
Heated driver and front-passenger seats
Leather-trimmed 40/20/40 split front seat
Memory driver's seat

INTERIOR

Auto-dimming rearview mirror	
Color-coordinated carpeted floor mats	
Color-coordinated leather-wrapped steering wheel	
Driver and passenger-side visors with covered, illum vanity mirrors	inated
Dual-zone electronic automatic temperature control	
Ford SYNC® voice-activated, in-vehicle connectivity	system
Memory power-adjustable pedals	
Message center with 4.2-in. LCD screen and trip con	nputer
Power-sliding rear window with privacy tint and defro	st
SIRIUS Satellite Radio with introductory 6-month sub	scription
Steering wheel-mounted SYNC and audio controls	
Woodgrain interior trim accents	

EXTERIOR

Body-color door and tailgate handles
Body-color sideview mirror caps
Body-color wheel-lip moldings
Chrome 2-bar grille surround with silver mesh insert
Power, heated sideview mirrors with memory, turn signal
indicators, and driver's side auto-dimming feature
SecuriCode™ keyless entry keypad



KING RANCH[®]

Includes select LARIAT features, plus:

MECHANICAL

Trailer brake controller 18-in. 7-spoke aluminum wheels with painted accents and KING RANCH® logo center caps

SEATING

Chaparral perforated leather-trimmed front bucket seats Flow-through center console with Chaparral leather-trimmed lid and floor shifter with Chaparral leather-wrapped knob Heated and cooled driver and front-passenger seats Heated rear outboard seats

INTERIOR

110-volt power inverter
Audio System from Sony 6-disc in-dash CD changer
Carpeted floor mats with KING RANCH® logo
Chaparral leather-wrapped steering wheel with memory and power-tilt/telescoping column
Rear view camera
Remote Start System
Reverse Sensing System
Unique woodgrain interior trim accents
Universal garage door opener

EXTERIOR

Chrome 2-bar grille surround with Pale Adobe mesh insert
Chrome sideview mirror caps
KING RANCH® tailgate and fender badges
Pale Adobe box top and tailgate moldings
Pale Adobe front bumper with body-color upper fascia
Pale Adobe platform running boards
Pale Adobe rear bumper
Pale Adobe stone guards
Pale Adobe wheel-lip moldings
Power-folding heated sideview mirrors with memory, turn signal indicators, security approach lamps, and driver's side auto-dimming feature
Two-tone paint with Pale Adobe lower accent color



PLATINUM

Includes select LARIAT features, plus:

MECHANICAL

Trailer brake controller
20-in. polished aluminum wheels
P275/55R20 OWL all-season tires (4x2)
P275/55R20 OWL all-terrain tires (4x4)

SEATING

Flow-through center console with leather-trimmed lid
and floor shifter with leather-wrapped knob
Heated and cooled driver and front-passenger seats
Heated rear outboard seats
Perforated leather-trimmed front bucket seats

INTERIOR

110-volt power inverter	
Aluminum appliqué on center panel and console	
Ambient lighting	
Audio System from Sony 6-disc in-dash CD changer	
Bright inserts on door-sill scuff plates	_
Leather-wrapped steering wheel with real wood insert,	_
memory and power-tilt/telescoping column	
Rear view camera	
Remote Start System	
Reverse Sensing System	
Unique instrument cluster	_
Unique woodgrain interior trim accents	_
Universal garage door opener	_

EXTERIOR

=,=
Body-color door handles with chrome strap
Body-color front bumper with body-color upper fascia
Body-color rear bumper
Bright bodyside accent moldings
Chrome exhaust tip
Chrome front tow hooks (4x4 only)
Chrome sideview mirror caps
High-gloss black B-pillar appliqué
PLATINUM fender badge
Power-deployable running boards
Power-folding heated sideview mirrors with memory, turn
signal indicators, security approach lamps, and driver's side
auto-dimming feature
Rain-sensing windshield wipers
Satin-finish grille surround with chrome mesh insert
Satin-finish tailgate appliqué





LARIAT LIMITED

Includes select LARIAT features, plus:

MECHANICAL

6.2L 2-valve V8 gas engine
Electronic shift-on-the-fly AWD (4x4 only)
Hydraulic power-assisted steering
Sport-tuned front and rear shock absorbers
Trailer brake controller
22-in. polished forged-aluminum wheels with painted accents
and unique center caps
P275/45R22 BSW all-season tires

SEATING

Two-tone perforated leather-trimmed front bucket seats
Flow-through center console with leather-trimmed lid
and laser-engraved serialization plate, and floor shifter
with leather-wrapped knob
Heated and cooled driver and front-passenger seats
Heated rear outboard seats
INTERIOR
110-volt power inverter
Ambient lighting
Bright inserts on scuff plates
Navigation System with Audio System from Sony
single-CD/DVD player

oB.	0.05	/	-	prog	~
Rear	view	car	ne	ra	

Remote	Start System

Reverse Sensing System	
Two-tone leather-wrapped steering wheel	with memory
and power-tilt/telescoping column	
Unique front and rear carpeted floor mate	3

Unique instrument cluster

Unique instrument panel and door trim inserts

Unique instrument parler and door timm	113
Universal garage door opener	

EXTERIOR

Blacked-out headlamps and taillamps
Body-color door handles with chrome strap
Body-color front bumper with body-color upper fascia
Body-color rear bumper
Chrome grille surround with body-color billet-style insert
Chrome single-tip tuned exhaust
Chrome steel cargo box tie-down hooks
"LIMITED" dimensional bodyside lettering
Power-deployable running boards
Power-folding heated sideview mirrors with memory, turn
signal indicators, security approach lamps, and driver's side
auto-dimming feature
Power moonroof
Unique body-color front bumper lower valance
Limited production vehicle. See dealer for availability and options.



HARLEY-DAVIDSON[™] F-150

Includes select LARIAT features, plus:

MECHANICAL

6.2L 2-valve V8 gas engine

Electronic shift-on-the-fly AWD (4x4 only) Hydraulic power-assisted steering

Sport-tuned front and rear shock absorbers

Trailer brake controller

22-in. polished forged-aluminum wheels with Harley's blank Bar & Shield logo on center caps

P275/45R22 BSW all-season tires

SEATING

Black and Silver Smoke two-tone perforated leather-trimmed front bucket seats; cloisonné seat back badges with Harley's blank Bar & Shield logo Flow-through center console with Black and Silver Smoke two-tone leather-trimmed lid: cloisonné badge with

HARLEY-DAVIDSON Bar & Shield logo; engine-turned insert; serialization plate; and floor shifter with leather-wrapped knob Heated and cooled driver and front-passenger seats

Heated rear outboard seats

INTERIOR

110-volt power inverter
Ambient lighting
Black leather-wrapped steering wheel with memory
and power-tilt/telescoping column
Bright engine-turned inserts on door-sill scuff plates
Memory power-adjustable performance pedals
Navigation System with Audio System from Sony
single-CD/DVD player
Rear view camera
Remote Start System
Reverse Sensing System
Satin-chrome finish on interior ornamentation
Unique instrument cluster
Universal garage door opener

EXTERIOR

Blacked-out headlamps and taillamps
Body-color front bumper, upper fascia and rear bumper
Chrome steel cargo box tie-down hooks
Chrome twin-tip tuned exhaust
Dynamic engine-turned bodyside and hood graphics, and "Harley-Davidson" dimensional box-side lettering
"Harley-Davidson F-150" fender and tailgate badges
Power-deployable running boards
Power-folding heated sideview mirrors with memory, turn signal indicators, security approach lamps, and driver's side auto-dimming feature
Power moonroof
Rubber bed mat with HARLEY-DAVIDSON Bar & Shield logo
Satin-chrome billet-style grille insert with body-color surround



SVT RAPTOR

Includes select XLT features, plus:

MECHANICAL

MECHANICAE
6.2L 2-valve V8 gas engine
4.10 front axle ratio
4.10 electronic-locking differential rear axle
Dual outlet muffler
Front and rear internal bypass off-road FOX Racing Shox™
Front and rear microcellular jounce bumpers
Heavy-duty front and engine skid plates
Hill Descent Control™
Hydraulic power-assisted steering
Long travel suspension with unique upper and lower control
arms and tie rods
Steering rack travel/boost curve
SuperCab or SuperCrew 4x4 with 5.5-ft. box
Trailer Tow Package
Unique rear leaf springs and front coil springs
17-in. painted aluminum wheels
LT315/70R17 BSW all-terrain tires

SEATING

6-way power driver's seat Flow-through center console with floor shifter, off-road mode and Hill Descent Control switches, and auxiliary switch pack Leather- and cloth-trimmed front bucket seats with unique seat back bolsters

INTERIOR

 Auto-dimming rearview mirror with compass

 Front and rear rubber floor mats with SVT logo

 Leather-wrapped steering wheel with thumb pads, center marker, SYNC and audio controls

 Message center with 4.2-in. LCD screen and trip computer

 Power-sliding rear window with privacy tint and defrost

 SIRIUS Satellite Radio with introductory 6-month subscription

 Ford SYNC® voice-activated, in-vehicle connectivity system

 Unique instrument panel and door trim appliqué

EXTERIOR

Air extractors in hood
Blacked-out headlamps and taillamps
Brick wall front grille
Flared front fenders with air extractors
Flared pickup box outers
Foundry finish cast-aluminum running boards
Foundry finish front and rear bumpers
Foundry finish front and rear wheel-lip moldings
Front and rear tow hooks
Integrated clearance marker lamps
SecuriCode [™] keyless entry keypad



XL & STX



17-in. Gray Styled-Steel Wheels Standard on XL



17-in. 7-Lug Gray Styled-Steel Wheels Included with Heavy-Duty Payload Package



17-in. Machined Aluminum Wheels Standard on STX



18-in. Machined Aluminum Wheels Included with STX Décor Package







SEATING, CAB AND BOX CONFIGURATIONS



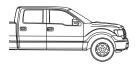
Standard on XL and STX



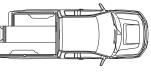
Regular Cab Available on XL and STX



SuperCab Available on XL and STX



SuperCrew Available on XL



5.5-ft./6.5-ft./8-ft. Box Size – Available on XL 6.5-ft. Box Size – Standard on STX





XL & STX OPTIONAL FEATURES

XL

MECHANICAL

5.0L Ti-VCT V8 FFV engine (Regular Cab, SuperCab and 4x2 SuperCrew 145-in. WB) 3.5L EcoBoost™ Ti-VCT engine (Regular Cab 145-in. WB and SuperCab; requires Max. Trailer Tow Package; includes 26-gallon fuel tank; available in early 2011; restrictions apply)

Limited-slip differential rear axle

Trailer brake controller (requires Trailer Tow Package or Max. Trailer Tow Package; requires fog lamps when ordered with XL Décor Group)

P255/65R17 OWL all-season tires (Regular Cab and SuperCab 4x2)

P265/70R17 OWL all-terrain tires (Regular Cab and SuperCab 4x4)

SEATING

40/20/40 split cloth front seat with manual driver lumbar

INTERIOR

Color-coordinated carpet with carpeted floor mats
Cruise control (requires in-dash computer)
Full-coverage rubber floor mats (requires carpet)

EXTERIOR

4-in. Black tubular running boards (Regular Cab and SuperCab only)
Black platform running boards (SuperCrew only)
Box side steps (requires 6.5-ft. or 8-ft. box)
Factory-installed spray-in bedliner
Fog lamps (requires XL Décor Group)
Skid plates (4x4 only)
Tailgate step

FORD WORK SOLUTIONS™

Cable Lock by Master Lock® (replaces cargo tie-down hooks)
Crew Chief™
In-dash Windows® CE computer with touch screen (restrictions apply)
Tool Link [™] (requires in-dash computer; restrictions apply)

XL PACKAGES

Heavy-Duty Payload Package (Regular Cab and SuperCab with 8-ft. box; restrictions apply) increases GVWR to 8,200 lbs. for improved payload and towing; 17-in. 7-lug steel wheels; LT245/75R17E BSW all-terrain tires; heavy-duty shock absorbers; upgraded springs and radiator; auxiliary transmission oil cooler; rear axle with 9.75-in. gear set and 3.73 limited-slip gear ratio

Power Equipment Group (standard on SuperCrew) includes power door locks with integrated keyhead transmitter remotes; power windows and mirrors; Illuminated Entry System; and perimeter alarm

Trailer Tow Package (required for towing over 5,000 lbs.) includes Class IV trailer hitch receiver, 7-pin wiring harness, upgraded radiator, auxiliary transmission oil cooler, and SelectShift Automatic[™] transmission

Max. Trailer Tow Package (Regular Cab and SuperCab; restrictions apply; required for towing over 5,000 lbs.) includes Class IV trailer hitch receiver, 7-pin wiring harness, upgraded radiator, auxiliary transmission oil cooler, trailer brake controller, upgraded rear bumper, SelectShift Automatic transmission, and manual telescoping/folding trailer tow mirrors with manual glass or manual telescoping/folding trailer tow mirrors with power/heated glass, integrated turn signal indicators and security approach lamps XL Décor Group includes chrome front and rear bumpers and front cloth 40/20/40 split seat with manual driver lumbar

XL Plus Package (n/a with in-dash computer) includes AM/FM stereo/single-CD player with clock, speed-compensated volume control and customer information display; auxiliary audio input jack; cruise control; MyKey® owner controls feature

STX

MECHANICAL

5.0L Ti-VCT V8 FFV engine

Limited-slip differential rear axle Trailer brake controller (requires Trailer Tow Package and STX Décor Package)

INTERIOR

Color-coordinated carpet with carpeted floor mats Full-coverage rubber floor mats (requires carpet) SIRIUS Satellite Radio with introductory 6-month subscription (requires 5.0L engine on 4x4)

EXTERIOR

Box side steps Factory-installed spray-in bedliner Tailgate step

FORD WORK SOLUTIONS

Cable Lock by Master Lock (replaces cargo tie-down hooks) Crew Chief

In-dash Windows CE computer with touch screen

(n/a with SIRIUS) Tool Link (requires in-dash computer; restrictions apply)

STX PACKAGES

Communications Package (n/a with in-dash computer) includes Ford SYNC[®] and steering wheel-mounted SYNC/audio controls

STX Décor Package includes 18-in. machined aluminum wheels, P265/60R18 OWL all-season tires (4x2), P275/65R18 OWL all-terrain tires (4x4), 5-in. chrome running boards (SuperCab), 4-in. polished stainless steel

running boards (Regular Cab), and fog lamps **Trailer Tow Package** (required for towing over 5,000 lbs.) includes Class IV trailer hitch receiver, 7-pin wiring harness, upgraded radiator, auxiliary transmission oil cooler, and SelectShift Automatic transmission

	INTERIO	R COLORS
EXTERIOR COLORS	XL	STX
Oxford White	•	
Vermillion Red	•	
Dark Blue Pearl Metallic ¹	•	
Blue Flame Metallic		
Ingot Silver Metallic	•	
Sterling Gray Metallic	•	
Tuxedo Black Metallic	•	
Race Red ¹		

INTERIOR:
Steel Gray

¹New for 2011.

Colors are representative only. See your dealer for actual paint/trim options.

EXTERIOR

Oxford White



Dark Blue Pearl Metallic

Blue Flame Metallic







Sterling Gray Metallic



Tuxedo Black Metallic

Race Red

INTERIOR



Steel Gray Vinyl Standard on XL



Steel Gray Cloth Standard on STX; optional on XL





XLT



17-in. Machined Aluminum Wheels with Painted Accents Standard



17-in. 7-Lug Aluminum Wheels Included with Heavy-Duty Payload Package



18-in. Machined Aluminum Wheels Included with XLT Custom Package



18-in. Chrome-Clad Aluminum Wheels Included with XLT Chrome Package

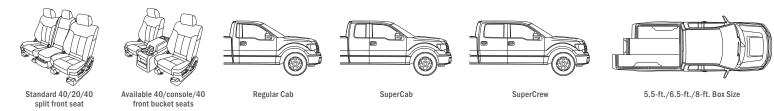


20-in. Chrome-Clad Aluminum Wheels Optional with XLT Chrome Package





SEATING, CAB AND BOX CONFIGURATIONS







XLT OPTIONAL FEATURES

MECHANICAL

5.0L Ti-VCT V8 FFV engine (Regular Cab, 4x2 SuperCab and 4x2 SuperCrew 145-in. WB) 3.5L EcoBoost[™] Ti-VCT engine (n/a on 126-in. WB; includes 26-gallon fuel tank; available in early 2011) Limited-slip differential rear axle

Trailer brake controller (requires Trailer Tow Package or Max. Trailer Tow Package)

18-in. chrome-clad aluminum wheels (SuperCab and SuperCrew only; requires XLT Chrome Package) 20-in. chrome-clad aluminum wheels (SuperCab and SuperCrew only; requires XLT Chrome Package)

P255/65R17 OWL all-season tires (Regular Cab and SuperCab 4x2)

P265/70R17 OWL all-terrain tires (Regular Cab and SuperCab 4x4)

P265/60R18 OWL all-season tires (4x2 SuperCab and SuperCrew)

P275/65R18 OWL all-terrain tires (4x4 SuperCab and SuperCrew)

P275/55R20 OWL all-terrain tires (SuperCab and SuperCrew 4x4; requires XLT Chrome Package) P275/55R20 OWL all-season tires (SuperCab and SuperCrew 4x2; n/a with 3.7L engine; requires XLT Chrome Package)

LT245/75R17E BSW all-terrain tires (4x4; requires Off-Road Pkg.; n/a w/126-in. WB)

LT275/65R18C OWL all-terrain tires (4x4; requires Off-Road and XLT Chrome Packages)

SEATING

Cloth 40/console/40 front seats w/manual driver's lumbar (SuperCab and SuperCrew only)

INTERIOR

Black vinyl floor covering

Full-coverage rubber floor mats

SIRIUS Satellite Radio¹ (requires 5.0L or 3.5L engine with 4x4)

EVTEDIAD

EATERIOR
4-in. polished stainless steel running boards (Regular Cab only)
5-in. chrome running boards (SuperCab and SuperCrew only)
Black platform running boards (SuperCab and SuperCrew only)
Box side steps (requires 6.5-ft. or 8-ft. box)
Factory-installed spray-in bedliner
Rear view camera (requires XLT Plus Package)
SecuriCode™ keyless entry keypad
Tailgate step
Two-tone paint (n/a with XLT Custom Package or Adobe interior)
FORD WORK SOLUTIONS™

Cable Lock by Master Lock® (replaces cargo tie-down hooks)

Crew Chief™

In-dash Windows® CE computer with touch screen (restrictions apply)

Tool Link[™] (requires in-dash computer; restrictions apply)

PACKAGES

Heavy-Duty Payload Package (Regular Cab and SuperCab with 8-ft. box; restrictions apply) increases GVWR to 8,200 lbs. for improved payload and towing; 17-in. 7-lug aluminum wheels; LT245/75R17E BSW all-terrain tires; heavy-duty shock absorbers; upgraded springs and radiator; auxiliary transmission oil cooler; rear axle with 9.75-in. gear set and 3.73 limited-slip gear ratio Off-Road Package (4x4 only; n/a with 3.7L V6 FFV engine) includes 3.73 electronic-locking rear axle; fuel tank, transfer case and front differential skid plates; off-road tuned front shock absorbers; and 4x4 Off-Road box decal

Trailer Tow Package (required for towing over 5,000 lbs.) includes Class IV trailer hitch receiver; 7-pin wiring harness; upgraded radiator; auxiliary transmission oil cooler; and SelectShift Automatic[™] transmission

Max. Trailer Tow Package (restrictions apply; required for towing over 5,000 lbs.) includes Class IV trailer hitch receiver; 7-pin wiring harness; upgraded radiator; auxiliary transmission oil cooler; trailer brake controller; upgraded rear bumper; SelectShift Automatic transmission; and manual telescoping/folding trailer tow mirrors with power, heated glass, integrated turn signal indicators and security approach lamps

XLT Chrome Package (SuperCab and SuperCrew only; n/a with Heavy-Duty Payload Package or XLT Custom Package) includes chrome billet-style grille, chrome front tow hooks (4x4), 18-in. chromeclad aluminum wheels, P265/60R18 OWL all-season tires (4x2), P275/65R18 OWL all-terrain tires (4x4), chrome door handles with black bezels, 5-in. chrome running boards, and chrome exhaust tip XLT Convenience Package (n/a with in-dash computer) includes power, heated sideview mirrors with turn signal indicators and driver's side auto-dimming feature; auto-dimming rearview mirror; 6-way power driver's seat (SuperCab and SuperCrew only); power-adjustable pedals; Ford SYNC®; upgraded gauge cluster with 4.2-in. LCD screen; and leather-wrapped steering wheel with 5-way steering wheel-mounted controls

XLT In-Dash Computer Convenience Package (n/a with XLT Convenience Package) includes power, heated sideview mirrors with integrated turn signal indicators and driver's side auto-dimming feature; auto-dimming rearview mirror; 6-way power driver's seat; power-adjustable pedals; and in-dash Windows CE computer with touch screen

XLT Custom Package (requires 4x2 and 3.7L V6 engine; n/a with XLT Chrome Package or front cloth 40/console/40 seats) includes chrome billet-style grille with body-color surround, 18-in. machined aluminum wheels, P265/60R18 OWL all-season tires, body-color front and rear bumpers, 4-in. body-color running boards, chrome exhaust tip, unique black cloth seats, unique door trim and instrument finish panels

XLT Plus Package (requires Trailer Tow Package; requires XLT Convenience Package or XLT In-Dash Computer Convenience Package) includes Reverse Sensing System, manual sliding rear window with privacy tint (Regular Cab), power sliding rear window with defrost and privacy tint

INTERIOR

·***** Internet Manager

Adobe Cloth

Standard (not available with two-tone exterior)



Steel Gray Cloth

Standard



Included with XLT Custom Package

EXTERIOR COLORS	INTE	RIOF	co s	LORS
Oxford White			\bullet	
Dark Blue Pearl Metallic				
Blue Flame Metallic				
Ingot Silver Metallic				
Sterling Gray Metallic				
Tuxedo Black Metallic				
Red Candy Metallic				
Tinted Clearcoat ²				
Golden Bronze Metallic ³				
Race Red ³				
Pale Adobe Metallic ³				

INTERIORS:
Adobe Cloth
Steel Gray Cloth Black Sport Cloth with Steel environment A Optional Ingot Silver Two-Tone Accent exterior with Steel Gray Cloth interior

¹With introductory 6-month subscription, ²Added cost option. ³New for 2011.

Colors are representative only. See your dealer for actual paint/trim options.

EXTERIOR



Ingot Silver Two-Tone optional

Dark Blue Pearl Metallic Ingot Silver Two-Tone optional

Blue Flame Metallic

Ingot Silver Two-Tone optional

Ingot Silver Metallic



Sterling Gray Metallic Ingot Silver Two-Tone optional



Tuxedo Black Metallic Ingot Silver Two-Tone optional

Red Candy Metallic Tinted Clearcoat Ingot Silver Two-Tone optional

Golden Bronze Metallic



Pale Adobe Metallic





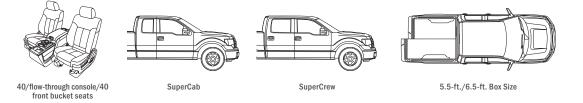
NEW F-150

FX2 & FX4



Et SuperCa 4 4 1 m Berce met A 4 m Berce Met A met A met Berte Met

SEATING, CAB AND BOX CONFIGURATIONS







FX2 & FX4 OPTIONAL FEATURES

MECHANICAL

3.5L EcoBoost™ Ti-VCT engine (includes 26-gallon fuel tank; available in early 2011)
Limited-slip differential rear axle (FX2 only)
Trailer brake controller
20-in. premium painted aluminum wheels
LT275/65R18C OWL all-terrain tires (FX4 only)
P275/55R20 OWL all-season tires (FX2 only)
P275/55R20 OWL all-terrain tires (FX4 only)

INTERIOR

Audio System from Sony 6-disc in-dash CD changer (requires FX Luxury Package) Navigation System with Audio System from Sony single-CD/DVD player (requires FX Luxury Package)

EXTERIOR

6-in. painted angular running boards (standard on FX2)
Box side steps (requires 6.5-ft. box)
Factory-installed spray-in bedliner
Power moonroof
Rear view camera (requires FX Plus Package)
Stowable bed extender
Tailgate step

FORD WORK SOLUTIONS™

Cable Lock by Master Lock® (replaces cargo tie-down hooks)

PACKAGES

FX Plus Package (n/a with FX Luxury Package, Audio System from Sony or Navigation System) includes 6-disc in-dash CD changer; power, heated sideview mirrors with turn signal indicators, and driver's side auto-dimming feature; power-adjustable pedals; Reverse Sensing System; and power sliding rear window with defrost and privacy tint

FX Luxury Package (n/a with FX Plus Package) includes front FX Sport leather-trimmed 40/console/40 bucket seats; heated driver and front-passenger seats; 10-way poweradjustable driver and front-passenger seats; memory driver's seat; dual-zone electronic automatic temperature control; black leather-wrapped steering wheel with audio controls; memory, power-adjustable pedals; power-folding heated sideview mirrors with turn signal indicators, driver's side memory, auto-dimming features, and body-color mirror caps; Reverse Sensing System; 6-disc in-dash CD changer; rear view camera; power sliding rear window with defrost and privacy tint; and Remote Start System

Max. Trailer Tow Package (restrictions apply) includes Class IV trailer hitch receiver; 7-pin wiring harness; upgraded radiator; auxiliary transmission oil cooler; trailer brake controller; upgraded rear bumper; SelectShift Automatic™ transmission; and manual telescoping/folding trailer tow mirrors with power, heated glass, integrated turn signal indicators and security approach lamps



INTERIOR



Standard

Black Leather

Oxford White Blue Flame Metallic

(requires FX Luxury Package)

EXTERIOR COLORS

Ingot Silver Metallic

Sterling Gray Metallic

Tuxedo Black Metallic

INTERIORS:
Black Cloth
Black Leather

See your dealer for actual paint/trim options.

¹Added cost option. ²New for 2011.

Colors are representative only.

Red Candy Metallic Tinted Clearcoat¹

Race Red²

Blue Flame Metallic

INTERIOR COLORS

EXTERIOR

Oxford White

Ingot Silver Metallic





Tuxedo Black Metallic



Red Candy Metallic Tinted Clearcoat

Race Red



18-in. Machined Aluminum Wheels Standard



20-in. Premium Painted Aluminum Wheels Optional





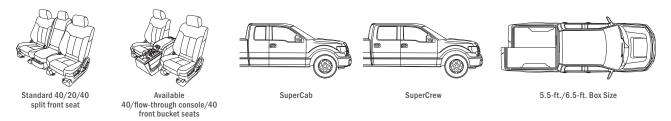


LARIAT





SEATING, CAB AND BOX CONFIGURATIONS







LARIAT OPTIONAL FEATURES

MECHANICAL

3.5L EcoBoost™ Ti-VCT engine (includes 26-gallon fuel tank; available in early 2011)
6.2L V8 2-valve gas engine (SuperCrew only; requires Max. Trailer Tow Package and 145-in. WB)
Limited-slip differential rear axle
Trailer brake controller
20-in. chrome-clad aluminum wheels (requires LARIAT Chrome Package)
20-in. 6-spoke machined aluminum wheels
P275/55R20 OWL all-terrain tires (4x4)
P275/55R20 OWL all-season tires (4x2)
17275/65R18C OWL all-terrain tires (ArA: requires Off-Road Package)

LT275/65R18C OWL all-terrain tires (4x4; requires Off-Road Pac

SEATING

Perforated leather-trimmed front bucket seats with heated and cooled power 10-way driver and front-passenger seats, memory driver's seat, and flow-through center console with floor shifter, rear air vent and 110-volt inverter

INTERIOR

Audio System from Sony 6-disc in-dash CD changer
Full-coverage rubber floor mats
Navigation System with Audio System from Sony single-CD/DVD player
EXTERIOR
6-in. chrome angular running boards (included with LARIAT Chrome Package)
Box side steps (requires 6.5-ft. box)
Power moonroof
Stowable bed extender
Tailgate step
Two-tone paint (includes accent-color bumpers and wheel-lip moldings)

FORD WORK SOLUTIONS™

Cable Lock by Master Lock® (replaces cargo tie-down hooks)

PACKAGES

LARIAT Chrome Package includes 18-in. chrome-clad aluminum wheels; chrome mesh grille insert; 6-in. chrome angular running boards; chrome exhaust tip; chrome front tow hooks; power, heated sideview mirrors with chrome mirror caps; and body-color door handles with chrome straps LARIAT Plus Package includes 6-disc in-dash CD player, universal garage door opener, Reverse Sensing System, rear view camera, power-folding sideview mirrors, and Remote Start System Max. Trailer Tow Package (restrictions apply) includes Class IV trailer hitch receiver; 7-pin wiring harness; upgraded radiator; auxiliary transmission oil cooler; trailer brake controller; upgraded rear bumper; SelectShift Automatic[™] transmission; and chrome-capped manual telescoping/

folding trailer tow mirrors with power, heated glass, integrated turn signal indicators and security approach lamps Off-Road Package (4x4 only; n/a with 6.2L V8 gas engine) includes 3.73 electronic-locking

rear axle; fuel tank, transfer case and front differential skid plates; off-road tuned front shock absorbers; and 4x4 Off-Road box decal



Standard power sliding rear window with defrost



18-in. Bright Aluminum Wheels Standard



INTERIOR

Adobe Leather

Black Leather

Oxford White

EXTERIOR COLORS

Dark Blue Pearl Metallic Ingot Silver Metallic¹

Sterling Gray Metallic¹

Tuxedo Black Metallic

Red Candy Metallic

Pale Adobe Metallic¹

INTERIORS: Adobe Leather Black Leather Optional Pale Adobe Two-Tone Accent exterior

¹New for 2011. ²Added cost option.

Colors are representative only. See your dealer for actual paint/trim options.

Tinted Clearcoat² Golden Bronze Metallic¹

White Platinum Metallic Tri-coat² **INTERIOR COLORS**

18-in. Chrome-Clad Aluminum Wheels Included with LARIAT Chrome Package



20-in. 6-Spoke Machined Aluminum Wheels Optional









Sterling Gray Metallic



Pale Adobe Two-Tone optional

Red Candy Metallic Tinted Clearcoat Pale Adobe Two-Tone optional



Pale Adobe Two-Tone optional



Pale Adobe Metallic

White Platinum Metallic Tri-coat Pale Adobe Two-Tone optional



20-in. Chrome-Clad Aluminum Wheels Optional with LARIAT Chrome Package





KING RANCH®









KING RANCH® OPTIONAL FEATURES

MECHANICAL

3.5L EcoBoost™ Ti-VCT engine (includes 26-gallon fuel tank; available in early 2011)
Limited-slip differential rear axle
20-in. premium painted aluminum wheels
P275/55R20 OWL all-season tires (4x2)
P275/55R20 OWL all-terrain tires (4x4)
LT275/65R18 OWL all-terrain tires (4x4; requires Off-Road Pkg.)

INTERIOR

Full-coverage rubber floor mats

Navigation System with Audio System from Sony single-CD/DVD player
--

EXTERIOR

6-in. chrome angular running boards
Box side steps (requires 6.5-ft. box)
Power moonroof
Stowable bed extender
Tailgate step

FORD WORK SOLUTIONS™

Cable Lock by Master Lock® (replaces cargo tie-down hooks)

PACKAGES

Max. Trailer Tow Package (restrictions apply) includes Class IV trailer hitch receiver; 7-pin wiring harness; upgraded radiator; auxiliary transmission oil cooler; trailer brake controller; upgraded rear bumper; SelectShift Automatic[™] transmission; and chrome-capped manual telescoping/folding trailer tow mirrors with power, heated glass, integrated turn signal indicators and security approach lamps Off-Road Package (4x4 only) includes 3.73 electronic-locking rear axle; fuel tank, transfer case and front differential skid plates; off-road tuned front shock absorbers; and 4x4 Off-Road box decal





18-in, 7-Spoke Aluminum Wheels with Painted Accents Standard

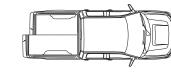


20-in. Premium Painted Aluminum Wheels Optional

SEATING, CAB AND BOX CONFIGURATIONS







40/flow-through console/40 front bucket seats

SuperCrew

5.5-ft./6.5-ft. Box Size

/ F-150 NF

INTERIOR



Chaparral Leather

EXTERIOR COLORS	INTERIOR COLOR
Oxford White	
Dark Blue Pearl Metallic	
Tuxedo Black Metallic	
Golden Bronze Metallic ¹	
White Platinum Metallic Tri-coat ²	

INTERIOR:

Chaparral Leather with Adobe environment A Pale Adobe Two-Tone Accent exterior

¹New for 2011. ²Added cost option. Colors are representative only. See your dealer for actual paint/trim options.



Oxford White Pale Adobe Two-Tone



Tuxedo Black Metallic Pale Adobe Two-Tone



Pale Adobe Two-Tone

White Platinum Metallic Tri-coat Pale Adobe Two-Tone





PLATINUM









PLATINUM OPTIONAL FEATURES

MECHANICAL

 3.5L EcoBoost™ Ti-VCT engine (includes 26-gallon fuel tank; available in early 2011)

 6.2L V8 2-valve gas engine (requires 145-in. WB and Max. Trailer Tow Package)

 Limited-slip differential rear axle

INTERIOR

Full-coverage rubber floor mats

Navigation System with	Audio System from Sony	y single-CD/DVD player

EXTERIOR

Box side steps (requires 6.5-ft. box)	
Power moonroof	
Skid plates (4x4; front differential, transfer case and fuel tank)	
Stowable bed extender	
Tailgate step	

PACKAGES

Max. Trailer Tow Package (restrictions apply) includes Class IV trailer hitch receiver; 7-pin wiring harness; upgraded radiator; auxiliary transmission oil cooler; trailer brake controller; upgraded rear bumper; SelectShift Automatic™ transmission; and chrome-capped manual telescoping/folding trailer tow mirrors with power, heated glass, integrated turn signal indicators and security approach lamps



INTERIOR



Steel Gray Leather

Sienna Brown Leather

EXTERIOR COLORS	INTE COL	
Ingot Silver Metallic		
Sterling Gray Metallic		
Tuxedo Black Metallic		
Red Candy Metallic Tinted Clearcoat ¹		
Golden Bronze Metallic ²		
White Platinum Metallic Tri-coat ¹		

INTERIOR:

Steel Gray Leather with Steel environment
 Sienna Brown Leather with Black environment

¹Added cost option. ²New for 2011.

Colors are representative only. See your dealer for actual paint/trim options.





Ingot Silver Metallic



Sterling Gray Metallic



Tuxedo Black Metallic

Red Candy Metallic Tinted Clearcoat



Golden Bronze Metallic

White Platinum Metallic Tri-coat

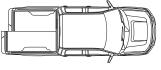


20-in. Polished Aluminum Wheels Standard

SEATING, CAB AND BOX CONFIGURATIONS







40/flow-through console/40 front bucket seats

SuperCrew

5.5-ft./6.5-ft. Box Size





FORD HARLEY-DAVIDSON[™] F-150



NEW F-150







FORD HARLEY-DAVIDSON™ F-150 OPTIONAL FEATURES

INTERIOR

Full-coverage rubber floor mats

EXTERIOR

Stowable bed extender Tailgate step



Unique hood graphics

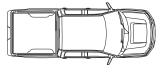


22-in. Polished Forged-Aluminum Wheels Standard

SEATING, CAB AND BOX CONFIGURATIONS







40/flow-through console/40 front bucket seats

SuperCrew

5.5-ft. Box Size

NEW F-150

INTERIOR



Black/Silver Smoke Two-Tone Leather

EXTERIOR COLORS	INTERIOR COLOR
Ingot Silver Metallic	
Tuxedo Black Metallic	

INTERIOR: Black/Silver Smoke Two-Tone Leather

Colors are representative only. See your dealer for actual paint/trim options.



Ingot Silver Metallic



Tuxedo Black Metallic



SVT RAPTOR











SVT RAPTOR OPTIONAL FEATURES

INTERIOR

Navigation System with Audio System from Sony single-CD/DVD player (requires RAPTOR Luxury Package) Power moonroof

EXTERIOR

Stowable bed extender Tailgate step

PACKAGES

Exterior Graphics Package includes bodyside decals **Hood Graphics Package**

Interior Color Accent Package includes unique front leather-trimmed 40/console/ 40 bucket seats with orange inserts, rear vinyl 60/40 split bench with orange accents, and orange accents on the IP center stack appliqué and door trim appliqué RAPTOR Luxury Package includes 40/console/40 front seats with 10-way power, heat, and driver's side memory feature; dual-zone electronic automatic temperature control; Audio System from Sony with 6-disc in-dash CD changer; power-folding heated sideview mirrors with memory, turn signal indicators, security approach lamps, driver's side auto-dimming feature and body-color mirror caps; power-adjustable pedals with memory feature; and Remote Start System

RAPTOR Plus Package includes rear view camera and trailer brake controller



INTERIOR



Black Leather/Cloth

Black Leather/Cloth with Orange Accents

EXTERIOR COLORS	INTERIOR COLORS
Oxford White	
Blue Flame Metallic	
Ingot Silver Metallic ¹	
Tuxedo Black Metallic	
Molten Orange Metallic Tri-coat ²	

INTERIOR:

Black Leather/Cloth Black Leather/Cloth with Orange accents

¹New for 2011. ²Added cost option. Colors are representative only. See your dealer for actual paint/trim options.





Blue Flame Metallic









17-in. Painted Aluminum Wheels with Machined Finish Standard

SEATING, CAB AND BOX CONFIGURATIONS



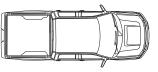
front bucket seats



SuperCab



SuperCrew




5.5-ft. Box Size





FACTORY OPTIONS ENHANCE FUNCTIONALITY.



FORD WORK SOLUTIONS[™] help increase your productivity with smart options like CABLE LOCK (A) by Master Lock[®] This 10-ft. vinyl-coated, retractable, braidedsteel cable spools out of a rugged case mounted right in your cargo box, making it easy to secure your gear. An available INTERNET-CAPABLE IN-DASH COMPUTER (B) features Garmin[®] navigation, hands-free calling, and a convenient touch screen with wireless keyboard¹ The available Tool Link[™] system uses RFID (radio frequency ID) technology from DEWALT[®] to help track your tools before and after each job² The available Crew Chief[™] fleet management system¹ from Microlise[®] helps track your vehicles and keep them in shape with maintenance reports.³

STOWABLE BED EXTENDER (C) folds out, clamps together and secures with a bolt-action latch. Made of rugged fiberglass-reinforced polypropylene, this optional 21-in.-tall barrier lets you haul with the tailgate down or secure smaller loads with the tailgate up.⁴

REMOTE START SYSTEM (D) is new for 2011. In addition to starting your truck, this factory-installed feature can automatically adjust the cabin temperature based on the temperature outside. It will even activate the heated and cooled front seats (if equipped). You'll find it standard on KING RANCH,[®] PLATINUM, LARIAT LIMITED and Ford Harley-Davidson[™] F-150.

POWER-ADJUSTABLE PEDALS (E) enable drivers to customize the placement of their brake and accelerator pedals for optimal comfort and precise control. Available on XLT, FX2 and FX4; standard and includes memory feature on LARIAT, KING RANCH,[®] PLATINUM, LARIAT LIMITED and Ford Harley-Davidson F-150.

TRAILER TOW MIRRORS (F) manually telescope and fold forward or backward so you can get through tight spaces. Whether you're towing or not, the large viewing area and convex lens on these available mirrors help improve visibility and reduce blind spots.

¹Some features are unavailable while driving. Not available with SYNC or SIRIUS Satellite Radio. See your dealer for details. ²Tool Link system cannot read tagged items stored in metal tool boxes. ³Service fee required. ⁴Shown with aftermarket bedliner.





FORD CUSTOM ACCESSORIES



Dual Head Restraint DVD by INVISION™



Also available:

APPEARANCE

Ford Custom Graphics by Original Wraps[™], Inc.¹ Chrome Grille Inserts Chrome Exhaust Tip

BED PRODUCTS

Bed Extender Bed Mats Sport Liner Sport Liner Carpeted Protector by BedRug^{™1} Spray-In Bedliner by Artlux®1 Hard-Folding Tonneau Cover by REV®1 Soft-Folding Tonneau Cover by TruXedo®1 Soft Roll-Up Tonneau Cover by Advantage¹ Retractable Stake Pocket Tie-Downs by Bull Accessories1





Commercial Grad Tool/Cargo Box by Delta



Hard Color-Matched Tonneau Cover by Penda®1

ELECTRONICS

Backup Alarm by ECCO®1 Forward or Reverse Bumper-Mounted Parking Assist System by EchoMaster®1 HitchScan[™] Rear Park Assist Sensor and Hitch Step by EchoMaster¹ Portable Navigation Systems by Garmin®1 GPS Tracking and Recovery by SmartAlert^{™1} Remote Start Systems Keyless Entry Keypad Vehicle Security System

WHEELS Wheel Locks

INTERIOR

Auto-Dimming Rearview Mirror Soft Cargo Organizers and Soft Cargo Cooler Bag Leather-Trimmed Interior Seating by Katzkin®1

CARGO MANAGEMENT SYSTEM

Cleat Tie-Downs Load Bars Bed Divider Kits Cargo Storage Sidebox Front Header Bar Bed Side Rails Tailgate Liner

EXTERIOR

Power and Manual Sliding Rear Windows Racks and Carriers by THULE®1 Sportz® Truck Tents by Napier¹ Deflectors - Hood and Side Window Moonroof Deflector Retractable Rear Step by Bestop^{1,2} Retractable Side Bed Steps Splash Guards **Trailer Tow Mirrors Trailer Towing Accessories**

¹Ford Licensed Accessories. ²Driver's side only.



To learn more about Ford Custom Accessories and to shop online, visit fordaccessories.com.

Time.

Genuine Ford Accessories will be warranted for whichever provides you the greatest benefit: 12 months or 12,000 miles (whichever occurs first), or the remainder of your Bumper-to-Bumper 3-year/36,000-mile New Vehicle Limited Warranty. Contact your local Ford Dealer for details and a copy of the limited warranty. Ford Licensed Accessories (FLA) are warranted by the accessory manufacturer's warranty. Ford Licensed Accessories are fully designed and developed by the accessory manufacturer and have not been designed or tested to Ford Motor Company engineering requirements. Contact your Ford Dealer for details regarding the manufacturer's limited warranty and/or a copy of the FLA product limited warranty offered by the accessory manufacturer.

INVISION is a trademark of Audiovox Corporation. Garmin is a registered trademark of Garmin Ltd. SmartAlert is a trademark of Inilex, Inc. Katzkin is a registered trademark of Katzkin Leather, Inc. THULE is a registered trademark of Thule Sweden AB.



For complete details and availability, ask your Ford Dealer or visit FordRacingParts.com/Raptor.



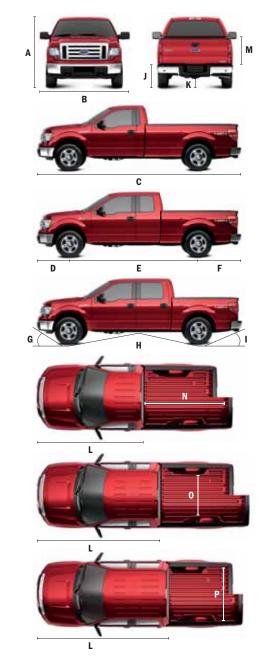




TECHNICAL SPECIFICATIONS

DIMENSIONS

EXTERIOR	REGULAR CAB 4x2/4x4	SUPERCAB 4x2/4x4	SUPERCREW 4x2/4x4	SVT RAPTOR 4x4 SUPERCAB/SUPERCREW
A. Height – 5.5' box			, 74.8"/75.9"	78.5"/78.4"
A . Height $-6.5'$ box	74.8"/76.0"	75.2"/76.1"	74.6"/75.6"	_
A. Height – 8' box	75.0"/76.0"	75.8"/76.7"		-
B. Width – Excluding mirrors	79.2"	79.2"	79.2"	86.3"
B. Width – Mirrors folded	84.3"	84.3"	84.3"	86.3"
B. Width – Including standard mirrors	97.0"	97.0"	97.0"	97.0"
B. Width – Including trailer tow mirrors	105.2"	105.2"	105.2"	105.2"
C. Length – 5.5' box	-	-	231.9"	220.6"/232.1"
C . Length $-6.5'$ box	213.2"	231.8"	243.9"	-
C . Length $-8'$ box	231.8"	250.4"	-	-
D . Overhang – Front	38.3"	38.3"	38.3"	38.0"
E . Wheelbase $-5.5'$ box	-	-	144.5"	133.3"/145.2"
E. Wheelbase – 6.5' box	125.9"	144.5"	156.5"	-
E. Wheelbase – 8' box	144.5"	163.1"	-	
F. Overhang – Rear	49.0"	49.0"	49.0"	49.3"/48.9"
 G. Angle of approach – 5.5' box G. Angle of approach – 6.5' box 	- 22.4°/23.8°		22.3°/23.8°	30.3°/30.2°
G. Angle of approach $-$ 8' box	22.7°/23.5°	24.5°/25.5°	22.4°/23.9°	
H. Ramp breakover angle – 5.5' box	22.1 / 23.3	24.5 / 25.5		
H . Ramp breakover angle – 5.5 box			15.1°/13.9°	21.1 / 19.5
H . Ramp breakover angle – 8' box	17.0°/15.7°	17.3°/15.4°		_
I. Angle of departure – 5.5' box	_	_	22.9°/24.0°	22.8°/22.7°
I. Angle of departure – 6.5' box	23.9°/25.3°	23.8°/25.1°	22.8°/23.8°	_
I. Angle of departure – 8' box	24.6°/26.1°	24.8°/26.0°		_
J. Load floor height – 5.5' box	_	_	33.0"/33.9"	36.4"/36.2"
J. Load floor height – 6.5' box	34.1"/35.3"	33.8"/34.9"	32.8"/33.6"	
J. Load floor height – 8' box	34.7"/36.0"	34.6"/35.7"	-	-
K. Ground clearance – 5.5' box	-	-	7.9"/8.3"	9.5"/9.3"
K . Ground clearance – 6.5' box	8.2"/8.5"	8.6"/8.4"	8.0"/8.1"	-
K. Ground clearance – 8' box	8.5"/8.4"	9.3"/9.1"	-	
L. Cab length	126.3"	144.9"	156.7"	145.2"/157.0"
INTERIOR				
1st Row				
Head room	41.0"	41.0"	41.0"	41.0"
Shoulder room	66.6"	65.9"	65.9"	65.9"
Hip room	60.5"	60.5"	60.5"	60.5" 41.4"
Leg room	41.4"	41.4"	41.4"	41.4
2nd Row		20.7"	4.2"	20.7"//0.2"
Head room Shoulder room	-	39.7" 65.7"	4.3" 65.5"	39.7"/40.3" 65.7"/65.5"
Hip room		65.4"	64.6"	65.4"/64.6"
Leg room	-	33.4"	43.5"	33.4"/43.5"
CARGO BOX	5.5' Box	6.5' Box	8' Box	
Volume (cu. ft.)	55.4	65.5	81.3	
M. Inside height	22.4"	22.4"	22.4"	
N . Length at floor	67.0"	78.8"	97.4"	
0				
0. Width at wheelhouse	50.0"	50.0"	50.0"	
P. Maximum width at floor	65.2"	65.2"	65.2"	



MECHANICAL

FRONT SUSPENSION Type Axle (rating @ ground)	Coil-over-shock 3,150 lbs4,050 lbs.
REAR SUSPENSION	
Туре	Solid axle
Axle (rating @ ground)	3,500 lbs4,800 lbs.
STEERING	
Assist	Electric power-assisted steering (n/a with 6.2L V8 engine) Hydraulic power-assisted steering (6.2L V8 engine only)
BRAKES	
Туре	4-wheel vented-disc ABS
Front (rotor diameter)	13.8"
Rear (rotor diameter)	13.7"





TECHNICAL SPECIFICATIONS

POWERTRAINS

	3.7L TI-VCT 4-VALVE V6 FFV	5.0L TI-VCT 4-VALVE V8 FFV	6.2L VCT 2-VALVE V8	3.5LTi-VCT 4-VALVE ECOBOOST™1
Configuration	DOHC	DOHC	SOHC	DOHC
Fuel injection	Sequential Electronic	Sequential Electronic	Sequential Electronic	Direct Injection
Engine control system	Electronic	Electronic	Electronic	Electronic
Induction system	Naturally aspirated	Naturally aspirated	Naturally aspirated	Twin-turbocharged, intercooled
Battery	12-volt; 750-CCA/ 78-amp-hr	12-volt; 750-CCA/ 78-amp-hr	12-volt; 750-CCA/ 78-amp-hr	12-volt; 750-CCA/ 78-amp-hr
Cooling system	Pressurized series flow	Pressurized series flow	Pressurized series flow	Pressurized series flow
Cylinders	6	8	8	6
Cylinder head	Aluminum	Aluminum	Aluminum	Aluminum
Block material	Aluminum	Aluminum	Cast iron	Aluminum
Bore/Stroke	3.76"/3.45"	3.63"/3.65"	4.02"/3.74"	3.64"/3.45"
Compression ratio	10.5:1	10.5:1	9.8:1	10.0:1
Horsepower/rpm	302 @ 6,500	360@5,500	411 @ 5,500	365@5,000
Torque lbft./rpm	278@4,000	380@4,250	434@4,500	420@2,500
Recommended fuel	Regular unleaded or E85	Regular unleaded or E85	Regular unleaded	Regular unleaded
Transmission	6-speed auto. with tow/haul	6-speed auto. with tow/haul	6-speed auto. with tow/haul	6-speed auto. with tow/haul
2011 EPA-Estimated Fuel Economy (Gas)				
4x2 city	17 mpg	15 mpg	13 mpg	Pending
4x2 hwy	23 mpg	21 mpg	18 mpg	Pending
4x2 combined	19 mpg	17 mpg	14 mpg	Pending

MAXIMUM PAYLOAD WEIGHT RATINGS (LBS.)

		REGULA	R CAB	SUPERC	AB		SUPERCREW		
	MAX. GVWR (LBS.)	126.0" WB	145.0" WB	133.0" WB	145.0" WB	163.0" WB	145.0" WB	157.0" WB	
4x2	0.450	4 740							
3.7L V6 FFV	6,450 6,700 6,750 6,800	1,710 - - -	_ _ 1,900 _	- - -	 	_ _ _	- - 1,620	_ _ _	
5.0L V8 FFV	6,650 7,050 7,100 8,200	1,820 	- 2,100 - 3,060 ²	- - -		- - 2,670 ²	- - 1,800 -	_ 	
6.2L 2-Valve V8	7,250 7,350		_	-	_	_	1,410 ³ 1,680 ⁴	_	
3.5L EcoBoost ¹ 7,100 7,350 7,500 7,550 8,200		- - - - -	2,060 3,060 ²	- - - - -	1,800 2,070 ⁴ 	 2,670 ²	- 1,760 1,880 ⁴ - -	 	
4x4									
3.7L V6 FFV	6,650 6,900 6,950	1,670 -	- 1,860					- - -	
5.0L V8 FFV	6,800 7,200 7,350 8,200	1,720 		 		- - 2,360 ²	 1,560 	- - 1,570 -	
6.2L 2-Valve V8	7,000 7,300 7,350 7,770	- - -	_ _ _	930⁵ 	_ _ _	_ _ _	- 1,030 ⁵ 1,230 ³ 1,770 ⁴	- - -	
3.5L EcoBoost ¹	7,200 7,350 7,650 7,700 8,200	- - -	2,000 - 2,860 ²	- - - -	1,760 2,080 ⁴ 	_ _ _ 2,440 ²	1,590 1,960 ⁴ 	- 1,620 - 1,8904 -	

CONVENTIONAL TOWING - MAXIMUM LOADED TRAILER WEIGHT RATINGS (LBS.)

ENGINE	AXLE RATIO	GCWR (LBS.)	REGULAR 126" WB 4x2	CAB 126" WB 4x4	145" WB 4x2	145" WB 4x4	SUPERCAE 133" WB 4x4	3 145" WB 4x2	145" WB 4x4	163" WB 4x2	163" WB 4x4	SUPERCRI 145" WB 4x2	EW 145" WB 4x4	157" WB 4x2	157" WB 4x4
3.5L Ti-VCT	3.15	14.000	_	_	8.800	_	_	8.600	_	_	_	8.500	_	8.400	_
4-Valve	3.31	14,000	_	_	_	8.600	_	-	8.400	_	_	_	8.200	_	8,000
EcoBoost ¹	3.55	15,000 15,200 15,300 15,400	- - -	_ _ _ _	9,800 	9,800 - -	- - -		- - 9,800	- - -	- - -	 9,800 	- - -	 9,700 	- - -
		15,500	_	_	_	_	-	_	_	-	-	_	9,700	_	9,600
	3.73	15,200 15,400 15,500 16,700 16,900 17,000 17,100	- - - - -	- - - - -	- - 11,300 ² - -	9,800 11,300 ²	- - - - -	- - - 11,300 ⁴ -	- 9,800 - - - 11,300 ⁴		- - - - - 11,200 ²	- - - 11,300 ⁴ - -	- - 9,700 - - - 11,300 ⁴	 11,3004	- - 9,500 - - - 11,200 ⁴
	4.10	17,100	-	-	-	-	-	-	11,3004	-	-	-	11,3004	-	11,2004
3.7L Ti-VCT 4-Valve V6 FFV	3.55	10,400 10,600	5,500	_	_ 5,600		-	_	_			-	_		_
	3.73	10,900 11,100	6,000 -	5,700 —		_ 5,800	-	- 5,800	_ 5,500	-	-	_ 5,700	-	-	_
5.0L Ti-VCT 4-Valve V8 FFV	3.31	12,900 13,500	7,900 -		_ 8,400		-	_ 8,100		-	-	- 8,0001		- 7,9001	_
	3.55	12,900 13,300 13,500 14,900	- 8,300 - -	7,600 	- - 9,800	- - 8,200 -	- - - -	- - 9,500	- - 7,800 -	- - - -	- - - -	- - 8,000 -	- - 7,700 -	- - 7,900 -	- - 7,500 -
	3.73	13,300 14,900 15,100 15,300	- - - -	8,000 	- - 10,000 ²	- - 9,800 9,700 ²	- - - -	 	 9,400 	 9,600 ²	- - 9,300 ²		- - 9,300 -	- 9,300 - -	- - 9,100 -
6.2L VCT 2-Valve V8	3.73	13,500 17,100	-	-	_	_	-	-	_			7,500 ³ 11,300 ⁴	7,200 ³ 11,100 ⁴	_	_
	4.10	12,400 14,700			-	-	6,000 ⁵ -		-	-	-		- 8,000 ⁵	-	_

¹Available in early 2011. ²Heavy-Duty Payload Package only. ³Ford Harley-Davidson[™] F-150 and LARIAT LIMITED only. ⁴Max. Trailer Tow Package only. ⁵SVT RAPTOR only.



