



SPRINTER

STANDING TALL

What is Sprinter? It's your work week, your high mileage long haul companion and your most reliable partner on the job.

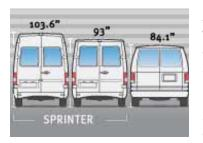
Check out the bold look and powerful performance of Dodge Sprinter.

- Interior and Exterior Features
- Color Options
- Dimensions and Capacities



SPRINTER FEATURES





ACCESSIBILITY

When matched side by side with the competition, no one comes close to Sprinter's walk-through height. The load height is purposefully low, making Sprinter worker friendly. Plus, Sprinter Cargo Van interior volume is an outstanding 473 cubic feet. (when properly equipped)



MAINTENANCE INTERVALS

Nothing can match Sprinter's available ASSYST maintenance monitoring system. This technology is so refined, it can stretch the already impressive 10,000-mile standard oil change intervals up to an incredible 20,000 miles. And with Dodge's 7-year/70,000-mile powertrain limited warranty* and 7-year/100,000-mile diesel engine warranty** you can be confident Sprinter will be there for the long haul.

OIL CHANGE INTERVAL

You won't have to stop by your dealer's quick lube anytime soon when you're driving a Sprinter. That's because it only requires an oil change normally every 10,000 miles.

HIGH ROOF

Sprinter has an available high-roof option, providing a very comfortable 73 inches of walk-through height (nearly 20 inches more than the nearest competition). Accessibility to the interior is easy thanks to available rear



doors that open a full 270 degrees (the widest-opening doors in its class) on 140-inch and 158-inch wheelbase models—and stay open with magnets mounted to the exterior panels.

*Remember to properly secure all cargo.

TOWING/HAULING



Aside from towing up to 5,000 pounds when properly equipped, Sprinter has:

- Interior cubic volume of 473 cubic feet (Sprinter Cargo Van)
- Payload capacities of up to 4,824 pounds for Cargo Van and 3,893 pounds for Passenger Van

FUEL ECONOMY

With an average fuel economy of up to 25* miles per gallon, Dodge Sprinter's engine efficiency far outpaces any of our competition's vans or minibuses. It also has an impressive fuel tank that will give you a range of about 660 miles.

* Harmonic average fuel economy for 2500 140-inch-wheelbase Passenger Van at 50-percent load capacity. Results based on SAE test J1082 as conducted by FEV Engine Technology, Inc.

*7/100 Diesel Engine Limited Warranty: With Every Dodge Sprinter, you're backed by the DaimlerChrysler 7-year/ 100,000-mile Diesel Engine Limited

**7/70 Powertrain Limited Warranty: Your Dodge Sprinter dealer is behind you for seven years or 70,000 miles protecting the hardest-working parts of your Dodge vehicle. This limited warranty is transferable to the second owner of your Sprinter with a fee. A deductible applies. See dealer for a copy.






AVAILABLE EXTERIOR COLORS



FABRIC & TRIM



A. Santos cloth in Gray, standard on all modelsB. Carat cloth in Gray, optional on Passenger Van

WHEELS



- A. 15 x 6-inch steel wheels are standard on 118-inch-wheelbase 2500 models. 16 x 6-inch steel wheels are standard on 140- and 158-inch-wheelbase 2500 models
- B. 16 x 6-inch aluminum wheels are available on 140- and 158-inch-wheelbase 2500 Cargo/Passenger Van models
- C. 15 x 5-inch steel wheels are standard on 3500 Cargo Van models (front only). 16 x 6-inch steel wheels are standard on 3500 Cab Chassis models (front only)
- D. 15 x 5-inch steel wheels are standard on 3500 Cargo Van models (rear only). 16 x 6-inch steel wheels are standard on 3500 Cab Chassis models (rear only)

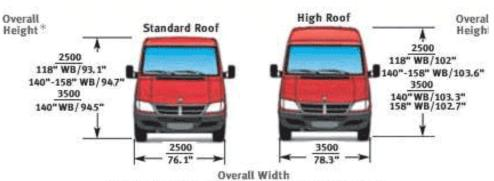


SPRINTER DIMENSIONS AND CAPACITIES

DIMENSIONS AND CAPACITIES

2500 Passenger/Cargo Van/3500 Cargo Van Dimensions of Load Max. Wheelbase Roof GVWR load volume (inches) payload (lb.) area (inches) Version (lb.) Length Width Height (cu. Ft.) (Pass./Cargo) 2500 118 Std. 8,550 99 68.3 247 3,893/3,950 140 Std. 8,550 128.5 68.3 64.2 321 3,551/3,615 3,844/3,902 8,550 286 118 High 99 73 68.3 128.5 140 High 8,550 68.3 73 367 3,492/3,560 158 High. 8,550 165.9 68.3 73 473 3,245/3,309 140 Std. 9,990 128.5 68.3 64.3 321 4.824 3500 9,990 140 High 128.5 68.3 367 4,769 73 High 9,990 73 4,531 158 165.9 68.3 473

Cab Chassis				
	Wheelbase (inches)	Roof Version	GVWR (lb.)	Base Curb Weight (lb.)
2500	140	Std.	8,550	4,139
	158	Std.	8,550	4,203
3500	140	Std.	10,200	4,426
	158	Std.	10,200	4,536



*Cooling group adds 11 inchesto overall height.

Wheelbase Overall Length

