2 0 1 7 W R A N G L E R

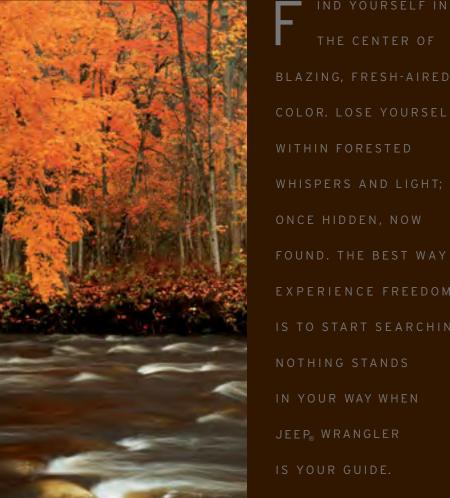


Jeep











UNLIMITED SAHARA® IN GRANITE CRYSTAL METALLIC







THERE'S SOMETHING BIG

















HE LONG DAYS OF SUMMER INVITE










DRIVETRAIN





FEATURES GALLERY



O F F - R O A D C A P A B I L I T Y

TWO-PIECE STRUCTURAL OIL PAN

two-piece oil pan is comprised of a steel lower ortion for impact resistance and an upper luminum section for improved weight savings.

ROCK-TRAC® 4x4 SYSTEM At the heart of the masterful capability of Wrangler Rubicon® beats one of the world's foremost four-wheel-drive systems. It delivers extreme rock-crawling ability, thanks to the 4:1 low-gear ratio. With the low crawl speed on Rock-Trac,® it's easy to ascend or descend sharp hills and crawl over obstacles. (Standard only on Rubicon.)


DANA® 44 HEAVY-DUTY SOLID AXLES

Durability comes from heavy shafts, stiff housings large pinion bearings and above-center pinion mountings for smoother, quieter operation. (Rear Dana® 44 standard on all models. Front Dana 44 standard only on Rubicon.)

TRU-LOK® LOCKING DIFFERENTIALS

Front and rear electronic-locking differentials balance speed between left and right wheels, maintaining forward momentum for the ultimate in traction. An instrument panel-mounted rocker switch can lock either the rear or both axles.

(Standard only on Rubicon)



ROCK RAILS Extra-tough body-mounted rails provide additional rocker panel protection.

(Standard only on Rubicon.)

FRONT SWAY BAR DISCONNECT

SYSTEM Flip a switch and the sway bar disengages when driving under 18 mph in 4WD-low (4LO) mode. This allows the front suspension to travel up to 25 percent farther on Rubicon than on Sport and Sahara® model (Standard only on Rubicon.)

HEAVY-DUTY SUSPENSION Solid axles with locating arms, track/stabilizer bars, coil springs, front steering damper and tunable monotube shock absorbers are firm at low speed and more relaxed at higher speeds. (Standard on Sahara. A performance suspension is standard on Rubicon.)

STEERING PRECISION Wrangler features a steering linkage and recirculating-ball steering gear. Its robust, cross-link geometry helps provide one of the most precise and stiffest possible linkage systems in a solid-axle platform.





WHEN IT COMES TO OPEN-AIR DRIVING, NOTHING TRANSFORMS LIKE WRANGLER.

- 1] SUNRIDER® SOFT TOP Let the sun shine in with this easy-to-use fold-back sunroof feature and its special three-ply fabric that's quiet and watertight. Standard. A premium Sunrider® Soft Top adds further durability and sound dampening, and includes an easy-to-wash dust blocker that helps keep your top in tip-top shape. Available.
- 2] FREEDOM TOP® HARDTOP Strong, secure and available in either Black or the exterior paint color of your Wrangler Sahara® or Rubicon.® A three-piece modular design lets you bring in the sun as you see fit: remove³ either front panel or both, or leave them in place and remove³ the main rear portion. A convenient padded storage bag for the removable³ panels is included.
- 3] REMOVABLE³ DOORS Full-framed doors with aluminum-forged hinges come standard on all models. Or opt for half-framed doors for the ultimate in open-air freedom.
- 4] FOLD-DOWN WINDSHIELD³ This unique feature is useful during off-roading, helpin the driver to keep a clear eye on the trail ahead. E sure to follow Owner's Manual instructions when you want to experience extreme fresh-air freedom by lowering the windshield³.









lights illuminate the front footwells and cup holders, while an available electrochromatic rearview mirror automatically darkens to help eliminate the blinding glare of headlamps.


5 | INNER GLOW Convenient interior courtesy

- 6] DETAILED PRIDE Jeep, Wrangler is finely wrought with design details that are purposely placed and carefully crafted. Substantial bezels and knobs, robust stitching and a heritage-stamped grab handle are all proof that Wrangler is ready to endure years of heavy use.
- 7] KEEP IT CLEAN Grab the gear and dogs and head for the hills to tackle all the sand and dirt the great outdoors can offer. Wrangler's weather-resistant surfaces and wash-out interior with drain plugs give you full permission to go out and have some fun in the mud.
- 8] BE SEATED Heated front seats are a musthave option when temps drop low. Wrangler's interior seat fabrics and comfort-designed seats stand up to all kinds of sitting down. With plenty of cushion and support, you've got more stamina to keep on going.



FEATURES GALLERY









1] 9-SPEAKER ALPINE® PREMIUM SOUND SYSTEM The optional nine-speaker Alpine® Premium Sound System creates a realistic sound stage by utilizing a high-powered twelve-channel 552-watt amplifier, an 8x12-inch all-weather subwoofer, four tweeters and four 6.5-inch speakers – two located in the overhead sound bar. Alpine is known for offering outstanding tonal balance and definition.

2] STOW YOUR STUFF You'll appreciate the mesh net storage in all doors and a locking glove compartment for keeping smaller items secure and within reach

LOCKABLE CENTER CONSOLE With open-air freedom you need a safe place to store your goods. An inner tray helps keep things organized within the large him.

3] REAR CARGO MAT AND STORAGE BIN A reversible cargo mat protects your carpet while a storage bin beneath the rear floor features a lift-out tray with convenient storage for bolts that are removed³ from your doors and for hardton.

REMOVABLE³ FOLD AND TUMBLE
REAR BENCH SEAT Standard on two-door
models, this seat easily tumbles with spring assist to
make more room for cargo. Unlimited models come
standard with a split-folding rear seat





THESE GREAT CONNECTIONS ENRICH YOUR WORLD

F COMMUNICATION AND
NTERTAINMENT SERVICES
FRAIGHT INTO YOUR VEHICLE,
LL BUNDLED TOGETHER WITHIN
ROBUST SYSTEM. WITH SO MANY
DINVENIENT OPTIONS TO CHOOSE
ROM, DISCOVER HOW YOU
OULD LIKE TO CONNECT AT











HANDS-FREE8

PHONE

WI-FI¹⁰

NAV


VEHICLE CONTROLS

FEATURES GALLERY



SAFETY & SECURITY

ADVANCED MULTISTAGE FRONT AIR BAGS⁴ These standard air



ELECTRONIC STABILITY CONTROL

(ESC)¹³ Designed to assist drivers in

ENERGY-ABSORBING FRONT-RAIL EXTENSIONS Collapsible hydroformed front-rail



SENTRY KEY® ENGINE IMMOBILIZER TRAILER SWAY CONTROL (TSC)¹³

HILL START ASSIST (HSA) AND HILL DESCENT CONTROL (HDC) Standard HSA





UCONNECT® VOICE COMMAND8 WITH BLUETOOTH® Multitasking is the way of today's

HEATED POWER EXTERIOR MIRRORS

ENHANCED ACCIDENT RESPONSE SYSTEM (EARS) This system makes it easier

LED HEADLAMPS AND LED FOG

LAMPS Nighttime driving can bring hidden







