

s the icon of one of the world's most acclaimed automotive marques, the Acura badge represents the highest standards of achievement in the automotive field. The Acura commitment to excellence is a constant; the NSX, Legend and Integra are, however, very distinctive automobiles, each built to satisfy the needs and desires of their very different drivers. The exuberant Acura Integra, the elegant Acura Legend and the awe-inspiring Acura NSX are prime examples of how far the automobile has evolved-and how far our passion for the pleasure of driving has taken us.



QUITE OBVIOUSLY, THE ACURA NSX IS A STUNNING EXOTIC SPORTS CAR. BUT IT IS ALSO SOMETHING RATHER MORE SIGNIFICANT: It represents the leading edge of automotive design. So Like most aircraft, its monocoque unit-body structure is hand-built of aluminum. This lightweight chassis is propelled by a midship-mounted, 270-horsepower, VTEC-equipped, all-aluminum V-6 engine,

s which uses titanium connecting rods to help achieve its phenomenal power. The cornering response of the NSX, which has been called "the world's best-handling car,"* is accomplished with racing-inspired 4-wheel




A race-tuned version
of the NSX engine powered
the Comptech AcuraSpice GTP Lights race car to
three consecutive IMSA
Drivers' and Manufacturers'
championship titles.

power steering. Anti-lock brakes, traction control and dual SRS air bags also help make the Acura NSX as secure as it is exhilarating. The result is a unique combination of power, precise response and authoritative capability – one that has been called "the best driving experience available anywhere in the world."



N





EVERY ACURA AUTOMOBILE, INCLUDING THE AWE-INSPIRING NSX, THE ELEGANT LEGEND

AND THE EXCITING INTEGRA, IS A DISTILLATION in steel, aluminum and glass of everything we have

learned about the science and art of automotive design.

The design requirements

of a world-class luxury sedan are very different from those of an exciting personal sports coupe or sports sedan, or of a

Like every Acura, the NSX is designed to slice smoothly through the air, for optimum stability and enhanced highspeed verformance.



 $\mathbf{D} \quad \mathbf{E} \quad \mathbf{S}$

G

N

mid-engined exotic sports car.

The knowledge and skills required to meet those disparate requirements are, however,

equally formidable. The monocoque unit-body structure of each Acura is first created on the Cray supercomputer, allowing our designers to investigate the best ways to achieve optimum stiffness and strength without excessive performance-robbing mass. The outer shapes are crafted by

the eye of an artist, but also under the exacting scrutiny of the wind tunnel, enabling us

to achieve high levels of performance and efficiency while maintaining low wind noise and reassuring stability in gusts and crosswinds. S And after the engaging body shape is

The reinforced roof structure of every Acura is designed for optimum strength, using slender support pillars for enhanced driver visibility.



 $finally\ rendered\ in\ metal-either\ the\ lightweight,\ yet\ exceedingly\ rigid,\ aluminum\ shell$

of the NSX or the corrosion-resistant steel form of the Legend and the Integra – it is sheathed in a durable, multi-coat exterior paint finish designed to help it retain its luster for years to come.

As the automobile that changed the way the world thinks about modern luxury cars, the elegant Acura Legend Sedan has been the inspiration — and the blueprint — for an ever-growing fleet of imitators. The Acura Legend Sedan L and LS are powered by a remarkably smooth, 3.2-liter, 4-valve-per-cylinder, all-aluminum V-6 that produces abundant low-speed torque and

LEGEND SEDAN

200 peak horsepower. The Legend Sedan GS

delivers even more breathtaking performance from its 230-horsepower Type II engine, available 6-speed manual transmission and 16-inch alloy wheels. Every



The Legend Sedan is an island of taste, comfort and elegance. The 8-way power-adjustable driver's seat remembers your preferences, welcoming you every time you enter.

Legend Sedan is equipped with a full complement of luxury features, including an 8-way power-adjustable driver's seat and a tilt and telescoping steering column with a 2-position memory function, a power-operated moonroof, power windows, power door locks, cruise control and a built-in theft-deterrent system. Every Acura Legend Sedan model is also available with supple leather seating surfaces.







As one of the world's most respected builders of upscale automobiles, we've

DEVOTED QUITE A BIT OF ATTENTION TO THE CONCEPT OF LUXURY. We've carefully analyzed the

subtleties of form, color and texture that combine to establish an ambience of elegance

and refined sophistication. We've also investigated the fine points of ergonomics, striving to create the most comfortable

The Legend LS and GS are equipped with an Acura/Bose® Premium Music System tailored to deliver clear, authentic response.



and distraction-free driving TJ X

L

The results of this research can be experienced inside environment possible.

every Acura, from the meticulously finished burled walnut panels of the Legend LS and GS to the supple, hand-selected leather that covers the seating surfaces of the Integra Special Edition. Rich appointments are important, but the satisfying feeling of driving an Acura is as much a product of

instruments are clear and intuitive in their operation, reducing the barriers between the driver and the road unfolding

ahead. Sophisticated aerodynamic design and advanced sound

brilliant design as it is of refined taste and expensive materials.

used in the NSX, is hand-selected, then stitched in a

The supple leather Legend and Integra gathered pattern for enhanced comfort.

Vital controls and



insulation make each Acura seem nearly as silent at speed as it is at rest. State-of-the-art

music systems fill that silence with breathtaking presence and clarity. And a full range of power features lets every Acura driver control his or her driving environment with the touch of a finger. THE LEGEND COUPE L AND LS EMBODY THE AGREEABLE LUXURY AND

ELEGANT SOPHISTICATION BUILT INTO EVERY ACURA LEGEND, wrapped in a boldly

sculpted, intimate 2-door design. Leather-trimmed seating surfaces are standard,

as is a breathtaking Acura/Bose* Music System. And every Legend Coupe is powered by the intoxicating, 230-horsepower, Type II engine, which uses advanced

LEGEND COUPE racing technology to produce 15% more peak


power than the Legend Sedan L and LS. Every Legend Coupe is available with a

close-ratio 6-speed manual transmission, or the optional, electronically controlled



The ergonomically sculpted seats are constructed of variable-density foam, for the proper balance of comfort and support, then upholstered with supple, hand-selected leather.

4-speed automatic. The Legend Coupe LS also features enhanced chassis components, making it as impressive in a fast set of corners as it is in a manicured courtyard. Larger-diameter, 16-inch alloy wheels and tires give the Legend Coupe LS quick response, and powerful 2-piston calipers help the ventilated front disc brakes reduce speed with commanding authority.







WITH OUR IMPRESSIVE STRING OF RACING SUCCESSES, AND THE LEGENDARY ACURA NSX,

ACKNOWLEDGED BY MANY JOURNALISTS TO BE ONE OF THE BEST high-performance automobiles ever built, to our credit, it is safe to say that our performance credentials are nothing less than

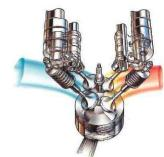
The amazing VTEC imprecable.

into every Acura automobile reveals itself in ways much

PERFORMANCE

more complex than quick lap

The amazing VTEC system gives the Integra GS-R and the NSX abundant low-speed torque, and truly breathtaking peak power.



times, blistering zero-to-sixty runs, and short braking distances.

 \lozenge It shows in the

way every Acura feels on the open road, from the irrepressible acceleration of the Integra RS Sports

Coupe and RS Sports Sedan to the seemingly limitless power of the top-of-the-line Legend Sedan

GS. To achieve the remarkably high level of overall performance that characterizes every Acura, our

reason every Acura automobile is equipped with an advancedoverhead-camshaft, 4-valve-per-cylinder, aluminum-alloy engine, for exhilarating power and optimum driveability. A racing-inspired,
4-wheel independent
double-wishbone
suspension system
enhances the handling
characteristics of
every Acura model.

That's the

Computer-controlled Programmed Fuel Injection (PGM-FI), for flexibility and reliability.

Four-wheel disc brakes, for excellent stopping power. And race-proven 4-wheel independent doublewishbone suspension, for a smooth ride, nearly instantaneous response and impressive roadholding. When we designed the integra sports coupe, we used every bit of engineering skill we had at our command. We also used an attribute that is rather less obvious – our highly developed sense of fun. The Integra Sports Coupe combines exciting performance, sensuous style, engaging comfort and reassuring safety engineering. And does it with an exuberant personality

INTEGRA COUPE that encourages its driver to enjoy each mile to the fullest. The Integra RS, LS and Special Edition Sports Coupe




The Integra Special
Edition is equipped with
leather-trimmed seating
surfaces; the same supple,
hand-selected leather is
available as an option on
the Integra GS-R.

all-aluminum engine. And the amazing Integra GS-R pushes the limits of technology even further, producing a pulse-quickening 170 horsepower by using the VTEC valvetrain system introduced in the exotic Acura NSX. Driving a fast, fun sports coupe doesn't mean giving up luxury; leather-trimmed seats are standard on the Integra Special Edition, and optional on the Integra GS-R.*

are powered by a racing-inspired, 142-horsepower, DOHC, 4-valve-per-cylinder,







THE FIRST JOB OF A GREAT AUTOMOBILE IS TO GIVE ITS DRIVER AND PASSENGERS A WELL-

FOUNDED FEELING OF SECURITY. That's why, in addition to the manual 3-point seat belts, every Acura

is equipped with dual Supplemental Restraint System air bags, which are carefully

designed to help front seat passengers withstand the impact

of a severe frontal collision. S Passive safety systems

Anti-Lock Braking helps retain steering control during hard braking on ice, snow and other slippery, unpredictable driving surfaces.

S A F E T Y such as air bags are important,

but the real safety story of every Acura automobile begins with the monocoque unit-

body structure. Each passenger cabin is reinforced for optimum rigidity, and front and rear crumple zones help to dissipate the impact energy of a severe collision before it can harm the central cabin structure. The best collision is, of course, the one that never happens. That's why 4-wheel independent double-wishbone suspension and 4-wheel disc brakes are so important, helping to give the immediate response and sure stopping ability that might be crucial in an emergency situation.



Front and rear crumple zones are designed to deform progressively, helping to preserve the passenger cabin.



The straight front and rear frame rails of the Legend help to dissipate the impact of a severe collision.

TO CREATE THE INTEGRA SPORTS SEDAN, WE TOOK THE IRREPRESSIBLE

PERSONALITY OF THE INTEGRA SPORTS COUPE, and then reshaped it in a slightly

roomier, more practical 4-door configuration. When you're having this much fun,

we reasoned, it's only natural to want to bring your family and friends along with

you. Underneath the shell, the Integra Sports Sedan has all the racing technology

INTEGRASEDAN

that has made the Integra Sports Coupe such
a performance standout. The RS, LS and Special Edition models are powered by a 142-horsepower, DOHC, 4-valve-per-cylinder, all-aluminum engine,




The Integra uses large, white-on-black, analog gauges to give you information at a glance. Ergonomically honed controls help the Integra come alive in your hands.

working through a slick 5-speed manual transmission or the optional 4-speed automatic with the Grade Logic Control System, which actually senses and adapts to changing driving situations. The exciting Integra GS-R Sports Sedan uses the NSX-inspired VTEC valvetrain design to put 170 horsepower at your command, with a special close-ratio 5-speed manual transmission.







OWNING A METICULOUSLY CRAFTED ACURA AUTOMOBILE INVOLVES MUCH MORE THAN

DRIVING IT - REGARDLESS OF HOW PLEASURABLE IT IS TO DRIVE. We firmly believe that how each

Acura owner feels about the automobile and the company, throughout the entire period

of ownership, is just as meaningful as how reliably the auto-

The dedication of the engineers and mobile performs.

Every Acura dealer is committed to prompt service, and to treating each Acura owner with the highest levels of courtesy and respect.



Acura is reinforced by the professionalism and commitment of every carefully selected

craftspeople who create every

Acura technicians learn the most advanced service techniques by attending an ongoing series of training seminars. And it goes without saying that every Acura dealer is committed to treating you with the highest levels of courtesy and respect. So Your Acura dealer can also

provide you with a loaner vehicle, under certain circumstances, if it becomes necessary

for your Acura to stay overnight for warranty work.* In the rare case of a needed part not being in stock, a computerized parts network and nationwide warehouse system can rush it

Custom Acura cellular telephones are designed to integrate seamlessly with every Acura model, to help you stay in touch while on the road.



limited warranty, which states that Acura will repair or replace, free of charge, any factory-installed part that proves defective in materials or workmanship.*

*See your Acura dealer for details.



ENGINEERING

Powertrain Transverse mid-engine/rear-wheel drive

Engine Type 3.0-liter, DOHC, 24-valve V-6 with VTEC (Variable

Valve Timing and Lift Electronic Control) system

Horsepower, SAE net

5-speed 270 hp @ 7100 rpm Automatic 252 hp @ 6600 rpm

Torque, SAE net

5-speed and Automatic 210 lbs-ft (29.0 kg-m) @ 5300 rpm

Redline

5-speed 8000 rpm Automatic 7500 rpm Displacement 181.6 cu in (2977 cc)

Displacement 181.6 cu in (297

Compression Ratio 10.2:1

Induction System Programmed Fuel Injection (PGM-FI) with Variable

Volume Induction System (VVIS)

Engine Block Aluminum alloy with cast-iron cylinder liners

Cylinder Heads Aluminum alloy
Emission Control 3-way catalytic converter

Connecting Rods Titanium

Ignition System Electronic direct ignition
Transmissions 5-speed manual (standard)

Electronically controlled 4-speed automatic with programmed lockup torque converter (optional)

Supplemental Restraint

System (SRS) Acura-designed driver's and passenger's air bag

EXTERIOR DIMENSIONS

 Wheelbase
 99.6 in (2530 mm)

 Track, front
 59.4 in (1510 mm)

 Track, rear
 60.2 in (1530 mm)

 Length
 174.2 in (4425 mm)

 Width
 71.3 in (1810 mm)

 Height
 46.1 in (1170 mm)

 Minimum
 4.6 in (117 mm)

COMFORT & CONVENIENCE

Automatic Climate Control

Acura/Bose® Music System, AM/FM stereo, electronically tuned radio with cassette and FM diversity antenna

Power windows with key-off feature, power door locks and power mirrors

Cruise control

Fully adjustable steering column (tilt and telescoping)

3-point seat belts with automatic tensioners

Theft-deterrent system Dual beverage holder

BODY/SUSPENSION/CHASSIS

Front Suspension Independent aluminum double-wishbone with coil

springs, stabilizer bar and compliance pivot

Rear Suspension Independent aluminum double-wishbone with coil

springs and stabilizer bar

Steering Type
5-speed Variable-ratio rack-and-pinion

Automatic Electric, speed-sensitive, variable power-assisted

rack-and-pinion

Tires

Front Yokohama A022H1 215/45 ZR16 or

Bridgestone Potenza RE010H1 215/45 ZR16

Rear Yokohama A022H1 245/40 ZR17 or

Bridgestone Potenza RE010H1 245/40 ZR17
Braking System Dual-diagonal, power-assisted, 4-wheel ventilated

disc brakes

Front Discs Ventilated, 11.1 in (282 mm) diameter,

28 mm rotor thickness

Rear Discs Ventilated, 11.1 in (282 mm) diameter,

21 mm rotor thickness

Anti-Lock Braking System

(ABS) Acura-designed 4-channel with 4 wheel-speed sensors

and electronic/hydraulic control unit

Body Type Aluminum unit body

Fuel Capacity 18.5 U.S. gallons (70 liters)
Recommended Fuel Premium unleaded, 92 octane

EPA Fuel Mileage*

(City/Highway) 19/24 (5-speed)

18/23 (automatic)

Curb Weight

5-speed 3020 lbs (1370 kg)

Automatic 3109 lbs (1410 kg)

*Use for comparison purposes only. California figures are the same. Your mileage may vary.

SEATING & TRIM

Leather-trimmed 4-way power seats

Full-length center console with coin box and beverage holder

Full cargo area carpeting

COLOR & TRIM

Exterior Color	Interior Trim	
Formula Red	Black/Tan	
Berlina Black	Black/Tan	
Grand Prix White	Black/Tan	



ENGINEERING

Longitudinal front engine/front-wheel drive Powertrain 3.2-liter, SOHC, 24-valve V-6 Engine Type Horsepower, SAE net Sedan L. LS: 200 hp @ 5500 rpm Sedan GS; Coupe: 230 hp @ 6200 rpm Sedan L, LS: 210 lbs-ft (29.0 kg-m) @ 4500 rpm Torque, SAE net Sedan GS; Coupe: 206 lbs-ft (28.5 kg-m) @ 5000 rpm Programmed Fuel Injection (PGM-FI) with Induction System Variable Induction System Engine Block Aluminum alloy with cast-iron cylinder liners Transmissions Sedan L: 5-speed manual (standard)* Sedan LS: 4-speed automatic (standard) Sedan GS; Coupe: 6-speed manual (standard) Sedan; Coupe: 4-speed automatic (optional) Suspension 4-wheel independent double-wishbone Speed-sensitive, variable power-assisted, rack-and-pinion Steering Type Tires Sedan L. LS: Coupe L: Michelin MXV4 All Season 205/60 R15 91V, V-rated Sedan GS; Coupe LS: Michelin XGT-V4 All Season 215/55 R16 91V, V-rated Traction Control Sedan GS; Coupe LS System (TCS) Braking System Dual-diagonal, power-assisted, 4-wheel disc brakes Front Discs Ventilated, 11.0 in (280 mm) diameter Sedan L, LS: 23 mm rotor thickness Sedan GS; Coupe: 28 mm rotor thickness Rear Discs 11.0 in (280 mm) diameter, 9 mm rotor thickness Anti-Lock Braking System (ABS) Acura-designed system with 4 wheel-speed sensors and electronic/hydraulic control unit Supplemental Restraint System (SRS) Acura-designed driver's and front passenger's air bag Fuel Capacity 18.0 U.S. gallons (68 liters)

Coupe L, LS; Sedan GS: 18/23 (automatic)
Curb Weight Sedan LS; Coupe LS: 3583 lbs (1625 kg) (automatic)
*Availability of 5-speed manual transmission is limited. †Gasoline with an octane number lower than 91 may

*Availability of 5-speed manual transmission is limited. TGasoline with an octane number lower than 91 may be used, with reduced performance, if premium unleaded is not available. *Use for comparison purposes only. California figures are the same. Your mileage may vary.

Premium unleaded, 91 octane

Sedan L, LS: 18/25 (5-speed) Sedan L, LS: 19/24 (automatic) Coupe L, LS; Sedan GS: 18/26 (6-speed)

SEATING & TRIM

Recommended Fuel[†]

EPA Fuel Mileage[‡] (City/Highway)

		Sedan		Coupe		
	L	LS	GS	L	LS	
Leather-trimmed interior	n.º					
Burled walnut trim, console and power window controls	<u></u> †			'nŤ		
Driver's 8-way power seat with adjustable lumbar						
support and memory						
Passenger's 4-way power seat	-		100	-	m‡	



EXTERIOR DIMENSIONS

Wheelbase	Se	edan	Coupe		
	114.6 in	(2910 mm)	111.4 in	(2830 mm)	
Track, front	61.0 in	(1550 mm)	61.0 in	(1550 mm)	
Track, rear	60.6 in	(1540 mm)	60.6 in	(1540 mm)	
Length	194.9 in	(4950 mm)	192.5 in	(4890 mm)	
Width	71.3 in	(1810 mm)	71.3 in	(1810 mm)	
Height	55.1 in	(1400 mm)	53.7 in	(1365 mm)	

COMFORT & CONVENIENCE

		Sedan		Co	ире
	L	LS	GS	L	LS
Air conditioning					
Automatic Climate Control	=			-	
Acura/Bose® Music System, AM/FM stereo/cassette, Dolby,® Dynamic Noise Reduction® (DNR), anti-theft feature		•*	.*		
Steering wheel-mounted remote-control audio system					
Trunk-mounted 6-disc CD changer	Opt	Opt	Opt	Opt	Opt
Heated front seats	100			-	
Electronic Tilt and Telescoping Steering System (ETS)					
Power-operated moonroof					
Power windows with key-off feature and power door locks					
Cruise control					
Theft-deterrent system		-	-		
Beverage holder†					

^{■ =} Standard Opt = Optional - = Not available *Premium Music System †Available on automatic transmission only

COLOR & TRIM

Exterior Color	Interior Trim						
		Sedan	Соире				
	L	LS	GS	L	LS		
Taffeta White	Таире*	-	-	Ivory/ Black	-		
Granada Black Pearl	Ivory/ Black	Ivory/ Black	Ivory/ Black	Ivory/ Black	Ivory/ Black		
Milano Red	-	-	-	Ivory	Ivory		
Cayman White Pearl		Ivory	Ivory	-	Ivory		
Garnet Red Pearl	Таире*	-	_	100	-		
Sherwood Green Pearl	Ivory	Ivory	Ivory	Ivory	Ivory		
Canterbury Green Metallic	Таире	Таире	Таире	-	-		
Cashmere Metallic	Ivory*	Ivory	Ivory	Ivory	Ivory		
Desert Mist Metallic	Таире	Таире	Таире	Таире	Таире		

^{*}Moquette fabric or leather-trimmed interior -= Not available



ENGINEERING

Powertrain
Transverse front engine/front-wheel drive with
equal-length halfshafts
Engine Type
RS, LS: 1.8-liter, 4-cylinder 16-valve DOHC
GS-R: 1.8-liter, 4-cylinder 16-valve DOHC with
Variable Valve Timing and Lift Electronic Control

(VTEC) system
Horsepower, SAE net RS, LS: 142 hp @ 6300 rpm

GS-R: 170 hp @ 7600 rpm

Torque, SAE net RS, LS: 127 lbs-ft (17.6 kg-m) @ 5200 rpm GS-R: 128 lbs-ft (17.7 kg-m) @ 6200 rpm

Induction System Programmed Fuel Injection (PGM-FI)
Engine Block Aluminum alloy with cast-iron cylinder liners

Transmissions 5-speed manual (standard)

Electronically controlled 4-speed automatic with

Grade Logic Control System (optional)*

Suspension Front/Rear

Independent double-wishbone with coil springs and

stabilizer bar

Steering Type Variable power-assisted, rack-and-pinion with

rotary valve steering gear

Tires RS: Yokohama P195/60 R14 85H All Season LS: Michelin XGT-H4 P195/60 R14 85H All Season

LS: Michelin XG1-H4 P195/60 R14 85H All Season GS-R: Michelin XGT-V4 P195/55 R15 84V All Season

Braking System Dual-diagonal, power-assisted, 4-wheel disc brakes
Front Discs Ventilated, 10.3 in (262 mm) diameter

Solid, 9.4 in (239 mm) diameter

Rear Discs Anti-Lock Braking

LS, GS-R: Acura-designed system with 4 wheel-speed sensors and electronic/hydraulic control unit

Supplemental Restraint

Recommended Fuel

System (SRS) Acura-designed driver's and front passenger's air bag
Fuel Tank Capacity Approximately 13.2 U.S. gallons (50 liters)

RS, LS: Regular unleaded, 87 octane GS-R: Premium unleaded, 91 octane[†]

EPA Mileage City/Highway‡

System (ABS)

ghway‡ RS, LS, GS-R: 25/31 (5-speed) RS, LS: 24/31 (automatic)

 Curb Weight (LS)
 Sports Coupe
 Sports Sedan

 Manual
 2643 lbs (1199 kg)
 2738 lbs (1242 kg)

 Automatic
 2685 lbs (1218 kg)
 2780 lbs (1261 kg)

*Not available on GS-R. †Gasoline with an octane number lower than 91 may be used, with reduced performance. ‡Use for comparison purposes only. California figures are the same. Your mileage may vary.

EXTERIOR DIMENSIONS

	Sports Coupe	Sports Sedan
Wheelbase	101.2 in (2570 mm)	103.1 in (2620 mm)
Track, front	58.1 in (1475 mm)	58.1 in (1475 mm)
Track, rear	57.8 in (1470 mm)	57.8 in (1470 mm)
Length	172.4 in (4380 mm)	178.1 in (4525 mm)
Width	67.3 in (1710 mm)	67.3 in (1710 mm)



COMFORT & CONVENIENCE

	Sports Coupe			Spo	Sports Sedan		
	RS	LS	GS-R	RS	LS	GS-R	
Air conditioning	Opt			Opt			
AM/FM stereo/cassette, Dolby, [®] 4 speakers and anti-theft feature	-*		a †	n *		w†	
Power antenna							
Power-operated moonroof with sliding shade	-			-			
Power windows							
Power door locks	_			*			
Cruise control				-			
Adjustable steering column						п	
Reclining front bucket seats				18			
50/50 split fold-down rear seatback			100	_	_	_	
One-piece fold-down rear seatback	23	_					
Driver's seat with							
adjustable lumbar support							
Front passenger "walk-in" seat	=			190	1577		
3-point seat belts (front/rear)							
Remote hatch/trunk and fuel-filler-door releases							

■ = Standard Opt = Optional -= Not available *Anti-theft feature not included †6 speakers

COLOR & TRIM

Exterior Color				Inter	ior Trin	1			
		Sports Coupe				Sports Sedan			
	RS	LS	SE*	GS-R	RS	LS	SE*	GS-R	
Granada Black Pearl	Таире	Таире	120	Black†	-	_	Black		
Milano Red	Black	Black	-	Black†	-	9-9	140	120	
Frost White	Gray	Gray	Gray	Gray	Таире	Таире	Таире	Gray	
Vogue Silver Metallic	Black	Black	-	-	-	-	-	-	
Isle Green Pearl	-	-	Таире	-	-	Таире	-	Taupe†	
Paradise Blue-Green Pearl	=	Gray	-	Gray	-	-	_	-	
Stealth Gray Pearl	_	-		-	Gray	Gray	_	Gray	
Desert Mist Metallic	-	-	-	-	Танре	Таире	=	-	
Torino Red Pearl	-	-	-	-	-	Gray	-	-	

Sports Coupe and Sports Sedan interiors are moquette fabric

-= Not available *Special Edition interiors are leather-trimmed †Interior is available in cloth or leather trim

SPECIAL EDITION FEATURES

15-inch alloy wheels
Michelin XGT-V4 high-performance tires
Protective body-colored side mouldings
Body-colored rear spoiler (Coupe)
Leather-trimmed interior
Simulated wood center console (Sedan)
GS-R type front stabilizer bar
Special Edition badge

COLOR SELECTION

Every meticulously crafted Acura automobile is carefully finished with a multi-step paint process, to help preserve its showroom appearance for many years to come. NSX Grand Prix White Berling Black



GRANADA BLACK

PEARL





Formula Red



LEGEND SEDAN

Garnet Red Pearl

Cashmere Metallic

Taffeta White Sherwood Green Pearl Granada Black Pearl

Canterbury Green Metallic

Desert Mist Metallic



TAFFETA WHITE

GARNET RED PEARL

Cayman White Pearl






LEGEND COUPE

Sherwood Green Pearl

Taffeta White Cashmere Metallic

Milano Red Desert Mist Metallic Granada Black Pearl Cayman White Pearl

DESERT MIST METALLIC





GREEN METALLIC

INTEGRA SPORTS COUPE

Frost White Milano Red Vogue Silver Metallic

Paradise Blue-Green Pearl

Granada Black Pearl Isle Green Pearl



MILANO RED

INTEGRA SPORTS SEDAN

Frost White

Desert Mist Metallic

Granada Black Pearl

Isle Green Pearl

Stealth Gray Pearl

Torino Red Pearl



FROST WHITE





ISLE GREEN PEARL

TORINO RED PEARL

METALLIC

BLUE-GREEN PEARL

Not all enlors are available for all trim levels. See your Access dealer for details.



