# IMPORTANT WORDS

#### COMMITMENT PLUS

From the owner orientation – and full tank of gas – you receive when you take possession of your Sierra to the 24-Hour Roadside Assistance, TRAILERING AND OFF-ROAD INFORMATION Please carefully review the Owner's Manual for important safety information about trailering or Courtesy Transportation and Travel Benefits, Commitment Plus is a portfolio of owner privileges that lasts throughout your warranty. For expert off-road driving in your vehicle. product information, Roadside Assistance or other services, call 1-800-GMC-8782.

interruption due to necessary warranty repairs, towing, flat tire change, jump-starts and more for 5 years or 100,000 miles (whichever dimensions, measurements, ratings and other numbers in this catalog and other printed materials provided at the dealership or affixed to vehicles comes firstl.

COURTESY TRANSPORTATION Available at participating dealers: shuttle service, reimbursement of certain public transportation or fuel expenses for overnight warranty repairs, and courtesy rental for overnight work repairs. See your dealer for details.

GMC OWNER CENTER A complimentary, one-stop resource to enhance your GMC ownership experience. It's easy to sign up. Just go to qm.com/qmownercenter/qmc.

#### ONSTAR



OnStar is a core asset of your Sierra. Benefiting from more than a decade of innovative development, it is both a highly GMC.COM See more of Sierra on our Web site: gmc.com/2014sierra. More photos and information; hot links to related subjects; convenient Star advanced technology-fully integrated within the vehicle-and a warm human service. Standard on all Sierra models are dealer locator; pricing guide, spec out your own vehicle. Or call 1-800-GMC-8782. 6 months of the OnStar Directions & Connections Plan, including the convenience of available Hands-Free Calling. It also includes

Automatic Crash Response, Stolen Vehicle Assistance, link to Emergency Services, Roadside Assistance, Remote Door Unlock, OnStar Vehicle Diagnostics, Crisis Assist and Remote Horn and Lights. OnStar services require vehicle electrical system (including battery), wireless service and GPS satellite signals to be available and operating for features to function properly. OnStar acts as a link to existing emergency service providers. Visit onstar.com for coverage maps, details and system limitations. Services vary with conditions.

#### HANDS-FREE CALLING

Available OnStar Hands-Free Calling capability is built into your Sierra. It's there when your cell phone is unavailable, its battery is low, you can't reach it easily or you left it at home or in the office. Your Hands-Free Calling system is the right choice whenever you need an easy way to make and receive calls-at the touch of the phone icon on the rearview mirror or the steering-wheel-mounted controls. Voice-activated dialing is warranty repairs will be made at no charge. In addition, rust-through corrosion will be covered for 6 years or 100,000 miles (whichever comes convenient because you don't have to dial when you are at the wheel. And Hands-Free Calling is reliable because it's specially designed for first). See dealer for details. better reception and fewer dropped calls in areas of limited cellular reception.

#### ONSTAR TURN-BY-TURN NAVIGATION

Standard on all Sierra models are 6 months of the OnStar Directions & Connections Plan that adds innovative, easy-to-use Turn-by-Turn Navigation plus Information and Convenience Services and Driving Directions. With Turn-by-Turn Navigation, you simply tell the OnStar Advisor your intended destination, and directions will automatically be sent to your Sierra. If you drive off course, the system can reroute assistence for eligible adaptive equipment to make automotive travel easier for you to your intended destination. An automated voice then guides you turn-by-turn until you arrive at your destination. Turn-by-Turn persons with disabilities or special transportation needs. To learn more about special GM Mobility offers, visit gmmobility.com. Navigation is further enhanced with eNAV, allowing you to send MapQuest™ directions directly to your vehicle. No need to print out directions; just call them up with simple voice commands.

#### SIRIUSXM SATELLITE RADIO

(SiriusXM)) SiriusXM Satellite Radio<sup>1</sup> is standard on all Sierra models. It includes 3 trial months of service. SiriusXM Satellite Radio makes your drive come alive with commercial-free music channels from virtually every genre, artist-dedicated channels, live performances and more. Tune in to live play-by-play from the biggest sports, exclusive entertainment from top personalities, compelling talk, hilarious comedy, world-class news, local traffic and weather and family-friendly programming. Welcome to the world of satellite radio. Visit NavTraffic, visit siriusxm.com/navtraffic. XM satellite service is available only to those in the 48 contiguous USA and DC. siriusxm.com for details.

GMC CERTIFIED SERVICE

Certified Service have the expertise to care for all of it.

A NOTE ON CHILD SAFETY Always use safety belts and the correct child restraint for your child's age and size, even with air bags. Even in vehicles equipped with the Passenger Sensing System, children are safer when properly secured in a rear seat in the appropriate infant, child or booster seat. Never place a rear-facing infant restraint in the front seat of any vehicle equipped with an active frontal air bag. See the Owner's Manual and child safety seat instructions for more safety information.

#### ADDITIONAL NOTES

IMPORTANT WORDS ABOUT THIS CATALOG We have tried to make this catalog comprehensive and factual. We reserve the right, however, to TRAVEL BENEFITS AND ROADSIDE ASSISTANCE Available around the clock: trip routing service, a program for reimbursement for trip make changes at any time, without notice, in prices, colors, materials, equipment, specifications, models and availability. Specifications, are approximates based upon design and engineering drawings and prototypes and laboratory tests. Your vehicle may differ due to variations in manufacture and equipment. Since some information may have been updated since the time of printing, please check with your GMC dealer for complete details. GMC reserves the right to lengthen or shorten the model year for any product for any reason, or to start and end model years at different times. All competitive claims are based on GM Large Pickup segment and the latest information available at the time of printing.

FLEET ORDERS Some standard content may be deleted with fleet orders. See dealer for details.

ENGINES GMC products are equipped with engines produced by GM Powertrain or other suppliers to GM worldwide. The engines in GMC products may also be used in other GM makes and models.

AN IMPORTANT NOTE ABOUT ALTERATIONS AND WARRANTIES Installations or alterations to the original equipment vehicle (or chassis) as distributed by General Motors are not covered by the General Motors New-Vehicle Limited Warranty. The special body company, assembler, equipment installer or upfitter is solely responsible for warranties on the body or equipment and any alterations (or any effect of the alterations) to any of the parts, components, systems or assemblies installed by GM. General Motors is not responsible for the safety or quality of design features, materials or workmanship of any alterations by such suppliers.

NEW-VEHICLE LIMITED WARRANTY All GMC light-duty vehicles come with a fully transferable, no-deductible 5-year/100,000-mile (whichever comes first) Powertrain Limited Warranty. GM vehicles registered in the U.S.A. are also covered for 3 years or 36,000 miles (whichever comes first). Coverage includes tires and towing to your nearest GMC dealership. Repairs will be made to correct any vehicle defect and most

ASSEMBLY GMC vehicles and their components are assembled or produced by different operating units of General Motors, its subsidiaries or suppliers to GM worldwide. We sometimes find it necessary to produce GMC vehicles with different or differently sourced components than originally scheduled. Since some options may be unavailable when your vehicle is assembled, we suggest that you verify that your vehicle includes the equipment you ordered or, if there are changes, that they are acceptable to you.

GMCARDMEMBERSERVICES.COM Did you know about the family of reward credit cards that can help you get a great deal on a new GM car, light-duty truck, SUV or crossover? With a GM reward card, you accrue earnings on every credit card purchase to use toward the purchase or lease of an eligible new GM vehicle. With three cards to choose from, you're sure to find one that suits you.

<sup>1</sup>If you subscribe after your trial period, subscriptions are continuous until you call SiriusXM to cancel. See SiriusXM Customer Agreement for complete terms at siriusxm.com. Other fees and taxes will apply. All fees and programming subject to change. For more information about

©2013 General Motors. All rights reserved. GM, the GM logo, GMC, the slogans, emblems, vehicle model names, vehicle body designs and other marks appearing in this catalog are the trademarks and/or service marks of General Motors, its subsidiaries, affiliates or licensors. Bose is a To help your Sierra live up to its performance promise, GMC Certified Service – found exclusively at registered trademark of the Bose Corporation. iPod and iPhone are registered trademarks of Apple, Inc. Facebook is a registered trademark of our GMC dealer – is there. With all the engineering excellence in Sierra, GM-trained technicians Facebook, Inc. Twitter is a registered trademark of Twitter, Inc. YouTube is a registered trademark of Google, Inc. SiriusXM is a registered trademark of SiriusXM Satellite Radio.










# PROFESSIONAL GRADE DELIVERS A NEW STANDARD

THE ALL-NEW 2014 SIERF







ONE HUNDRED YEARS of continuous innovation results from a steadfast refusal to engineer anything less than Professional Grade trucks. From the very beginning, GMC has been dedicated to the highest standards of design and engineering. That's why we've taken refinement, performance and ingenuity to a whole new level to create a truck that is precision-crafted like no other in the world-introducing the re-engineered 2014 GMC Sierra.

## 2014 GMC SIERRA. Like you, the new Sierra turns obstacles in

constantly making easy work of your hardest jobs. Enter the cabin and you'll find it as accommodating as it is supportive. Out on the road, you'll be rewarded with a system of engine technologies that produces robust power with ruthless efficiency. Even the cargo box is redesigned to make it easier to use and more versatile. Surrounding everything is a body engineered to direct and manage airflow. All together, this makes the new Sierra the truck you've always needed. Conveniently, it also makes it the one you've always wanted.

## INTERIOR

- 4 CABIN DESIGN
- 6 COMMAND CENTER
- 8 DRIVER TECHNOLOGIES

## EXTERIOR

- 10 FORM & FUNCTION
- 12 SMART SOLUTIONS
- 14 STRUCTURAL INTEGRITY

## PERFORMANCE

16 ENGINE TECHNOLOGIES18 HANDLING DYNAMICS20 SUSPENSION SYSTEMS

#### DETAILS

- 22 WHEELS
- 23 COLOR & TRIM
- 24 ACCESSORIES
- 29 EQUIPMENT OPTIONS

EMI

ALL PROPERTY

## INTERIOR YOU WON'T HEAR A QUIETER PICKUP.

When you're always pushing the limits of what's possible, you relish breaking through new barriers. That's exactly what we've accomplished with Sierra, achieving new standards for just how quiet a truck can be. You won't experience a quieter full-size pickup, thanks to the seamless integration of engineering and design details such as exterior aerodynamics, triple door seals, sound-absorbing materials and engine exhaust valving. Climb into Sierra and your desire for comfort is immediately met by new highly supportive seats, while premium materials like available leather-appointed seating and real aluminum trim surround you in purposeful style. You'll also find convenient and generous storage options so everything is at your fingertips.

## A COMFORTABLY QUIET INTERIOR, ESPECIALLY WHEN CONDITIONS ARE ANYTHING BUT.



up to everyday wear and tear.



for truck interiors means SLE and SLT models surround without its comforts. That's why the seats in Sierra may be your mobile office. GMC designers kept that get into. But now, we've improved rear-seat comfort you with attractive, durable materials. On select models, feature a new sculpted design and also provide in mind when constructing the new available center and access by adding nearly 2 inches of leg room the instrument panel provides a new premium, lasting comfort with dual-firmness foam. This helps floor console. It's been designed to help maximize on Crew Cabs. Getting in and out of the rear seat soft-touch feel, real aluminum trim and contrasting ensure they retain their shape over time, reducing space. Movable cupholders provide flexibility, and of the Double Cab is also easier in tight places, stitching that gives the interior an overall contempo- driver and passenger fatigue. The seats are also two cavernous storage bins offer enough room to thanks to new forward-hinged rear doors. On both rary and finished appearance. Purposeful design also smart, thanks to the new available Driver Alert accommodate your hanging files. You'll also appre-models, the rear doors are bigger to provide easy means crafting door trim panels that look good and Package. The driver's seat vibrates depending on ciate the convenience of easy "grab and go" storage entry to and exit from the second row. This was are made from a material that is reinforced to stand inputs from the Forward Collision Alert and Lane pockets integrated into the doors so everything accomplished without enlarging the cabin, but by Departure Warning. See page 9 to learn more.

you need is at your fingertips.



PREMIUM MATERIALS Setting a design standard COMFORTABLE SEATS Hard work shouldn't be GENEROUS STORAGE We understand that Sierra EASIER ACCESS Sierra has always been easy to cleverly using the existing space.

SIERRA 1500 CREW CAB SLT IN JET BLACK shown with available equipm





# A COMMAND CENTER THAT ACTUALLY COMMANDS YOUR ATTENTION.

GMC design has a decidedly practical side evidenced by the all-new instrument panel. It's arranged to put controls where they're more visible and easily accessible. In fact, all knobs and buttons are larger to accommodate gloved hands, while gauges are easier to read and LED back-lit. Opt for the available bucket seats with center console and never be far from a convenient power supply: five USB ports,<sup>1</sup> four auxiliary power outlets and a new available 110-volt outlet keep first- and secondrow passengers connected and powered up. Plus, there's a spot designed specifically for cell phone storage.

<sup>1</sup>Not compatible with all devices.

 $R^{2}$ 

2.0

12:00

**UTN** 

## AN INSTRUMENT PANEL DESIGNED WITH THE BELIEF THAT A CRAFTSMAN IS ONLY AS GOOD AS HIS TOOLS.



PERSONALIZED ENTERTAINMENT Sierra offers the new available GMC 8-inch diagonal Color Touch Radio with IntelliLink! Featuring a full-color screen, IntelliLink also adds hands-free voice-activated control of your communication and entertainment selections. Stream Pandora<sup>®</sup> internet radio<sup>2</sup> large screen also serves as your monitor for the available Rear-Vision through your smartphone or sync your MP3 music library. My Media connects media libraries from multiple devices in the truck. Customizable Favorites lets you save albums, songs, artists, destinations and contacts. You can even store frequently used phone contacts for quick access.



VOICE AND TOUCH-SCREEN NAVIGATION In response to your natural-speech voice or touch commands, Sierra's available Navigation System<sup>3</sup> displays 2-D or 3-D map graphics on the 8-inch diagonal centermounted screen. NavTraffic (with 3-month trial of SiriusXM<sup>4</sup>) incorporates real-time traffic and road conditions into the screen, directing you toward the most efficient route to avoid congestion. Voice commands allow you to input your current destinations or recall stored media. The Camera System that helps when you're backing up or hitching a trailer. LEARN MORE ABOUT SIERRA'S REAR-VISION CAMERA AT GMC.COM/VISION



a call, adjust volume with voice commands and listen to your call through the audio system using steering-wheel-mounted controls. You can also play audio devices using other available steering-wheel controls.

SAFETY ALERT TECHNOLOGIES The best way to handle a collision is to avoid it. That's why Sierra is the first full-size pickup to offer the new available Driver Alert Package. Forward Collision Alert (FCA) warns you when you're rapidly approaching another vehicle and it appears a collision is imminent. Lane Departure Warning (LDW) alerts you if you wander from your lane without using your turn signal. Both provide a visual alert and allow you to choose from additional audible signals, or the new Safety Alert Driver Seat uses vibrations to warn you. With LDW, either the left or right side of the driver's seat vibrates depending on the direction of the lane drift, while FCA signals both sides of the seat to vibrate.



STEERING-WHEEL-MOUNTED CONTROLS Keeping your eyes on the road, you DRIVER INFORMATION CENTER To make important information easy to comprehend at a glance, GMC designers created a new can activate available Bluetooth 🗉 phone controls with your fingertips. The system available 4.2-inch diagonal color Driver Information Center (DIC) with improved gauge placement. Even certain radio information simply links your compatible Bluetooth device to Sierra's audio system. Start can now be displayed in the DIC. The DIC's menu can be navigated with steering-wheel controls. Driver alerts are also clearly displayed. WATCH SIERRA'S NEW SAFETY TECHNOLOGIES COME TO LIFE AT GMC.COM/CONFIDENCE

<sup>1</sup>Full functionality requires compatible Bluetooth and smartphone. Some devices require USB connectivity. <sup>2</sup>Data plan rates apply. <sup>3</sup>Map coverage available in the United States, U.S. Virgin Islands, Puerto Rico and Canada. 4 If you subscribe after your trial period, subscriptions are continuous until you call SiriusXM to cancel. See SiriusXM Customer Agreement for complete terms at siriusxm.com. Other fees and taxes will apply. All fees and programming subject to change. For more information about NavTraffic, visit siriusxm.com/navtraffic. XM satellite service and manage most search functions from compatible and connected media is available only to those in the 48 contiguous USA and DC. <sup>6</sup>Go to grototal connect.com to find out which phones are compatible with the vehicle.

## EXTERIOR MAKING A POWERFUL STATEMENT.

From drawing board to reality, GMC designers have given new meaning to what Professional Grade looks like. The challenge was to evolve Sierra's already classically strong character into a look powerful enough to be worthy of an all-new Sierra. From a new three-dimensional grille, bold, sculpted lines race up the rake of the windshield and around the wheel wells, wrapping Sierra's advanced engineering in a body that's equally purposeful and precise. Its refined aerodynamics help reduce wind noise and increase fuel efficiency.<sup>1</sup> Sierra comes ready, willing and able with solutions for any challenge; even the cargo box is designed to help you work smarter. The new Sierra turns a job worth doing into one worth doing well.

## POPULAR WISDOM SAYS YOU CAN'T JUDGE A BOOK BY ITS COVER. WE SAY GO RIGHT AHEAD.

STYLING WITH A PURPOSE The styling of the new Sierra was crafted with the purpose of ENGINEERED AIRFLOW Managing and optimizing airflow to put it to work for your a clever job of managing airflow.

SIGNATURE LIGHTING In a GMC pickup first, Sierra introduces a new projector-beam headlamp fully integrated into the grille surround. The headlamps create a bold, distinctive appearance, further enhanced with available LED signature lighting (standard on SLT).

commanding plenty of attention. This is accomplished with strong, muscular lines and benefit is an achievement shared by GMC engineers and designers. The new dimensional distinctive curves. Even the way the wheel arch moldings are tightly integrated into the fend- grille captures a larger portion of air to help cool the engine. Now, only air necessary for cooling ers helps protect the finish against chipping from stones and debris. The design also does is directed into the engine compartment, while the rest flows smoothly around the truck. Sierra's sculpted styling also serves the purpose of reducing wind noise to create a quieter cabin. The resulting lower drag coefficient also enhances Sierra's fuel efficiency.<sup>1</sup>

> AEROSPAT Air deflectors are now located in front of the rear tires to direct air around the wheel openings to help reduce turbulence and drag. The result is a more efficient driving experience.

SIERRA 1500 DOUBLE CAB WITH AVAILABLE ALL-TERRAIN PACKAGE IN QUICKSILVER METALLIC shown with available equipment.

PA estimate

DESIGNED TO THROW AIR A CURVE.

## A TRUCK SMART ENOUGH TO MANAGE YOUR CARGO FOR YOU.

You already work hard. The 2014 Sierra helps you work smarter by solving everyday cargo challenges. The addition of the new available 6.6-foot cargo box on Crew Cab now gives you a choice of hauling options. Getting to the cargo box is now easier with the new available EZ-Lift and Lower Tailgate. A torsion bar reduces effort to raise the tailgate, and a rotary damper allows for gradual lowering when opening it. To help reduce turbulence, a rear spoiler is integrated into the top of the tailgate. But in true GMC fashion, we didn't stop there.

ALANAS





WE'VE REMADE THE BOX In the new Sierra, easy-to-use cargo solutions are fully integrated to anticipate your needs long before you do. It starts with simple, yet all-too-important elements like rail protectors at the top of the box and the tailgate to help prevent damage load after load.







MOVABLE TIE-DOWN HOOKS Four new patented, loadbearing upper tie-down hooks are standard. Rated at 250 pounds each, they can be repositioned in several places around the box depending on the cargo being secured.

CORNERSTEP REAR BUMPER Integrated into the corners on most models, these new bumper steps make it easy to access the cargo box. The deep tread of the step is designed to accommodate large steel-toed boots.

## MEET THE NEW FACE OF PROFESSIONAL GRADE.

SIERRA ALL-TERRAIN To keep going even when the pavement ends, Sierra, with the available All-Terrain Package, includes the Z71 Off-Road Suspension, Hill Descent Control and adds off-road jounce bumpers, a high-capacity air cleaner, underbody shield protection and Rancho® Tenneco® shocks. Further enhancing its unique appearance are a body-colored grille and bumpers, 18" chrome aluminum wheels and a carbon-fiber-inspired interior.

SIERRA 1500 DOUBLE CAB SLT WITH AVAILABLE ALL-TERRAIN PACKAGE IN QUICKSILVER METALLIC shown with available equipmer



**CARRY A TON. COMFORTABLY.** The 2014 Sierra is strong, thanks to meticulous attention to detail throughout its body structure. It's strong enough to produce a new maximum payload of more than one ton,<sup>1</sup> as well as a best-in-class trailer weight rating of up to 11,500 lbs.<sup>2</sup> Providing the ultimate support is a hydroformed, boxed, high-strength steel frame. Connecting the body to the frame are new shear and redesigned hydraulic body mounts.

They work together to help manage side-to-side and up-and-down vibrations. You'll enjoy improved comfort and a smoother, quieter ride.

<sup>1</sup>Maximum payload capacity includes weight of driver, passengers, optional equipment and cargo. <sup>2</sup>Requires Sierra Double Cab 2WD with 5.3L EcoTec3 engine and Max Trailering Package. Available late summer. Maximum trailer weight ratings are calculated assuming a base vehicle, except for any option(s) necessary to achieve the rating, plus driver. The weight of other optional equipment, passengers and cargo will reduce the maximum trailer weight your vehicle can tow.

## PERFORMANCE THE BEST FUEL ECONOMY OF ANY V-8 PICKUP, AND EVEN SOME V-6s.

The all-new Sierra EcoTec3 engine family features GMC's latest technologies: Direct Injection (DI), Active Fuel Management (AFM) and continuously Variable Valve Timing (VVT) to deliver power when needed and fuel efficiency<sup>1</sup> when less power is called for. No other competitive pickup offers these standard technologies in all its engines. Over 100 patents result in engines (4.3L V-6, 5.3L V-8 and 6.2L V-8) that overachieve in performance and efficiency. In fact, the available 5.3L V-8 generates 355 hp, 383 lb-ft of torque and 23 mpg hwy,<sup>1</sup> giving it the best V-8 pickup fuel economy. Additional innovations include Deceleration Fuel Cutoff, which automatically shuts off fuel when you lift off the accelerator, and Jet-Spray Piston Cooling that injects pressurized oil under the pistons and on cylinder walls for reduced piston temperature to help maximize power. Translating all of Sierra's power and torque is our proven electronically controlled Hydra-Matic 6-speed automatic transmission.

## EcoTec3 = MORE POWER WITH LESS ENERGY, THAT'S OUR BIG BANG THEORY.

combustion, all engines benefit from DI technology. The system moves AFM optimizes fuel efficiency<sup>1</sup> by activating or deactivating cylinders driving and bold power for open-road passing or trailering, all Sierra the fuel closer to the ignition point in the engine-the combustion (two on the V-6 and four on the V-8). Under high-demand conditions, engines feature continuously VVT. It monitors and adjusts valve open chamber. By injecting fuel at over 2000 psi, the air and fuel mix more such as at high speeds or when loads demand more power, the and close points for near-peak levels of torque across the entire range of completely. This helps the charge to burn fast for crisp throttle response valve's switching mechanism is depressurized, re-engaging the cylinder engine speeds. A unique dual-equal phaser adjusts the camshaft timing and maximized combustion efficiency at cruising speeds.

and restoring full power—without you ever noticing the transition.

DIRECT INJECTION For precise fuel distribution and fast, efficient ACTIVE FUEL MANAGEMENT By sensing load and demand, VARIABLE VALVE TIMING For responsiveness in low-speed city for both intake and exhaust valves.







INSTANTANEOUS RESPONSE Electronic Throttle Control plays a key role in optimizing DI, AFM and VVT. A sensor measures pedal position, signaling the throttle to open at the precise rate and angle.

5.3L V-8 EcoTec3

KEEPS ITS COOL A new composite intake manifold reduces mass and helps thermally isolate air from under-hood heat. This improves volumetric efficiency (power and torque) during hot conditions.

and the owner where the party is not

PERFORMANCE HARMONY The new plenum design delivers the precise balance of power and torque. Manifold geometry was analyzed to develop robust combustion for maximum performance.

> NEW BLOCK ON THE BLOCK EcoTec3 engines utilize a deep-skirt block, enhanced cooling and newly designed cylinder heads. An engine-driven high-pressure fuel pump optimizes Direct Injection for outstanding performance and efficiency.

# RIDE. HANDLED.

ONE WITH THE ROAD This is where every single aerodynamic, power, torque and handling innovation engineered into Sierra meets the pavement. That's why new half-inchwider 17-, 18- and 20-inch wheels provide greater on-center feel and crisper control during subtle steering movements.

MAINTAINING CONTROL StabiliTrak, an electronic stability control system, helps improve stability by detecting and reducing traction loss. It senses when Sierra is not responding to steering inputs, adjusting engine speed and applying brake pressure to any individual wheel to help maintain directional control. For rollover mitigation, StabiliTrak anticipates a vehicle "tip up" situation, rapidly braking te help reduce lateral forces and the likelihood of a rollover. set sitenake statiutry control. system in Action AT EMC. COM/STABILITRAK



HILL DESCENT CONTROL Activated by pushing a button within easy reach on the instrument panel, Hill Descent Control, included on Z71 models, uses antilock braking to provide a smooth and controlled hill descent in rough terrain without you having to touch the brake pedal.



HILL START ASSIST Sensors automatically detect when Sierra is on a 5 percent grade or more. It holds the brakes for up to 1.5 seconds or until the accelerator is pressed, preventing rollback. It is most effective when trailering, giving you time to switch from the brake to the accelerator without rolling.

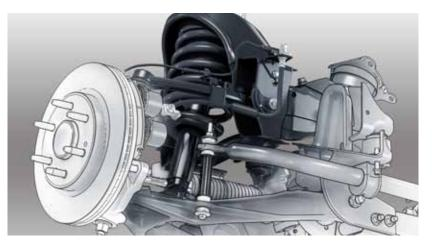


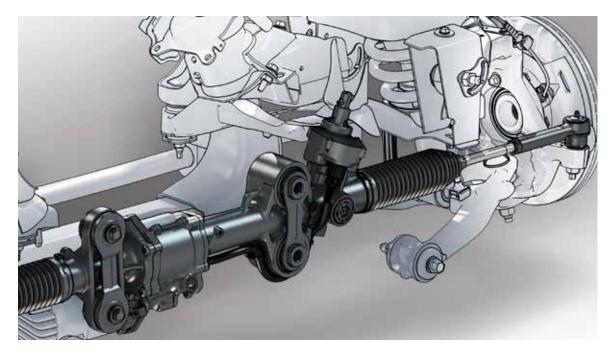
TOW/HAUL MODE To give you even more power to accelerate when trailering or hauling heavy loads, Tow/Haul mode raises transmission upshift points. This feature also helps you slow Sierra by raising downshift points, which use engine compression to slow your Sierra instead of merely braking.



TRAILER BRAKE CONTROLLER For fingertip control and easy monitoring of your trailer brakes, Sierra offers an available integrated trailer brake controller. Now conveniently located to the left of the steering wheel, it even displays the level of brake force or "gain" in the Driver Information Center. CORROSION-RESISTANT DURALIFE™ BRAKE ROTORS To reinvent the brake rotor, GMC engineers used Ferritic Nitro-Carburizing (FNC) technology, which can double rotor life. FNC is a patented GM-exclusive corrosion protection process designed to prolong rotor life by hardening the rotor surface. It provides protection against rust to help prevent steeringwheel shudder when applying the brakes.

PRECISION MOVEMENT A Sierra is crafted from thousands of components, yet their sheer brilliance comes from how they seamlessly work in unison. Precise integration of tires, wheels, chassis, suspension, steering, braking and axles helps provide greater command and control of your Sierra. For the all-new Sierra, the challenge was far from simple. Engineers were asked to reduce weight to transfer increased engine output to the road and build upon Sierra's already impressive ride and handling qualities, all without diminishing its legendary power, capability and durability. The successful result epitomizes the GMC philosophy that just being good enough is never enough-there are always new goals to overachieve. COIL-OVER-SHOCK FRONT SUSPENSION This fully independent system is precisely tuned for improved handling. The front shock module has been enhanced to increase road isolation in response to even smaller vibration inputs. A thicker spring isolator and a higher spring rate produce a more controlled ride. The new 34-millimeter hollow stabilizer bar reduces weight without sacrificing vehicle stability.







DISTRIBUTION OF POWER Sierra's increased horsepower and torque call for an enhanced way to transmit that power to the pavement. That's why the rear axle features a larger (9.5-inch) ring gear on the V-8s, and the redesigned rear axles are now stronger and beefier to handle the increased power capacity. This robust axle design also provides improved durability.

ELECTRIC RACK-AND-PINION STEERING The new electric variable assist power rack-and-pinion steering system on Sierra improves fuel efficiency<sup>1</sup> versus engine-powered systems. The variable assist is tuned to provide less assist at highway speeds for a solid on-center feel, and more assist for less steering effort when you're maneuvering in tight spaces.

## DETAILS NOW IT'S PERSONAL.

At GMC, our engineers and designers put all of their ingenuity into crafting the most advanced Sierra ever. Now it's your turn to pick the exterior and interior colors, premium materials and wheel style you like most. You can also select the Professional Grade accessories that will help personalize Sierra just the way you like it. And discover how more than 6 million drivers stay safe, connected and heading in the right direction with OnStar<sup>1</sup> (with service standard for 6 months). SET YOUR SIERRA APART. A selection of stylish GMC wheels in a range of sizes is available to help tailor Sierra to your personal style.

1 17" Painted steel • RD6 Standard: **Sierra** 

17" Stainless-steel clad • RD7
 Available: Sierra with Sierra
 Appearance Package only

3 17" Bright machined • Q5W Standard: SLE

18" Bright machined • UHN Available: SLE with Z71 Off-Road Suspension Package or Max Trailering Package only

20" Chrome aluminum • NZM Available: SLT and SLT with Z71 Off-Road Suspension Package or Max Trailering Package

18" Polished aluminum • RCW Standard: SLT and SLT with Z71 Off-Road Suspension Package or Max Trailering Package

7 20" Ultra-bright machined • RD3 Available: SLE and SLE with 271 Off-Road Suspension Package or Max Trailering Package

18" Chrome aluminum • RT5 Standard: SLE and SLT with All-Terrain Package


 20" Ultra-bright machined aluminum with Dark Argent painted accents • NZH Available: SLE and SLT with All-Terrain Package



See your GMC dealer for more wheel details.



#### INTERIOR MATERIALS



#### EXTERIOR COLORS



LORS A	ND SEATING SUR	FACES					ALL-TERRA	IN PACKAGE -	
/ Vinyl	Jet Black/ Dark Ash Leather- Appointed	Jet Black/ Dark Ash Perforated Leather-Appointed	Cocoa/ Dune Cloth	Cocoa/ Dune Leather- Appointed	Cocoa/ Dune Perforated Leather-Appointed	Dark Aluminum	Off-Road Carbon Accent	Jet Black/ Jet Black Cloth	Jet Black/ Jet Black Leather- Appointed with Cobalt Red Accents
)	_	_	_	_	_	_	_	_	
_	_	_	•	_	_	•	•	•	_
_	•	0	_	•	0	•	•	_	•

NOTE: SLE and SLT are offered in 3 standard seating color choices. Included with Cocoa/Dune interior color only. Included with Jet Black and Jet Black/Dark Ash interior color only.



Summit White







<sup>3</sup>Not available with All-Terrain Package. See your GMC dealer for more exterior color details.
<sup>4</sup>Not available with Sierra trim. Additional charge, premium paint.

For more information, see gmc.com/2014sierra.

**ACCESSORIES** Engineered to the same Professional Grade standards as your Sierra, GMC Accessories range from functional enhancements like

assist steps and bed management systems to stylish wheels and accents.

SOFT TONNEAU COVER A roll-up soft folding tonneau with integrated crossbows shields cargo and allows full access to the bed. The cover also helps protect the bed itself from debris and harsh weather conditions. ASSIST STEPS Make it easier to get in and out of your truck with these stylish steps. The 6-inch oval are aluminum and the 4-inch round are stainless steel. Both are rust-resistant and available in either chrome or black powder coat. <sup>3</sup> 22" ACCESSORY WHEELS Stand out from the crowd with these factory-engineered and -approved wheels from GMC Accessories.<sup>1</sup> All wheels feature a brilliant, durable finish and are available with matching lugs and GMC logo center caps.

3

4

• CHROME RECOVERY HOOKS Add functionality and enhance the appearance of your Sierra with chrome Recovery Hooks. These front hooks are for vehicle recovery only. For more information, see your GMC Owner's Manual. ACCESSORY WHEELS<sup>1</sup> To lend your own personal look to Sierra, choose from a range of wheels in a variety of finishes and styles.



<sup>1</sup>Use only GM-approved tire and wheel combinations. Unapproved combinations may change the vehicle's performance characteristics. For approved tire and wheel combinations and other important information, go to gmaccessorieszone.com or see your GMC dealer for details.



CHROME FUEL DOOR Add a distinct personality to the exterior of your Sierra with this stylish dealerinstalled chrome fuel door.



CHROME TAILGATE HANDLE To help distinguish your Sierra, this good-looking chrome tailgate handle helps set off the tailgate.



CHROME EXHAUST TIPS These polished exhaust tips add a sporty appearance to your Sierra and feature the GMC logo.



ALL-WEATHER FLOOR MATS Be prepared for all conditions with these premium all-weather floor mats. Their deep-ribbed pattern collects debris.

## ONSTAR

The level of convenience and safety provided by the various features available through OnStar<sup>1</sup> offers powerfully simple connectivity and peace of mind. To place this capability at your fingertips, Sierra is available with a 6-month trial subscription to the OnStar Directions & Connections Plan. This plan includes:



 $\texttt{COMMUNICATIONS} \bullet \texttt{OnStar RemoteLink Mobile App}^2 \bullet \texttt{Hands-}$ 

Free Calling with voice-activated dialing

**DIAGNOSTICS** • OnStar Vehicle Diagnostics

NAVIGATION • OnStar eNAV with MapQuest.com • Turn-By-Turn Navigation • Destination Download

**CONFIDENCE** • Stolen Vehicle Assistance • Roadside Assistance

• Remote Door Unlock • Remote Horn and Lights • Crisis Assist

• Emergency Services Link • Automatic Crash Response

<sup>™</sup>Visit onstar.com for coverage map, details and system limitations. OnStar acts as a link to existing emergency service providers. Services vary with model and conditions. <sup>A</sup>Available on select iPhone.<sup>®</sup> Android<sup>™</sup> and BlackBerry<sup>®</sup> devices. Services vary by phone, vehicle and conditions. Requires active OnStar subscription.

# SIERRA SPECIFICATIONS

DIMENSIONS <sup>3</sup>			
CARGODIMENSIONS	SHORT BOX	STANDARD BOX	LONG BOX
Cargo Volume	53.4 cu. ft.	61.0 cu. ft.	76.3 cu. ft.
Inside Width at Floor	51.0"	51.0"	51.0"
Box Length at Floor	69.3"	78.9"	97.8"
EXTERIOR DIMENSIONS	REGULAR CAB	DOUBLE CAB	CREW CAB
Height	73.5"-74.1"	73.9"	73.7"-73.9"
Overall Length			
Short Box	-	_	229.5"
Standard Box	205.0"	229.5"	239.0"
Long Box	223.9"	-	-
WHEELBASE	REGULAR CAB	DOUBLE CAB	CREW CAB
Short Box	-	_	143.5"
Standard Box	119.0"	143.5"	153.0"
Long Box	133.0"	-	-

STANDARD TECHNICAL DATA		
Series / Drive Type	1500/2WD	1500 / 4WD
BRAKES		
All models: Power 4-wheel antilock braking system	Front disc/rear disc (w/Duralife rotors)	Front disc/rear disc (w/Duralife rotors)
STEERING	Electric power rack-and- pinion with variable assist	Electric power rack-and- pinion with variable assist
FUEL TANK CAPACITY	26.0/26.0/	26.0/26.0/
(Approx. gals.: Short/Standard/Long Box)	34.0	34.0
ALTERNATOR (amps)	150	150
GVWR <sup>4</sup> (Gross Vehicle Weight Rating, Ibs)		
Regular Cab	6500-6800	6700-7000
Double Cab	6900-7200	7100-7200
Crew Cab	6900-7200	7100-7200

#### SIERRA 1500 SPECIFICATIONS

#### ENGINES

LINGINES			
	EcoTec3 4.3L V-6 VVT DI AFM/FlexFuel Aluminum Block (LV3)	EcoTec3 5.3L V-8 VVT DI AFM/FlexFuel Aluminum Block (L83)	EcoTec3 6.2L V-8 VVT DI AFM Aluminum Block (L86)
CAPACITY	4.3 liters (262 cu. in.)	5.3 liters (325 cu. in.)	6.2 liters (376 cu. in.)
SAE NET HORSEPOWER @ RPM	285@5300 355@5600 87 octane gasoline 380@5600 E85		NOTE: The 6.2L engine as well as its specifications will be available this fal Please see your GMC dealer for more information.
SAE NET TORQUE @ RPM (LB-FT)	305@3900	383@4100 87 octane gasoline 416@4100 E85	
ENGINE / MODEL AVAILABILITY Regular Cab, Standard Box	•	0	_
Regular Cab, Long Box	•	0	-
Double Cab, Standard Box	•	0	0
Crew Cab, Short Box	•	0	0
Crew Cab, Standard Box	•	0	0
FUEL ECONOMY (city/hwy mpg)			
2WD (EPA-est.)	EPA estimates not yet available.	16/23	EPA estimates not yet available.
4WD (EPA-est.)	EPA estimates not yet available.	16/22	EPA estimates not yet available.
TRANSMISSION	1500: Electronically controlled 6-speed automatic	; transmission with overdrive, electronic engine grade braking and Tow/	'Haul mode

#### SIERRA 1500 SUSPENSIONS<sup>6</sup>

#### FRONT SUSPENSION COIL-OVER-SHOCK

FRONT AXLE/SPRING CAPACITY (Ibs)	<b>2WD</b> (Short/Standard/Long Box)	4WD
Regular Cab	- /3200/3300	-/3950/3950
Double Cab	-/3600/-	-/3950/-
Crew Cab	3650/3650/-	3950/3950/-

#### REAR SUSPENSION SEMI-ELLIPTICAL 2-STAGE MULTILEAF SPRINGS

2WD	4WD
(Short/Standard/Long Box)	
-/3800/3950	-/3850/3950
-/3950/-	-/3950/-
- /4100/-	-/4100/-
3950/3950/-	3950/3950/-
4100/4100/-	4100/4100/-
	(Short/Standard/Long Box) - /3800/3950 - /3950/ - - /4100/ - 3950/3950/ -

<sup>3</sup>Cargo and load capacity limited by weight and distribution. <sup>4</sup>When properly equipped: includes weight of vehicle, passengers, cargo and equipment. <sup>5</sup>Capacities and weight ratings are dependent on model, engine, transmission and GVWR combinations. See your GMC dealer for details. <sup>6</sup>Late availability. See your GMC dealer for more details.

# FEATURES AND SPECIFICATIONS continued

Model	Engine	Axle Ratio	Max Payload <sup>1</sup>	Max Conventional Trailering <sup>2</sup>
Regular Cab Standard Box	4.3L	3.23	2088	6400
2WD	5.3L	3.08	2072	7300
	5.3L	3.42	2072	9300
Regular Cab Standard Box	4.3L	3.42	2088	7200
4WD	5.3L	3.08	2068	7100
	5.3L	3.42	2068	9100
Regular Cab Long Box	4.3L	3.23	2108	6300
2WD	5.3L	3.08	2102	7200
	5.3L	3.42	2102	10,200
Regular Cab Long Box	4.3L	3.42	2059	7000
4WD	5.3L	3.08	2053	6900
	5.3L	3.42	2053	9900
	4.3L	3.23	2015	6000
Double Cab Standard Box 2WD	5.3L	3.08	2012	6900
	5.3L	3.42	2012	9900
	5.3L	3.73 <sup>3</sup>	2101 <sup>3</sup>	11,500 <sup>3</sup>
Double Cab Standard Box	4.3L	3.42	1971	6700
4WD	5.3L	3.08	1974	6600
	5.3L	3.42	1974	9600
	5.3L	3.73 <sup>3</sup>	1866 <sup>3</sup>	11,200 <sup>3</sup>
Crew Cab Short Box	4.3L	3.23	1933	5900
2WD	5.3L	3.08	1933	6800
	5.3L	3.42	1933	9800
	5.3L	3.73 <sup>3</sup>	2007 <sup>3</sup>	11,400 <sup>3</sup>
Crew Cab Short Box	4.3L	3.42	1936	6700
4WD	5.3L	3.08	1957	6600
	5.3L	3.42	1957	9600
	5.3L	3.73°	1830°	11,200 <sup>3</sup>

Model	Engine	Axle Ratio	Max Payload <sup>1</sup>	Max Conventional Trailering <sup>2</sup>
Crew Cab Standard Box	4.3L	3.23	1875	5800
2WD	5.3L	3.08	1871	6700
	5.3L	3.42	1871	9700
	5.3L	3.73 <sup>3</sup>	1947 <sup>3</sup>	11,300°
Crew Cab Standard Box	4.3L	3.42	1878	6600
4WD	5.3L	3.08	1883	6500
	5.3L	3.42	1883	9500
	5.3L	3.73 <sup>3</sup>	1751 <sup>3</sup>	11,100 <sup>3</sup>

#### SIERRA AXLE RATINGS AND PLOW WEIGHTS

FRONT GROSS AXLE WEIGHT RATING (FGAWR) WITH SNOW PLOW PREP PACKAGE (4WD MODELS ONLY)

BODY	ENGINE	ENGINE TYPE	1500	
Regular Cab	4.3L	Gas	3950	
	5.3L	Gas	3950	
MAXIMUM PLOW WEIGH	TS (4WD MODELS ONLY)			
MAXIMUM PLOW WEIGH	rs (4WD MODELS ONLY)			
	IS (4WD MODELS ONLY) ENGINE	ENGINE TYPE	1500	
MAXIMUM PLOW WEIGH BODY Regular Cab		ENGINE TYPE Gas	<b>1500</b> 40/500 <sup>4</sup>	

<sup>1</sup>Maximum payload capacity includes weight of driver, passengers, optional equipment and cargo. <sup>2</sup>Maximum trailer weight ratings are calculated assuming a base vehicle, except for any option[8] necessary to achieve the rating, plus driver. The weight of other optional equipment, passengers and cargo will reduce the maximum trailer weight your vehicle can tow. See your GMC dealer for additional details. <sup>3</sup>Requires Max Trailering Package. Late availability. <sup>4</sup>100/xxx=100 lbs maximum of permanently attached snow plow mounting hardware/xxx lbs maximum of removable snow plow blade and blade hardware. Maximum plow weights based on a vehicle with average manufacturer option content and 150 lbs each for driver and one additional front-seat occupant. Additional equipment and occupants will reduce maximum plow weight. Rear compensating weight may be required to maintain front axle weight below 65% of total vehicle weight when equipped with snow plow. Consult your snow plow manufacturer for specific compensating weight recommendation.

TRIM LEVELS	SIERRA SLE SLT	TRIM LEVELS	SIERRA	SLT
MECHANICAL		SEATING		
AIR CLEANER High capacity. Included and only available with Z71 Off-Road Suspension Package. ALUMINIZED STAINLESS-STEEL MUFFLER AND TAILPIPE	- o c	SEATS Front 3-passenger cloth 40/20/40 split bench with driver and front-passenger manual recline, manual driver lumbar control and outboard head restraints. Includes center fold-down armrest with storage.	•	
BATTERY Heavy-duty maintenance-free with rundown protection and retained accessory power		Front 3-passenger vinyl 40/20/40 split bench with driver and front-passenger manual recline and outboard head restraints.	0	
BRAKES 4-wheel disc, 4-wheel antilock with Duralife rotors		Includes center fold-down armrest with storage.		
AUXILIARY EXTERNAL TRANSMISSION OIL COOLER Included and only available with 5.3L V-8 engine or Snow Plow Prep Package	0 0 •	Front 3-passenger cloth 40/20/40 split bench with driver and front-passenger manual recline and outboard head restraints. Includes center fold-down armrest and lockable storage compartment in lower seat cushion. Not available with All-Terrain Package.	-	• -
EATON® HEAVY-DUTY AUTOMATIC LOCKING REAR DIFFERENTIAL Standard on 4WD SLE models and included on 2WD models with Z71 Off-Road Suspension Package, Trailering Package or Max Trailering Package	0 • •	Front 3-passenger leather-appointed 40/20/40 split bench with heated seat cushions and seatbacks. Not available on Regular Cab models or with All-Terrain Package. Reguires Jet Black interior trim.	-	O –
ENGINE 4.3L V-6 EcoTec3 with aluminum block. Includes Active Fuel Management, Direct Injection, continuously Variable Valve Timing and FlexFuel capability.	• • -	Front 3-passenger leather-appointed 40/20/40 split bench with 10-way power seat adjusters. Includes power lumbar control, heated seat cushions and seatbacks, 2-position driver memory (does not apply to lumbar adjuster) and adjustable head restraints.	-	- •
5.3L V-8 EcoTec3 with aluminum block. Includes Active Fuel Management, Direct Injection, continuously Variable Valve Timing and FlexFuel capability.	00	Front cloth bucket seats with 10-way driver seat power adjuster, 6-way passenger seat power adjuster, heated seat cushions and seatbacks, adjustable head restraints, floor console and storage pockets. Included with available All-Terrain Package.	-	o –
6.2L V-8 EcoTec3 with aluminum block. Includes Active Fuel Management, Direct Injection and continuously Variable Valve Timing. Available this fall.	C	Front leather-appointed bucket seats with 10-way power seat adjusters including power lumbar control, heated seat cushions and seatbacks, 2-position driver memory (does not apply to lumbar adjuster), adjustable head restraints and floor console and	-	- O
STABILITRAK STABILITY CONTROL SYSTEM Includes Proactive Roll Avoidance, traction control, electronic trailer sway control and Hill Start Assist	• • •	storage pockets. Included with All-Terrain Package.		
Z71 OFF-ROAD SUSPENSION PACKAGE Includes monotube Rancho® shocks, Z71 chrome side emblems, high-capacity	- o c	Seat adjuster, driver 10-way power. Requires bench seat. Included with SLE Preferred Package and SLE Value Package.	-	
air cleaner, Hill Descent Control, underbody transfer case shield on 4WD models and recovery hooks on 2WD models. Included		Heated driver and front-passenger cloth seating. Requires SLE Preferred Package and cloth 40/20/40 split bench seat.	-	0 –
with available All-Terrain Package on SLE and SLT. On SLE, includes automatic locking rear differential on 2WD models. Also includes UHN 18" bright machined-aluminum wheels. This package is available with optional 20" wheels.		Heated and cooled perforated leather-appointed front bucket seats. Included with Driver Alert Package. Not available with All-Terrain Package.	-	- 0
TRAILERING PACKAGE Includes automatic locking rear differential on Sierra and 2WD SLE models, trailer hitch platform	00	Folding rear 3-passenger bench. Double Cab models only. Includes child seat top tether anchor.	•	
and integrated 7-pin and 4-pin connectors. On SLE Double and Crew Cab models, included when available All-Terrain Package, Max Trailering Package or SLE Value Package is ordered.		Folding rear 60/40 split 3-passenger bench. Includes child seat top tether anchor. Double and Crew Cab models only.	-	• •
MAX TRAILERING PACKAGE Includes 9.76" rear axle, 3.73 axle ratio, trailer brake controller, enhanced cooling radiator, revised shock tuning for increased control, heavier-duty rear springs and increased RGAWR to 4100 lbs. Late availability.	- o c	INTERIOR DETAILS		
On SLE, includes Trailering Package and locking rear differential on 2WD models. Also requires UHN 18" or RD3 20" aluminum		CLIMATE CONTROL Single-zone manual air conditioning	•	• -
wheels and 5.3L V-8 engine. Not available with Z71 Off-Road Suspension Package. On SLT, requires RCW 18" or NZM 20" aluminum wheels when ordered with 5.3L V-8 engine. Also requires NZM 20" aluminum wheels when ordered with 6.2L V-8 engine. Not available with Z71 Off-Road Suspension Package.		Dual-zone automatic climate control. On SLE, included and only available with SLE Preferred Package or SLE Value Package. Not available on Regular Cab models.	-	•
TRANSMISSION 6-speed automatic, electronically controlled with overdrive and Tow/Haul mode. Includes Cruise Grade		CRUISE CONTROL Steering-wheel-mounted	•	• •
Braking and Powertrain Grade Braking.		DOOR LOCKS Power	•	• •
INTEGRATED TRAILER BRAKE CONTROLLER Requires Trailering Package on Sierra and SLE trims. Included with Max Trailering Package.	000	FLOOR COVERING Graphite-colored rubberized vinyl	•	
TRANSFER CASE 2-speed. Includes floor-mounted shifter (4WD models only).	•	Color-keyed carpeting with rubberized vinyl floor mats (Double and Crew Cab models include second-row floor mats)	0	• •
AutoTrac active transfer case (4WD models only)	- • •	Color-keyed carpeted first- and second-row floor mats. Included and only available with All-Terrain Package.	-	0 0
HILL DESCENT CONTROL Included and only available with Z71 Off-Road Suspension Package	- 0 C	REMOTE START SYSTEM On SLE, included and only available with SLE Preferred Package or SLE Value Package	-	•
SNOW PLOW PREP PACKAGE Includes heavy-duty front springs, underbody transfer case shield, 170-amp generator,	0 0 -	REMOTE KEYLESS ENTRY Included and only available with Convenience Package on Sierra trim	0	• •
provisions for roof-mounted lamps and high-capacity air cleaner. Available on 4WD Regular Cab models only. Late availability.		REARVIEW MIRROR With manual day/night adjustment	٠	• -
INSTRUMENTATION AND CONTROLS		With inside rearview auto-dimming feature. On SLE, included and only available with All-Terrain Package or Power Camper Mirrors.	-	•
DRIVER INFORMATION CENTER With monochromatic 3.5" diagonal display. Provides warning messages, odometer, trip	•	SUNROOF Power sliding with express-open. Crew Cab models only.	-	- O
odometer and basic vehicle information.		UNIVERSAL HOME REMOTE On SLE, included and only available with SLE Preferred Package or SLE Value Package.	-	•
With 4.2" diagonal color display. Includes driver personalization, warning messages, odometer, trip odometer and vehicle information. DEFROSTER Rear-window electric. On SLE, included and only available with SLE Preferred Package, SLE Convenience Package or SLE Value Package.	- • • 0 0 •	Not available on Regular Cab models. WINDOWS Power with driver express-up and -down and express-down on all other windows. Standard on all Double and Crew Cab models.	0	• •
POWER-ADJUSTABLE PEDALS On SLE, included and only available with SLE Convenience Package. Not available on Regular Cab models.	- 0 •	Power rear sliding with rear defroster. On SLE, included and only available with SLE Convenience Package. On SLT, requires SLT Preferred Package or All-Terrain SLT Crew Cab "Plus" Package. Not available on Regular Cab models.	_	0 0
110-VOLT POWER OUTLET In-cabin, 3-prong, household-style outlet. Included and only available with Convenience Package on Sierra trim. On SLE, included and only available with SLE Preferred Package or SLE Value Package.	00	OPTION PACKAGES		
REAR PARK ASSIST Ultrasonic. Included and only available with All-Terrain Package or SLE Convenience Package.	- o c			0 0
FRONT AND REAR PARK ASSIST Ultrasonic. Included and only available with SLT Preferred Package, Driver Alert Package or All-Terrain SLT Crew Cab "Plus" Package. On SLE, requires Regular Cab model.	- O C	ALL-TERRAIN PACKAGE Includes 18" chrome aluminum wheels (RTD), fog lamps, unique grille with body-color surround and chrome accents, Z71 Off-Road Suspension Package with monotube Rancho® shocks, Trailering Package, All-Terrain chrome door badge, underbody shield, rear park assist, body-color front and rear bumpers (no corner step), cloth heated bucket seats (includes	_	0 0
STEERING WHEEL Leather-wrapped with audio and cruise controls	- • •	10-way power driver and 6-way passenger seats), carpeted floor mats, bright sill plates and projector-beam headlamps with LED		
Heated and leather-wrapped with audio and cruise controls. Included and only available with SLT Preferred Package or All-Terrain SLT Crew Cab "Plus" Package.	C	signature lighting. SLE models include chrome door handles and mirror caps, chrome full-feature mirrors and chrome side moldings. SLT models include leather-appointed front bucket seats and Bose® premium audio system. Not available with Driver Alert Package. Requires 4WD Double or Crew Cab model.		
STEERING COLUMN Tilt-Wheel, manual operation	• • -			
Tilt-Wheel and manual telescopic operation. On SLE, included and only available with SLE Preferred Package or SLE Value Package	- 0 •			

SLE Value Package.

#### 29

	SLE	SLT	1	TRIM LEVELS
-	_	0	)	DOOR HANDLES Black
				Body color. Not available with SLE All-Terrain Package.
_	0	0	, ,	Chrome. SLE trim requires All-Terrain Package.
	0	0	, 	FOG LAMPS Front, halogen. On SLE, included and only available with SLE Preferred Package, SLE Value Pa
0	-	_		All-Terrain Package.
0	-	-		GRILLE SURROUND Chrome. Grille is body-colored when All-Terrain Package is ordered on SLE and SLT.
				Chrome-accented center GLASS Solar-Ray tinted
-	0	0	)	Solar-Ray deep-tinted. Included and only available with Appearance Package on Sierra trim.
				LIGHTS Halogen projector-beam headlamps
-	0	-		Halogen projector-beam with LED signature. On SLE, included and only available with All-Terrain Package.
	~			Under-rail LED lighting, cargo box. Included and only available with Convenience Package on Sierra trim.
_	0	_		MOLDINGS Body-color. Includes chrome bodyside moldings when available All-Terrain Package is ordered.
				Bodyside, chrome. On SLE, included and only available with All-Terrain Package.
-	0	-		RECOVERY HOOKS Front frame-mounted (Black). Standard on 4WD models only. Included and only available wi
				Suspension Package on 2WD SLE and SLT models.
_	_	0	)	LOCKABLE TAILGATE Includes EZ-Lift and Lower feature on SLE and SLT
				WHEELHOUSE LINERS Rear. Double Cab and Crew Cab models only.
-	-	0	)	OUTSIDE MIRRORS
			_	MIRRORS Black, manual
				Black, power-adjustable with heated glass and driver-side spotter mirror. Included and only available with Conver
•	-	_		on Sierra trim. Mirror caps are body-color on SLE.
0	•	_		Chrome cap, heated, power-adjustable, power-folding and driver-side auto-dimming with integrated turn signal i
				puddle lamps (includes driver-side spotter mirror). On SLE, included and only available with All-Terrain Package.
		_		Black, vertical camper-style with manual folding and extension and lower convex spotter glass. Requires Trailerin
_	•	•		Black, heated, power adjustable vertical camper-style with manual folding and extension and lower convex spott trim includes auto-dimming inside rearview mirror. Requires Max Trailering Package.
-	0	0	)	SAFETY AND SECURITY
				AIR BAGS <sup>7</sup> Dual-stage frontal for driver and front passenger with Passenger Sensing System
0	•			Front-seat-mounted side-impact driver and right front-passenger air bags for thorax and pelvis protection
•	•			Front and rear head curtain side-impact air bags for all outboard seating positions
_	-	0	)	DAYTIME RUNNING LAMPS With automatic lamp control
-	_	0	)	LANE DEPARTURE WARNING AND FORWARD COLLISION ALERT Included and only available with Drive On SLE, requires Regular Cab model.
				REAR-VISION CAMERA SYSTEM With dynamic guide lines
0	•	•		SAFETY ALERT DRIVER SEAT Included and only available with Driver Alert Package. On SLE, requires Regula
0				THEFT DETERRENT SYSTEM Unauthorized entry. Included and only available with Remote Start System.
0	-			TIRE PRESSURE MONITORING SYSTEM Does not monitor spare tire
0				
			1	Not compatible with all devices. <sup>2</sup> Full functionality requires compatible Bluetooth and smartphone. Some devic rates apply. <sup>3</sup> Go to gmtotalconnect.com to find out which phones are compatible with the vehicle. <sup>4</sup> If you sub
0	0	0	)	tions are continuous until you call SiriusXM to cancel. See SiriusXM Customer Agreement for complete terms a will apply. All fees and programming subject to change. For more information about NavTraffic, visit siriusxm. available only to those in the 48 contiguous USA and DC. Map coverage available in the United States, U.S. V
-	-			<sup>6</sup> Go to onstar.com for details and system limitations. <sup>7</sup> A NOTE ON CHILD SAFETY: Always use safety belts and th
•	•			age and size, even with air bags. Even in vehicles equipped with the Passenger Sensing System, children are safe in the appropriate infant, child or booster seat. Never place a rear-facing infant restraint in the front seat of any v
•	•	-		air bag. See your vehicle Dwner's Manual and child safety seat instructions for more safety information.
_				
-	0	0	, 	
			<ul> <li>-</li> <li>0</li> <li>0&lt;</li></ul>	<ul> <li>-</li> <li>0</li> <li>-</li> <li>-&lt;</li></ul>

'RIM LEVELS	SIERR	SLE	SLT
JOOR HANDLES Black	•	-	_
3ody color. Not available with SLE All-Terrain Package.	_	•	_
Chrome. SLE trim requires All-Terrain Package.	_	0	•
	-	0	•
GRILLE SURROUND Chrome. Grille is body-colored when All-Terrain Package is ordered on SLE and SLT.	•	•	•
Chrome-accented center	-	•	
GLASS Solar-Ray tinted	•	-	-
Solar-Ray deep-tinted. Included and only available with Appearance Package on Sierra trim.	0	•	
.IGHTS Halogen projector-beam headlamps	•	•	-
alogen projector-beam with LED signature. On SLE, included and only available with All-Terrain Package.	-	0	
Jnder-rail LED lighting, cargo box. Included and only available with Convenience Package on Sierra trim.	0	•	•
IOLDINGS Body-color. Includes chrome bodyside moldings when available All-Terrain Package is ordered.	-	•	-
Bodyside, chrome. On SLE, included and only available with All-Terrain Package.	-	0	•
	•	•	•
DCKABLE TAILGATE Includes EZ-Lift and Lower feature on SLE and SLT	•	•	
NHEELHOUSE LINERS Rear Double Cab and Crew Cab models only	-	•	
		_	_
OUTSIDE MIRRORS			
OUTSIDE MIRRORS	•	-	
, OUTSIDE MIRRORS MIRRORS Black, manual Black, power-adjustable with heated glass and driver-side spotter mirror. Included and only available with Convenience Package	• 0	-	-
OUTSIDE MIRRORS MIRRORS Black, manual Black, power-adjustable with heated glass and driver-side spotter mirror. Included and only available with Convenience Package on Sierra trim. Mirror caps are body-color on SLE. Chrome cap, heated, power-adjustable, power-folding and driver-side auto-dimming with integrated turn signal indicators and	•	-	-
DUTSIDE MIRRORS MIRRORS Black, manual Black, power-adjustable with heated glass and driver-side spotter mirror. Included and only available with Convenience Package on Sierra trim. Mirror caps are body-color on SLE. Chrome cap, heated, power-adjustable, power-folding and driver-side auto-dimming with integrated turn signal indicators and puddle lamps (includes driver-side spotter mirror). On SLE, included and only available with All-Terrain Package.	• • -	-	-
Suspension Package on 2WD SLE and SLT models.         LOCKABLE TAILGATE Includes EZ-Lift and Lower feature on SLE and SLT         WHEELHOUSE LINERS Rear. Double Cab and Crew Cab models only.         OUTSIDE MIRRORS         MIRRORS Black, manual         Black, power-adjustable with heated glass and driver-side spotter mirror. Included and only available with Convenience Package on Sierra trim. Mirror caps are body-color on SLE.         Chrome cap, heated, power-adjustable, power-folding and driver-side auto-dimming with integrated turn signal indicators and puddle lamps (includes driver-side spotter mirror). On SLE, included and only available with All-Terrain Package.         Black, vertical camper-style with manual folding and extension and lower convex spotter glass. Requires Trailering Package.         Black, heated, power adjustable vertical camper-style with manual folding and extension and lower convex spotter glass. SLE trim includes auto-dimming inside rearview mirror. Requires Max Trailering Package.         SAFETY AND SECURITY         AIR BAGS <sup>7</sup> Dual-stage frontal for driver and front passenger with Passenger Sensing System         Front-seat-mounted side-impact driver and right front-passenger air bags for thorax and pelvis protection	• • -	- • •	
DOOR HANDLES Black Body color. Not available with SLE All-Terrain Package. Chrome. SLE trim requires All-Terrain Package. FDG LAMPS Front, halogen. On SLE, included and only available with SLE Preferred Package, SLE Value Package or All-Terrain Package. GRILLE SURROUND Chrome. Grille is body-colored when All-Terrain Package is ordered on SLE and SLT. Chrome-accented center GLASS Solar-Ray tinted Solar-Ray deep-tinted. Included and only available with Appearance Package on Sierra trim. LIGHTS Halogen projector-beam headlamps Halogen projector-beam with LED signature. On SLE, included and only available with All-Terrain Package. Under-rail LED lighting, cargo box. Includes chrome bodyside moldings when available All-Terrain Package is ordered. Bodyside, chrome. On SLE, included and only available with All-Terrain Package is ordered. Bodyside, chrome. On SLE, included and only available with All-Terrain Package is ordered. Bodyside, chrome. On SLE, included and only available with All-Terrain Package is ordered. Bodyside, chrome. On SLE, included and only available with All-Terrain Package is ordered. Bodyside, chrome. On SLE, included and only available with All-Terrain Package on Sierra trim. MOLDINGS Body-color. Includes chrome bodyside moldings when available All-Terrain Package is ordered. Bodyside, chrome. On SLE, included and only available with All-Terrain Package on Supernsion Package on 2WD SLE and SLT models. LOCKABLE TALLGATE Includes E2-Lift and Lower feature on SLE and SLT WHEELHOUSE LINERS Rear. Double Cab and Crew Cab models only. MIRRORS Black, manual Black, power-adjustable, power-folding and driver-side spotter mirror. Included and only available with Convenience Package. Black, mated, power-adjustable, power-folding and driver-side auto-dimming with integrated turn signal indicators and pudde lamps [includes driver-side spotter mirror]. On SLE, included and only available with All-Terrain Package. Black, ketteal camper-style with manual folding and extension and lower convex spotter glass. Requ	• 0 -	- • •	-
OUTSIDE MIRRORS         Black, manual         Black, power-adjustable with heated glass and driver-side spotter mirror. Included and only available with Convenience Package         Sierra trim. Mirror caps are body-color on SLE.         Chrome cap, heated, power-adjustable, power-folding and driver-side auto-dimming with integrated turn signal indicators and buddle lamps (includes driver-side spotter mirror). On SLE, included and only available with All-Terrain Package.         Black, vertical camper-style with manual folding and extension and lower convex spotter glass. Requires Trailering Package.         Black, heated, power adjustable vertical camper-style with manual folding and extension and lower convex spotter glass. SLE rim includes auto-dimming inside rearview mirror. Requires Max Trailering Package.         SAFETY AND SECURITY	• • • •		-
OUTSIDE MIRRORS         MIRRORS Black, manual         Black, power-adjustable with heated glass and driver-side spotter mirror. Included and only available with Convenience Package on Sierra trim. Mirror caps are body-color on SLE.         Chrome cap, heated, power-adjustable, power-folding and driver-side auto-dimming with integrated turn signal indicators and bouddle lamps (includes driver-side spotter mirror). On SLE, included and only available with All-Terrain Package.         Black, vertical camper-style with manual folding and extension and lower convex spotter glass. Requires Trailering Package.         Black, heated, power adjustable vertical camper-style with manual folding and extension and lower convex spotter glass. SLE rim includes auto-dimming inside rearview mirror. Requires Max Trailering Package.         SAFETY AND SECURITY         AIR BAGS? Dual-stage frontal for driver and front passenger with Passenger Sensing System	• - - -	- - - 0	-
DODR HANDLES Black Body color. Not available with SLE All-Terrain Package. Chrome. SLE trim requires All-Terrain Package. FOG LAMPS Front, halogen. On SLE, included and only available with SLE Preferred Package, SLE Value Package or All-Terrain Package. GRILLE SURROUND Chrome. Grille is body-colored when All-Terrain Package is ordered on SLE and SLT. Chrome-accented center GLASS Solar-Ray deep-tinted. Included and only available with Appearance Package on Sierra trim. LIGHTS Halogen projector-beam headlamps Halogen projector-beam with LED signature. On SLE, included and only available with All-Terrain Package. Under-rail LED lighting, cargo box. Included and only available with All-Terrain Package on Sierra trim. MDLDINGS Body-color. Includes chrome bodyside moldings when available All-Terrain Package is ordered. Bodyside, chrome. On SLE, included and only available with All-Terrain Package. LODENER MODKS Front frame-mounted (Black). Standard on 4WD models only. Included and only available with Z71 Dff-Road Suspension Package on ZWD SLE and SLT models. LOCKABLE TAILGATE Includes E2-Lift and Lower feature on SLE and SLT WHEELHOUSE LINERS Rear. Double Cab and Crew Cab models only. LOCKABLE TAILGATE Includes e3. LOCKABLE TAILGATE Includes e3. LOCKABLE TAILGATE Includes e3. LOCKABLE TAILGATE includes e3. LOCKABLE, INFERS Rear. Double Cab and Crew Cab models only. LOCKABLE TAILGATE Includes e3. LOCKABLE, INFERS Rear. Double Cab and Crew Cab models only. LOCKABLE, INFERS Rear. Double Cab and driver-side spotter mirror. Included and only available with Convenience Package on Sierra trim. Mirror caps are body-color on SLE, included and only available with All-Terrain Package. Black, vertical camper-style with manual folding and driver-side auto-dimming with integrated turn signal indicators and puddle lamps (includes driver-side spotter mirror). On SLE, included and only available with All-Terrain Package. Black, heated, power-adjustable, power-folding and driver-side auto-dimming with integrated turn signal indicators	• - - -	- • • •	
OUTSIDE MIRRORS         MIRRORS Black, manual         Black, power-adjustable with heated glass and driver-side spotter mirror. Included and only available with Convenience Package on Sierra trim. Mirror caps are body-color on SLE.         Chrome cap, heated, power-adjustable, power-folding and driver-side auto-dimming with integrated turn signal indicators and bouddle lamps (includes driver-side spotter mirror). On SLE, included and only available with All-Terrain Package.         Black, vertical camper-style with manual folding and extension and lower convex spotter glass. Requires Trailering Package.         Black, heated, power adjustable vertical camper-style with manual folding and extension and lower convex spotter glass. SLE rrim includes auto-dimming inside rearview mirror. Requires Max Trailering Package.         Black, heated, power adjustable vertical camper style with Passenger Sensing System         rom includes auto-dimming inside rearview and right front-passenger air bags for thorax and pelvis protection         Fornt-seat-mounted side-impact driver and right front-passenger air bags for thorax and pelvis protection         Fornt and rear head curtain side-impact air bags for all outboard seating positions	• - - -	- - - 0	
A Control of the second	• 0 - - - -		
A Control of the second		•	

ot compatible with all devices. <sup>2</sup>Full functionality requires compatible Bluetooth and smartphone. Some devices require USB connectivity. Data plan tes apply. <sup>3</sup>Go to gmtotalconnect.com to find out which phones are compatible with the vehicle. <sup>4</sup>If you subscribe after your trial period, subscripons are continuous until you call SiriusXM to cancel. See SiriusXM Customer Agreement for complete terms at siriusxm.com. Other fees and taxes I apply. All fees and programming subject to change. For more information about NavTraffic, visit siriusxm.com/navtraffic. XM satellite service is ailable only to those in the 48 contiguous USA and DC. <sup>5</sup>Map coverage available in the United States, U.S. Virgin Islands, Puerto Rico and Canada. o to onstar.com for details and system limitations. 7A NOTE ON CHILD SAFETY: Always use safety belts and the correct child restraint for your child's e and size, even with air bags. Even in vehicles equipped with the Passenger Sensing System, children are safer when properly secured in a rear seat the appropriate infant, child or booster seat. Never place a rear-facing infant restraint in the front seat of any vehicle equipped with an active frontal bag. See your vehicle Owner's Manual and child safety seat instructions for more safety information.

- 0 0

• • •