

2016

# CANYON

Professional Grade. It's an attention to detail you can see in the fit and finish of components. You can feel it in the premium materials. And you can hear it in the quiet cabin. It's what makes Canyon your premium midsize pickup. Bringing all this together in one premium package makes Canyon everything you want in a smart-sized truck.

And, for 2016 we are proud to offer the efficiency and power of the all-new Duramax 2.8L Turbo Diesel engine. See page 20 for more information.





INTERIOR | 2 EXTERIOR | 10 PERFORMANCE | 20 SECURITY | 24 SELECTION | 26

# SLT: BEST OF ALL, THIS IS A TRUCK.

Trucks are built to be rough and tough. But there's no rule that says they have to sound, feel and look that way on the inside. In Canyon SLT Crew and Extended Cabs, you'll find an exceptionally quiet and roomy interior; supportive, comfortably sculpted dual-firmness foam seats; premium materials such as aluminum trim, a softwrapped instrument panel and hand-stitched leather-wrapped steering wheel, as well as additional premium features.









# SLE: PLACES A PREMIUM ON MATERIALS.

At GMC, we believe in an inherent truth in materials. Not only must they look premium, they should feel good and provide durability. We made sure that Canyon SLE surrounds you with wear-resistant materials that are easy to maintain. You'll also find hidden storage areas plus well-appointed features throughout the truck.

# YOUR FOUR-WHEEL MOBILE DEVICE.

Your always-connected world shouldn't stop because you're on the go. In the GMC Canyon, technologies such as available OnStar 4G LTE<sup>1</sup> with a built-in Wi-Fi<sup>®</sup> hotspot allow you to stay in touch on the road.



**ONSTAR 4G LTE WI-F1**<sup>1</sup> Available OnStar 4G LTE offers a built-in Wi-Fi hotspot (with 3-month/3GB trial, whichever comes first) for a speedy Internet connection for Web-enabled devices. It's reliably fast, easy to use and handles up to seven devices.

**POWER SUPPLY** Depending on the model and options you choose, you will have a convenient power supply: up to four USB ports<sup>2</sup> and two auxiliary 12-volt power outlets keep first- and second-row passengers connected and powered up.

INTEGRATED COMMUNICATION New for 2016 is available support for Apple CarPlay.™3 It's the smarter way to use your iPhone® inside your Canyon. Now many of the functions you use your phone for—entertainment, communication and directions—appear on the built-in audio system display. Also, Canyon's available 8" diagonal LCD center touch-screen is the perfect display for the available Color Touch Sound System with IntelliLink.⁴ The system is also available with navigation.⁵ The screen provides instant information, dynamic response and predictive functionality. Both feature natural voice recognition.



**REAR VISION CAMERA SYSTEM** Standard on all models, its dynamic grid lines provide the perfect guide when backing up or hitching a trailer. Shown with the available 8" diagonal Color Touch Radio.

VOICE AND TOUCH-SCREEN NAVIGATION<sup>5</sup> In response to your voice or touch, Canyon's available Navigation System displays 2-D or 3-D map graphics on the 8" diagonal centermounted screen. NavTraffic<sup>6</sup> (3 trial months of SiriusXM) incorporates real-time traffic and road conditions, directing you toward the most efficient route.

**CENTER PANEL INSTRUMENTATION** Access to controls and power sources is centrally located. This array of switches puts Canyon's important functions at your fingertips.

**SAFETY ALERT TECHNOLOGIES** Canyon offers an available Driver Alert Package, including Forward Collision Alert and Lane Departure Warning.

**BOSE® PREMIUM SOUND** The optional Bose Premium audio system is engineered to get you closer to the realism of a live performance with seven speakers to make sure you hear every note.

**DRIVER INFORMATION CENTER** To make information easy to view at a glance, GMC designers created an available 4.2" diagonal multicolor Driver Information Center (DIC). The DIC's menu can be navigated with steering-wheel controls.

**AUTOMATIC CLIMATE CONTROL** Canyon offers an available heating and air-conditioning system that allows you to simply set a desired temperature that is maintained automatically.

Devices must be WPA2-compliant with active OnStar service and data plan. Wi-Fi device smanufactured prior to 2006 may not be compatible. Please consult your device manufacturer for information regarding the WPA2 security protocol and Wi-Fi device compatiblity. Vehicle must be started or in accessory mode to access Wi-Fi. Visit onstar.com for details and system limitations. \*Not compatible with all devices. \*Vehicle user interface is a product of Apple's terms and privacy statements apply. Requires compatible smartphone. Bate plan xet to access the compatible smartphone access the compatible statements apply. Set under the complete states apply. The following statements apply and the states apply. Set under the compatible smartphone access the states apply. Set under the compatible smartphone access the states apply. The following states are stated or in access the states access the states and the states apply. Set under the states and the states apply. The following states are states and the states apply. The following states are states and the states are states are states are states and the states are states are states are states are states are states and the states are states are states are states are states are states and the states are s







EXTERIOR | SLT



## SLT: THE PEAK.

To complement its well-appointed cabin, Canyon displays distinctive halogen projector-beam headlamps and signature GMC lighting as well as purposefully designed bodylines sculpted to help deliver efficiency and create a quiet interior. To personalize your Canyon to fit your life, a long list of accessories is available to help enhance its function and appearance. Choose Canyon SLT, and both Crew and Extended Cabs feature additional appointments.



# SLE: LOAD IT UP. WE DID.

Before you even load it up, Canyon SLE packs a lot. It contains a long list of standard features in one smart-sized premium package. Those design elements include a chrome grille surround and 17" aluminum wheels, as well as body-color door handles and mirror caps. It also provides functional equipment such as power mirrors and a driver-side spotter mirror. Like its cargo capacity, the list of Canyon SLE features is robust.

ICONIC GMC CHROME GRILLE

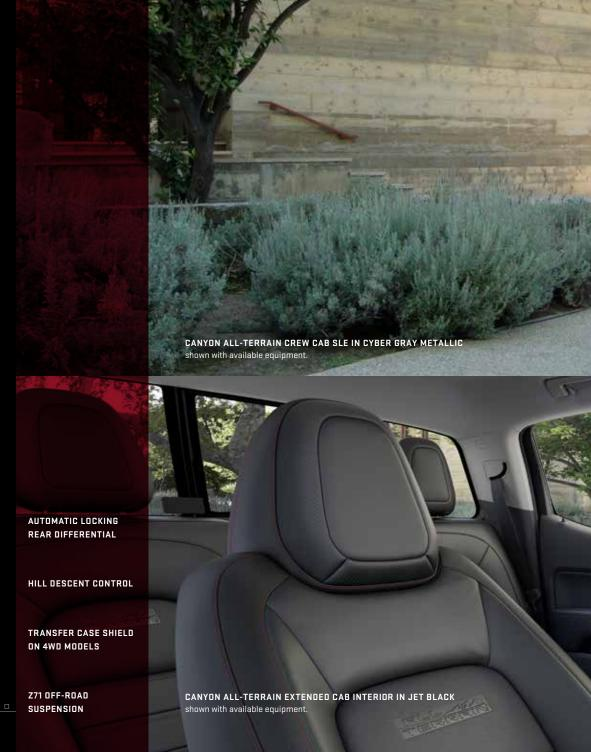
FOG LAMPS

EZ-LIFT AND LOWER TAILGATE

CHROME BELTLINE MOLDINGS

# ALL-TERRAIN: THE TRUCK FOR ALL SURFACES.

Living life to its fullest means not letting unpaved terrain stop you. That's why Canyon, with its available All-Terrain Package, gives you the ability to make your own path. Add a unique interior and you get a truck designed and engineered to meet your high standard of capability.



0 0



**EXCLUSIVE ALL-TERRAIN CABIN DESIGN** You'll find carbon-fiber-inspired accents, unique All-Terrain seating with All-Terrain logo and contrasting red stitching, special dark aluminum IP material and other All-Terrain appointments.

**Z71 OFF-ROAD SUSPENSION** The legendary Z71 suspension allows you to go beyond mere sightseeing to truly explore the great outdoors.

**AUTOMATIC LOCKING REAR DIFFERENTIAL** It directs power to the wheel with the most traction on loose gravel or slippery surfaces.

**TRANSFER CASE SHIELD** Venturing off-pavement means encountering just about anything. The 4WD models have the added protection to help safeguard vital components under the truck.

**ALL-TERRAIN WHEELS** Dark Argent metallic cast-aluminum wheels with painted accents are shown.

**BODY-COLOR ACCENTS** Front and rear bumpers, as well as the grille surround, match the vehicle body color.

**HILL DESCENT CONTROL** This feature uses antilock braking for a smooth and controlled hill descent in rough terrain without you having to touch the brake pedal.

# NIGHTFALL: PROFESSIONAL GRADE ATTITUDE.

The Canyon Nightfall Edition offers a striking combination of black and bright exterior styling elements. Available with the SLE Crew Cab, it tells the world something unique is coming their way.

MONOCHROMATIC ONYX BLACK APPEARANCE, INCLUDING GRILLE

BODY-COLOR FRONT BUMPER

CHROME CORNERSTEP REAR BUMPER

BLACK 5" RECTANGULAR ASSIST STEPS

18" MACHINED-ALUMINUM WHEELS



+ + +



**BODY-COLOR DESIGN** Its monochromatic appearance is created with a body-color front bumper, grille, door handles and mirror caps.

**BLACK ASSIST STEPS** Stylish steps with textured step pads make it easier to get into and out of your Canyon. They're 5" rectangular, with a black powder-coat finish. The finish adds great style as well as excellent corrosion protection.

**EXCLUSIVE MACHINED-ALUMINUM WHEELS** These 18" bright machined wheels have Dark Argent painted inserts with matching caps and raised GMC logos.

RUGGED SPRAY-IN BEDLINER It provides a durable nonskid surface. The black liner covers the entire bed below the side rails, including the tailgate, front box top rail and lower tie-down loops.

**POLISHED EXHAUST TIP** This dual-walled, angle-cut exhaust tip complements the chrome CornerStep rear bumper.

REMOTE START A bold attitude doesn't mean having to give up the convenience of starting your Canyon from up to 197' away.

**AUTOMATIC CLIMATE CONTROL** This heating and air-conditioning system allows you to set your desired temperature and have it maintained automatically.

EXTERIOR | CARGO

# A LOT OF THINKING WENT IN HERE.

The thought was, "How can a cargo box do more than just carry your gear?" That's how we arrived at innovations that help you get into the bed easily as well as organize and secure cargo. In addition, Canyon is engineered to deliver exceptional payload capability, thanks to its large cargo box.



**EZ-LIFT AND LOWER TAILGATE** Loading the cargo box takes less effort thanks to an available EZ-Lift and Lower Tailgate.

REMOVABLE AND LOCKING TAILGATE Allows the tailgate to be removed easily when you need a wide-open cargo box. It locks to secure cargo and help prevent tailgate theft.

**ROLL-FORMED STEEL** Unlike the stamped-steel approach, a roll-formed process is used in Canyon's cargo bed, which allows for a higher-grade steel that's stronger, lighter and more durable.



CORNERSTEP REAR BUMPER Integrated into the corners, the bumper steps make it easy to access the cargo box. The deep tread of the step accommodates large boots, and hand assists on the top of the side rails help give you a boost into the bed.

RAIL PROTECTORS Box rail protectors at the top of the box and across the top of the tailqate improve damage resistance.

**SPRAY-IN BEDLINER** To provide a permanent, nonskid surface, the available black liner covers the entire bed below the side rails, including the tailgate, front box top rail and lower tie-down loops.

**TWO-TIER LOADING** Standard two-tier loading allows a platform to split the load into upper and lower sections, making it easier to haul and store items.

MOVABLE TIE-DOWN HOOKS Four patented, load-bearing upper tie-down hooks are available. They can be repositioned in 13 locations around the box depending on the cargo being secured.





## A NEW LEGEND IS BORN.

Like the legendary Duramax V-8, Canyon's available all-new Duramax 2.8L I-4 Turbo Diesel engine delivers abundant torque and horsepower—doing it all with stingy efficiency. In fact, no other midsize pickup competitor offers an available diesel engine. So when it comes to moving Canyon down the road or trail, all three of its engine options boast efficiency without sacrificing power, torque or a smooth ride. Learn more about Canyon's efficient technologies and specifications at qmc.com.

### **ENGINES**

**DURAMAX 2.8L I-4 TURBO DIESEL** The Duramax 2.8L I-4 Turbo Diesel packs the power—with 181 horsepower at 3400 rpm and 369 lb-ft of torque at 2000 rpm—to tackle the toughest trails. The Duramax is B20 Biodiesel capable. It features a variable-geometry turbocharger for optimal power and efficiency across the rpm band and a balance shaft for greater smoothness. It also includes an exhaust brake that uses engine compression to slow the truck down. The engine is mated to a 6-speed automatic transmission.

**3.6L V-6 VVT** Engineered for responsiveness at all speeds, the 3.6L is the ideal blend of horsepower, torque and efficiency. With a direct-injected 24-valve, dual-overhead-cam design, it accelerates smoothly and quickly for confident highway passing and merging.

2.5L I-4 ENGINE Canyon benefits from the next generation of large-displacement four-cylinder engines engineered to generate surprising horsepower and torque to produce greater capability. The engine is also tuned to deliver more torque at a lower rpm for strong acceleration.



**ACTIVE GRILLE SHUTTERS** Included on SLE and SLT models with a gas engine, grille shutters automatically close to maximize aerodynamic efficiency when conditions are right. The shutters are designed to remain open in situations where max airflow is needed.

**DIRECT INJECTION** (DI) By injecting fuel directly into the combustion chamber at high pressure, fast and efficient combustion is achieved. DI enables higher torque and power and improved vehicle performance while improving efficiency.

VARIABLE VALVE TIMING (VVT) For responsiveness in low-speed city driving and bold power for open-road passing or trailering, Canyon gas engines feature continuously VVT. It monitors and adjusts valve open and close points for near-peak levels of torque across the entire range of engine speeds.

**ELECTRONIC THROTTLE CONTROL** Delivers outstanding response and allows tailoring of the throttle progression to the requirements of the vehicle and your driving needs. A sensor measures pedal position, signaling the throttle to open at the precise rate and angle.

## CHASSIS

**HYDRAULIC ENGINE MOUNTS** These mounts reduce engine vibrations for a smoother, quieter ride.

### **CORROSION-RESISTANT DURALIFE BRAKE ROTORS**

Engineers invented a patented, GM-exclusive corrosion protection process designed to help double rotor life—which, of course, reduces maintenance costs—by hardening rotor surfaces. It protects against rust to help prevent steering-wheel shudder during braking.

**AUTOMATIC LOCKING REAR DIFFERENTIAL** Canyon offers this available feature that can lock both rear wheels so they can gain traction on loose gravel or slippery surfaces.

**AUTOTRAC 4WD TRANSFER CASE** This available 4WD system is ideal when traction conditions are variable. When driving in AUTO, the front axle is engaged and power is sent to the front and rear wheels automatically based on the driving situation.

**ELECTRIC POWER STEERING** This feature helps improve fuel efficiency versus engine-powered systems. The variable assist is tuned to provide less assist at highway speeds for a solid oncenter feel, and more assist for less steering effort when you're maneuvering in tight spaces.

## PUSHED FURTHER SO YOU CAN PULL MORE.

Canyon once again defies its size by being strong enough to trailer up to 7700 lbs¹ when equipped with the all-new Duramax 2.8L l-4 Turbo Diesel and up to 7000 lbs with the V-6 engine and the Trailering Package. The gas l-4 and V-6 models can trailer up to 3500 lbs¹ with the bumper-mounted ball hitch. Choose the Duramax engine, and an integrated Trailer Brake Controller and Diesel Exhaust Brake are included to make Canyon the first in its class to offer these important control features.

'Canyon's 7700-lb rating requires 2WD Crew Cab model, available Trailering Package and Duramax 2.8L I-4 Turbo Diesel engine. Before you buy a vehicle or use it for trailering, carefully review the trailering section of the Owner's Manual. The weight of passengers, cargo and options or accessories may reduce the amount you can tow.

**FULLY BOXED FRAME** Canyon's frame is constructed with at least 70 percent high-strength steel for maximum people- and cargo-carrying capability.

**AUTO GRADE BRAKING** Included with the available automatic transmission, it senses when you want to slow your Canyon and engages a Grade Braking shift pattern to help maintain your desired speed.

**TRAILERING PACKAGE** On V-6 and Duramax Diesel models, achieve max trailering capacity with this available feature. Includes trailer hitch and 7-pin and 4-pin connectors.



HILL START ASSIST Sensors automatically detect when Canyon is on a 5 percent grade or more. The system holds the brakes momentarily or until the accelerator is pressed, preventing rollback.

**TOW/HAUL MODE** To give you even more power to accelerate when trailering or hauling heavy loads, Tow/Haul mode on V-6 and Duramax Diesel models raises automatic-transmission upshift points.

**DIESEL EXHAUST BRAKE SYSTEM** The available Diesel Exhaust Brake System works with Tow/Haul mode and Automatic Grade Braking to reduce the amount of braking needed while towing or traveling downhill.

TRAILER SWAY CONTROL This feature helps keep both you and your trailer heading in the same direction, automatically. It detects a swaying trailer and applies both Canyon's and the trailer's brakes (if properly equipped) to help bring it back in line.

**TRAILER BRAKE CONTROLLER** For control and easy monitoring of your trailer brakes, Canyon with the available Duramax engine features an integrated Trailer Brake Controller. It's located within easy reach of the steering wheel for quick adjustments.

HILL DESCENT CONTROL Activated by pushing a button within easy reach, it uses antilock braking for a smooth and controlled hill descent in rough terrain without you having to touch the brake pedal. [All-Terrain models only.]

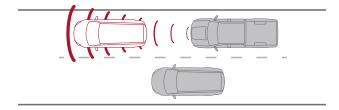
**TAPSHIFT** For command over Canyon's shifting, TapShift puts controls on the shift lever. It's available only on automatic models.



Canyon is the first in its class to offer collision-avoidance technologies often found in luxury vehicles—Forward Collision Alert and Lane Departure Warning. They are engineered to help enhance your awareness of the road and surrounding vehicles.

**DRIVER AWARENESS** Safety features are no substitute for the driver's responsibility to operate the vehicle in a safe manner. The driver should remain attentive to traffic, surroundings and road conditions at all times. Read the Canyon Owner's Manual for more important safety information.

**FORWARD COLLISION ALERT** The available Forward Collision Alert helps warn you when you're rapidly approaching another vehicle and it appears a collision is imminent.



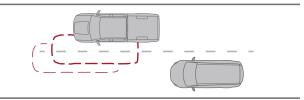
**STABILITRAK** Canyon's electronic stability control system helps improve stability by detecting and reducing traction loss.

**CHILD SEAT ACCOMMODATION** On Extended Cab models, the passenger-side rear-seat head restraint can be removed and inserted to extend the seat bottom to provide support for a variety of forward-facing child seats.

**THEFT DETERRENCE** To help ensure that it remains in your possession, Canyon offers theft-deterrence technologies to keep potential thieves at bay.

**TIRE PRESSURE MONITORING SYSTEM**<sup>1</sup> It uses sensors inside the wheels to alert you to the tires' status and inflation level through the Driver Information Center.

**LANE DEPARTURE WARNING** This available technology alerts you if you wander from your lane without signaling while traveling over 35 mph.



**AIR BAGS**<sup>2</sup> Six standard bags provide protection, including dual-stage frontal, head-curtain side with rollover protection, seat-mounted side-impact and a 360-degree sensor system to ensure proper bag deployment.

## PROFESSIONAL GRADE PROTECTION.

Pro Grade Protection is standard on every Canyon. From maintenance to protecting your entire vehicle, you can drive with confidence.

2 INCLUDED MAINTENANCE VISITS WITHIN 2 YEARS/24,000 MILES<sup>3</sup>
3-YEAR/36,000-MILE BUMPER-TO-BUMPER LIMITED WARRANTY<sup>4</sup>
5-YEAR/60,000-MILE POWERTRAIN LIMITED WARRANTY<sup>4</sup>

## WE'RE AS CLOSE AS THE BLUE BUTTON.



Standard for 6 months, the OnStar Guidance Plan<sup>5</sup> (trial excludes Hands-Free Calling minutes) lets you connect to a specially trained OnStar Advisor just by pressing the blue OnStar button in your Canyon.

**ONSTAR WITH 4G LTE AND BUILT-IN WI-FI® HOTSPOT**<sup>6</sup> Now your Canyon has an available built-in Wi-Fi hotspot, for connecting up to seven tablets, laptops or mobile devices at 4G LTE speed, so the content you crave is always headed where you are. Requires a data plan after the 3-month trial period (3 months of data or 3GB, whichever comes first).

**ONSTAR BASIC PLAN**<sup>7</sup> With the Basic Plan, you've got a powerful connection to your vehicle and the world around you standard for 5 years at no additional cost to you. You'll have access to select services, which include limited features of the OnStar RemoteLink mobile app that lets you remote-start your car (if equipped), pinpoint your vehicle on a map on your smartphone and manage your vehicle's Wi-Fi hotspot (if equipped). Plus, send a destination to your in-vehicle navigation screen and lock or unlock your doors—all from your mobile device. Your vehicle can run diagnostic checks on itself and remind you of servicing needs by e-mail.

**AUTOMATIC CRASH RESPONSE** In a crash, built-in sensors can automatically alert an OnStar Advisor who is immediately connected into your vehicle to see if you need help—even if you can't ask for it.

**EMERGENCY SERVICES** One push of the red emergency button gives you a priority connection to a specially trained OnStar Advisor who can direct emergency services to your exact location and offer critical assistance until help arrives. With OnStar, you're never alone.

**CRISIS ASSIST** During severe weather or other crisis situations, OnStar can provide a quick, central point of contact when you need emergency assistance, navigation help or information.

**ROADSIDE ASSISTANCE**<sup>8</sup> If you're stranded, have a flat tire or need a tow truck, just ask an OnStar Advisor to qet help to your exact location to get you back on the road quickly.

**STOLEN VEHICLE ASSISTANCE**<sup>9</sup> If your vehicle is stolen, OnStar can use GPS to pinpoint and work with authorities to quickly help recover it. On many models, an Advisor can send a signal to slow the vehicle or prevent it from restarting.

**TURN-BY-TURN NAVIGATION** Getting directions is as easy as pushing a button and telling an Advisor where you want to go. Directions are quickly downloaded to your car, and a voice calls out every turn. An Advisor can also help you with a database of more than 14 million points of interest. To plan routes in advance, you can send directions to your vehicle through mapquest.com, an Advisor or the RemoteLink mobile app.

ONSTAR WITH 4G LTE CONNECTION<sup>5</sup> With powerful 4G LTE connectivity built right into your vehicle, you have your very own mobile command center that provides faster service delivery and lets you stay connected on the go.

**ONSTAR REMOTELINK® MOBILE APP**<sup>5</sup> You can remotely start your vehicle, locate your vehicle on a map, lock or unlock your doors, honk your horn and flash your lights. You can also send directions to your vehicle through your smartphone.

**REMOTE SERVICES** A simple call to an OnStar Advisor can send a signal to unlock your doors or honk the horn and flash the lights. It's technology hard at work to get you back on the road.

HANDS-FREE CALLING<sup>5</sup> Your vehicle has built-in Hands-Free Calling to help keep you safely connected when your cell phone isn't available. Choose from minute bundles or a minutes-per-month plan.


ATYOURSERVICE<sup>10</sup> Life just got easier and more affordable with the personalized connection of AtYourService. Our trusted Advisors can deliver offers for everyday savings from restaurants and retailers on your route, help you locate hotels and even book your room.

**ONSTAR VEHICLE DIAGNOSTICS** As part of the Basic Plan, every month, your vehicle runs a thorough check of your engine, transmission, antilock brakes and more, and e-mails you the results.

**DEALER MAINTENANCE NOTIFICATION** Is it time for a tire rotation? An oil change? Or a new air filter? You'll always know because your car can e-mail your Vehicle Diagnostics report to the dealer when it's time, and the dealer will contact you to set up a service appointment.

Does not monitor spare tire. A NOTE ON CHILD SAFETY: Always use safety belts and the correct child restraint for your child's age and size, even with air bags. Even in vehicles equipped with the Passenger Sensing System, children are safer when properly secured in a rear seat in the appropriate infant, child or booster seat. Never place a rear-facing infant restraint in the front seat of any vehicle equipped with an active frontal air bags. See your Dwner's Manual and child safety seat instructions. Postar facing infant network place are rear-facing infant restraint in the front seat of any vehicle equipped with an active frontal air bags. See your Dwner's Manual and child safety seat instructions. Postar facing infant to the vehicle service providers are seated in the front seat of any vehicle earlies of which ever comes first. Does not include air filters. See participating dealer for other restrictions and complete details. Whichever comes first. See dealer for limited warranty details. Sivist nostar come for coverage map, details and system limitations. Services vary by device, vehicle and conditions. The OnStar Vehicle Locate Service and locate OnStar-equipped vehicles, not people. Requires an active OnStar subscription. OnStar Hands-Free Calling requires an existing OnStar service contract and available monitors. Not available in certain markets. Visit onstar.com for coverage map, details and system limitations. Available 46 LTE Wi-Fi requires compatible mobile device, active OnStar subscription and data plan. Bystem limitations and some participation of the consult your device manufacturer for information. Service and data plan. Wi-Fi devices manufactured prior to 2006 manufacturer for information regarding the WPA2 security protocol and Wi-Fi device compatibility. Vehicle must be started or in accessory mode to access Wi-Fi. Visit onstar.com for details and system limitations.

The OnStar Basic Plan is available for 5 years from the date of delivery of eligible 2016 model year and newer vehicles and is



## **EXTERIOR COLORS**















<sup>1</sup>2WD Extended Cab only. <sup>2</sup>Not available with SL trim. <sup>3</sup>Additional charge, premium paint. <sup>4</sup>Not available with All-Terrain Package. See your GMC dealer for more exterior color details. <sup>5</sup>Use only GM-approved tire and wheel combinations. Unapproved combinations may change the vehicle's performance characteristics. For approved tire and wheel combinations and other important information, go to gmcaccessories.com or see your dealer for details.

For more information, see gmc.com/2016canyon.



Cocoa/Dune Cloth



Jet Black/Jet Black Leather-Appointed




Cocoa/Dune Leather-Appointed



Dark Aluminum



Off-Road Carbon Accent



Jet Black/Jet Black Cloth with Cobalt Red Accents

_		_	_	<del>-</del>	_
-	-	-	-	-	_
•	-	-	0	0	0
-	•	•	-	-	_

ALL-TERRAIN PACKAGE

## WHEELS



RS116" ULTRA SILVER METALLIC STANDARD ON SL AND CANYON



Q5W 17" BLADE SILVER METALLIC CAST ALUMINUM STANDARD ON SLE



R1U 17" DARK ARGENT METALLIC CAST ALUMINUM STANDARD ON ALL-TERRAIN



RT5 18" POLISHED CAST ALUMINUM STANDARD ON SLT

## ACCESSORY WHEELS



SE7 18" ALUMINUM ULTRA-BRIGHT WITH DARK ARGENT PAINT



SE5 18" ALUMINUM CHROME

To help you customize your Canyon, GMC Accessories are engineered and tested to meet our Professional Grade standards.



BED-MOUNTED BICYCLE CARRIER This is the upright bike carrier that sets the standard for bike-carrying flexibility and ease of use. It accommodates bike frames up to 3½" in diameter. Requires GearOn™ Cross Rails. Non-GM warranty. Warranty by Thule.®

ASSIST STEPS Stylish steps with textured step pads make it easier to get into and out of your Canyon. They're available in 3" round step bar in black finish or 5" rectangular, with either chrome or black powder-coat finish. Both finishes add great style and excellent corrosion protection.

GearOn PACKAGES Canyon is all about helping carry more of your gear with you, so GearOn combines individual accessories into comprehensive packages. For enhanced cargo versatility, the new GearOn Rack System features interchangeable parts to meet your lifestyle and work needs. Your dealer can provide the specifics for the following packages:

**GearOn Divider Package**—Cargo tie-down rings and a bed cargo divider allow you to divide gear into compartments. Shown top left on page 29.

**GearOn Bars Package**—Cargo tie-down rings and tiered storage cross rails help you secure cargo of varying shapes and sizes.

**GearOn Utility Rack Package**—Utility rack stanchions and tiered storage cross rails allow you to haul oversized items.



**BEDLINER** Protect the bed of your Canyon with this durable bedliner. It's fully ribbed, with a skid-resistant floor to help minimize load shifting. Black with GMC logo.

**TOOLBOX** Canyon's hardworking toolbox can handle up to 250 lbs of storage. It mounts securely to the bed of your Canyon without drilling. It features a removable sliding tray and an integrated handle that make it easy to remove and carry.

HOOD PROTECTOR Canyon's custom-designed and -molded hood protector deflects road debris while helping to shield the hood of your Canyon. It provides a precise fit by following the contour of the hood.

**TONNEAU COVER** The soft folding tonneau cover is constructed of durable, lightweight black-grained vinyl to help protect truck bed cargo from the elements. The tri-folding design allows for quick and easy installation and removal.

**BODY-COLOR GRILLE** Choose this stylish grille to give your Canyon a monochromatic appearance. The dealer-installed accessory is durable and adds a stylish flair to your Canyon.

**18" WHEELS**<sup>2</sup> Personalize your Canyon with 18" wheels. Stand out from the crowd with accessory wheels (shown on page 27) designed, engineered, tested and approved by GMC Accessories. All wheels feature a brilliant, durable finish and GMC logo center caps.

PREMIUM FLOOR LINERS Canyon's all-new floor liners take all-weather floor-mat coverage further with raised edges to protect floor and trim contours. They provide better carpet protection than other liners and superior fit-and-finish, while their stay-put anchoring system keeps them in place during heavy use. The rear liners feature an easy-to-install and -remove two-piece design.

**POLISHED EXHAUST TIP** Add a sporty appearance to your Canyon with a dual-walled, angle-cut exhaust tip. Available for gas engine models only.

**BED MAT** Reduce cargo shifting with this easy-to-install, nonskid, nylon-reinforced rubber bed mat designed to fit the contours of your Canyon. Fully ribbed construction helps protect your cargo and the truck bed and simplifies cleaning. Withstands extreme temperatures. Tailgate liner available separately.

SPECIFICATIONS						
NGINES 2.5L I-4 VVT DI (LCV)		3.6L V-6 VVT DI (LFX)	DURAMAX 2.8L I-4 TURBO DIESEL (LWN)			
FUEL TYPE	Gasoline	Gasoline	Diesel (B20 Biodiesel capable)			
CAPACITY	2.5 liters (150 cu. in.)	3.6 liters (217 cu. in.)	2.8 liters (168 cu. in.)			
SAE NET HORSEPOWER @ RPM	200@6300	305@6800	181@3400			
SAE NET TORQUE @ RPM (LB-FT)	191@4400	269@4000	369@2000			
ENGINE/MODEL AVAILABILITY Extended Cab, 2WD	•	○ (Not available on SL trim)	_			
Extended Cab, 4WD	•	0	-			
Crew Cab, Short Box 2WD	•	0	0			
Crew Cab, Short Box 4WD	-	•	0			
Crew Cab, Long Box 2WD	-	•	0			
Crew Cab, Long Box 4WD	-	•	0			
TRANSMISSIONS	6-speed manual transmission (2WD Extended Cab SL and Can) Electronically controlled 6-speed automatic transmission with o Electronically controlled 6-speed automatic transmission with o	overdrive, electronic engine grade braking and Tow/Haul mode on V-6, Durama	x Diesel and all 4WD models			
TRAILERING AND PAYLOAD						
CAB TYPE	EXTENDED CAB	CREW CAB, SHORT BOX	CREW CAB, LONG BOX			
Engine	2.5L I-4 3.6L V-6	2.5L I-4 3.6L V-6 2.8L I-4 (Diesel)	3.6L V-6 2.8L I-4 (Diesel)			
Maximum Payload¹ (2WD/4WD)	1490/1470 1620/1590	1490/- 1620/1550 1506/1470	1570/1470 1483/1420			
Axle Ratio (2WD/4WD)	4.10/4.10 3.42/3.42	4.10/- 3.42/3.42 3.42/3.42	3.42/3.42 3.42/3.42			
Maximum Trailer Weight² (lbs) (2WD/4WD)	3500/3500 7000³/7000³	3500/- 7000 <sup>3</sup> /7000 <sup>3</sup> 7700 <sup>3</sup> /7600 <sup>3</sup>	7000 <sup>3</sup> /7000 <sup>3</sup> 7700 <sup>3</sup> /7600 <sup>3</sup>			
DIMENSIONS						
CARGO DIMENSIONS	EXTENDED CAB	CREW CAB, SHORT BOX	CREW CAB, LONG BOX			
Cargo Volume (cu. ft.)4	49.9	41.3	49.9			
Inside Width Between Wheelhousing (in.)	44.4	44.4	44.4			
Box Length at Floor (in.)	74.0	61.7	74.0			
EXTERIOR DIMENSIONS			CREW CAB, LONG BOX			
Height (in.)	70.4	70.7	70.6			
Overall Length (in.)	212.4	212.4	224.6			
Body Width (in.)	74.3	74.3	74.3			
Wheelbase (in.)	128.3	128.3	140.5			
STANDARD TECHNICAL DATA						
DRIVE TYPE	2WD	4WD				
BRAKES All models: Power 4-wheel antilock braking system	(ES All models: Power 4-wheel antilock braking system Front disc/rear disc (w/Duralife rotors)					
STEERING	Electric power rack-and-pinion with variable assist	Electric power rack-and-pinion with variable assist				
FUEL TANK CAPACITY (Approx. gals.)	21	21				
GVWR <sup>5</sup> (Gross Vehicle Weight Rating, lbs)						
Extended Cab (Gas)	5400-5700	5600-5900				
Crew Cab (Gas)	5500-5800	6000				
Crew Cab (Diesel)	6000	6200				

These maximum payload ratings are intended for comparison purposes only. Before you buy a vehicle or use it to haul people or cargo, carefully review the vehicle loading section of the Owner's Manual and check the carrying capacity of your specific vehicle on the label on the inside of the driver's door jamb. Before you buy a vehicle or use it for trailering, carefully review the trailering section of the Owner's Manual. The weight of passengers, cargo and options or accessories may reduce the amount you can tow. Requires Trailering Package. Cargo and load capacity limited by weight and distribution. When properly equipped; includes weight of vehicle, passengers, cargo and equipment. Summer of the Owner's Manual and check the carrying capacity of your specific vehicle on the label on the inside of the Owner's Manual and check the carrying capacity of your specific vehicle on the label on the inside of the Owner's Manual and check the carrying capacity of your specific vehicle on the label on the inside of the Owner's Manual and check the carrying capacity of your specific vehicle on the label on the inside of the Owner's Manual and check the carrying capacity of your specific vehicle on the label on the inside of the Owner's Manual and check the carrying capacity of your specific vehicle on the label on the Inside of the Owner's Manual and check the carrying capacity of your specific vehicle on the label on the Inside of the Owner's Manual and check the carrying capacity of your specific vehicle on the Inside of the Owner's Manual and check the carrying capacity of your specific vehicle on the Inside of the Owner's Manual and check the Capacity of your specific vehicle on the Inside of the Owner's Manual and check the Capacity of your specific vehicle on the Inside of the Owner's Manual and Check the Capacity of your specific vehicle on the Inside of the Owner's Manual and Check the Capacity of your specific vehicle on the Inside of the Owner's Manual and Check the Capacity of your specific vehicle on the Insid

## SELECTION | VEHICLE SPECIFICATIONS

TRIM LEVELS "S "S TRIM LEVELS

CONFIGURATIONS				
EXTENDED CAB, 2WD	0	0	0	0
EXTENDED CAB, 4WD	-	0	0	0
CREW CAB, SHORT BOX 2WD			0	0
CREW CAB, SHORT BOX 4WD			0	0
CREW CAB, LONG BOX 2WD	-	0	0	0
CREW CAB, LONG BOX 4WD	-	-	0	0
MECHANICAL				
BATTERY Heavy-duty maintenance-free with rundown protection and retained accessory power	•	•	•	•
BRAKES 4-wheel antilock, 4-wheel disc with Duralife rotors	•	•	•	•
EATON® HEAVY-DUTY AUTOMATIC LOCKING REAR DIFFERENTIAL On Canyon 2WD models, not available with 6-speed manual transmission. On Canyon and SLE models, requires Trailering Package when 3.6L V-6 engine or Duramax 2.8L Turbo Diesel engine is ordered. Included on 4WD SLE models.	-	0	0	•
ENGINE 2.5L I-4, DI, DOHC, VVT. Not available on Crew Cab Long Box or 4WD Crew Cab configurations.	•	•	•	-
Duramax 2.8L Turbo Diesel, DI, I-4. Not available on Extended Cab configurations. On SLE models, requires SLE Convenience Package, Trailering Package or All-Terrain Package. On SLT models, requires Trailering Package and Driver Alert Package. Available fall 2015.	-	-	0	0
3.6L V-6, DI, DOHC, VVT. Standard on all Crew Cab Long Box models and 4WD Crew Cab SLE and SLT configurations.	-	0	0	0
ENGINE BLOCK HEATER		0	0	0
EXHAUST BRAKE, SWITCH-ACTIVATED Included and only available with Duramax 2.8L Turbo Diesel engine	-	-	0	0
HILL DESCENT CONTROL Included and only available with All-Terrain Package	-	-	0	-
INTEGRATED TRAILER BRAKE CONTROLLER Included and only available with Duramax 2.8L Turbo Diesel engine	-	-	0	0
STABILITRAK Stability control system. Includes Trailer Sway Control.	•	•	•	•
OFF-ROAD SUSPENSION PACKAGE Included and only available with All-Terrain Package	-	-	0	-
TOW/HAUL MODE Included and only available with Duramax 2.8L Turbo Diesel or 3.6L V-6 engines	-	0	0	0
TRACTION CONTROL Electronic	•	•	•	•
TRAILERING PACKAGE Includes trailer hitch and 7-pin and 4-pin connector. On Canyon models, requires 3.6L V-6 engine and automatic locking rear differential. On SLE models, requires 3.6L V-6 engine or Duramax 2.8L Turbo Diesel engine and automatic locking rear differential. On SLT models, requires 3.6L V-6 engine or Duramax 2.8L Turbo Diesel engine. Not available with 2.5L I-4 engine.	-	0	0	0
TRANSFER CASE Electric, 2-speed AutoTrac (standard on 4WD models)	-	0	0	0
TRANSFER CASE SHIELD Included and only available with All-Terrain Package	-	-	0	-
<b>TRANSMISSION</b> 6-speed automatic, electronically controlled with overdrive. Includes Cruise Grade Braking and Powertrain Grade Braking. Standard on 4WD and all Crew Cab models.	-	0	•	•
6-speed manual. Standard on SL and Canyon Extended Cab 2WD models only. On Canyon Extended Cab 2WD model, requires 2.5L I-4 engine.	•	•	-	-

INSTRUMENTATION AND CONTROLS		_		
CRUISE CONTROL Electronic, automatic. On Canyon models, included and only available with Canyon Convenience Package.	-	0	•	•
<b>DEFOGGER</b> Rear-window electric. On Canyon models, included and only available with Canyon Convenience Package.	-	0	•	•
<b>DRIVER INFORMATION CENTER</b> With monochromatic display. Provides warning messages, odometer, trip odometer and basic vehicle information.	•	•	-	-
With multicolor display. Includes driver personalization, warning messages, odometer, trip odometer and vehicle information.	-	-	•	•
STEERING COLUMN Tilt-Wheel, manual	•	•	-	-
Tilt and telescopic	-	-	•	•
STEERING WHEEL Deluxe	•	•	-	-
Leather-wrapped with mounted audio controls	-	-	•	•
SEATING				
SEATS Vinyl front buckets	•	_	_	_
Cloth front buckets	_	•	•	_
Leather-appointed front buckets	-	-	-	•
Driver and passenger-side, forward-facing, flat-folding rear seats. Includes under-seat storage. Extended Cab models only. Not available on SL Extended Cab model.	-	•	•	•
Rear folding split bench. Crew Cab models only. Includes under-seat storage.	-	•	•	•
Driver 4-way power seat adjuster with manual recline and passenger 2-way manual, fore/aft with manual recline	•	•	•	•
Front-passenger 4-way power seat adjuster and power driver and passenger lumbar control. On SLE models, included and only available with All-Terrain Package.	-	-	0	•
Heated driver and front-passenger seats. On SLE models, included and only available with All-Terrain Package.	-	-	0	•
INTERIOR DETAILS				
CLIMATE CONTROL Single-zone manual climate control	•	•	•	_
Single-zone automatic climate control. On SLE models, included and only available with SLE Convenience Package.	-	_	0	•
CONSOLE Overhead	-	-	•	•
Floor, includes front compartment	•	•	•	•
FLOOR COVERING Color-keyed carpeting	-	•	•	•
Full-length vinyl	•	-	-	_
Color-keyed carpeted first- and second-row floor mats	-	•	•	•
HANDLES Door release, Jet Black	•	•	-	-
Chrome	-	-	•	•
MIRROR Inside rearview with manual day/night feature	•	•	-	-
Inside rearview auto-dimming	-	-	•	•
REMOTE KEYLESS ENTRY On Canyon models, included and only available with Canyon Convenience Package	-	0	•	•
REMOTE VEHICLE START SYSTEM On SLE models, included and only available with SLE Convenience Package	-	-	0	•
WINDOWS Power with driver express-up and -down	•	•	•	•
Rear sliding window. On SLE models, included and only available with SLE Convenience Package.	-	-	0	•

KEY ● STANDARD ○ AVAILABLE - NOT AVAILABLE

TRIM LEVELS

OPTION PACKAGES

CANYI SLE SLT

TRIM LEVELS

SANY ON SLE

CANYON CONVENIENCE PACKAGE Includes Remote Keyless Entry, cruise control, rear-window defogger, theft- deterrent system and EZ-Lift and Lower Tailgate	-	0	-	-
SLE CONVENIENCE PACKAGE Includes single-zone automatic climate control, rear sliding window and remote vehicle start system	-	-	0	-
DRIVER ALERT PACKAGE Includes Forward Collision Alert and Lane Departure Warning. On SLE models, requires SLE Convenience Package. Not available with All-Terrain Package.	-	-	0	0
ALL-TERRAIN PACKAGE Includes Off-Road Suspension Package, automatic locking rear differential (2WD only; standard 4WD), Hill Descent Control, 17" Dark Argent metallic cast-aluminum wheels, body-color rear bumper, front recovery hooks (2WD only; standard 4WD), transfer case shield (4WD only), Jet Black/Cobalt Red accents interior, heated front seats, 4-way power front-passenger-seat adjuster and power driver and front-passenger lumbar control. Requires SLE Convenience Package.	-	-	0	-
NIGHTFALL EDITION Includes black 5" rectangular assist steps, polished exhaust tip, body-color grille, 18" Ultra-Bright machined wheels with Dark Argent paint, spray-in bedliner, Onyx Black exterior paint and SLE Convenience Package.	-	-	0	-
ENTERTAINMENT/COMMUNICATION/NAVIGATION				
4.2" DIAGONAL COLOR DISPLAY Includes AM/FM stereo with USB <sup>2</sup> port and auxiliary jack	•	•	_	-
4.2" DIAGDNAL COLOR DISPLAY WITH INTELLILINK <sup>3</sup> Includes AM/FM stereo with USB <sup>2</sup> port, auxiliary jack, Bluetooth® <sup>4</sup> streaming audio for music and most phones, hands-free smartphone integration, Pandora® internet radio and voice-activated technology for radio and phone. Includes available OnStar 4G LTE!	-	0	-	-
8" DIAGONAL COLOR TOUCH-SCREEN WITH INTELLILINK <sup>3</sup> Includes AM/FM/SiriusXM <sup>5</sup> (with 3-month trial) with USB <sup>2</sup> port, auxiliary jack, text message alerts, Siri <sup>®</sup> Eyes Free functionality through voice command, Bluetooth <sup>4</sup> streaming audio for music and most phones, hands-free smartphone integration, Apple CarPlay, <sup>M7</sup> Pandora internet radio and voice-activated technology for radio and phone	-	-	•	•
B" DIAGONAL COLOR TOUCH-SCREEN NAVIGATION® WITH INTELLILINK® Includes AM/FM/SiriusXM® (with 3-month trial) with USB® port, auxiliary jack, text message alerts, Siri® Eyes Free functionality through voice command, Bluetooth® streaming audio for music and most phones, hands-free smartphone integration, Apple CarPlay,™7 Pandora internet radio and voice-activated technology for radio and phone	-	-	0	0
6-speaker system	•	•	•	•
Bose® premium 7-speaker system	-	-	0	0
AUDIO SYSTEM USB <sup>2</sup> PORT	•	•	•	•
Audio system USB <sup>2</sup> port located inside center console	-	-	•	•
USB <sup>2</sup> CHARGING PORTS 2 located on rear of center console	-	-	•	•
<b>ONSTAR 4G LTE</b> <sup>5</sup> 5-year Basic Plan <sup>9</sup> and 6 months of Guidance Plan. <sup>10</sup> On Canyon models, included and only available with 4.2" diagonal color display with IntelliLink. <sup>3</sup>	-	0	•	•
OnStar 4G LTE <sup>5</sup> Wi-Fi <sup>®</sup> hotspot capability (with 3-month/3GB trial, whichever comes first). On Canyon models, included and only available with 4.2" diagonal color display with IntelliLink. <sup>3</sup>	-	0	•	•
SIRIUSXM SATELLITE RADIO <sup>s</sup> Includes 3 trial months of service	-	-	•	•

EXTERIOR STYLING AND FUNCTIONALITY				
BUMPER Rear chrome with integrated corner steps	•	•	•	•
Rear body-color with integrated corner steps. Included and only available with All-Terrain Package.	_	-	0	-
DOOR HANDLES Black	•	•	-	-
Body-color	_	-	•	-
Chrome	-	-	-	•
FOG LAMPS Front	_	-	•	•
HEADLAMPS Projector-type with signature lighting	•	•	•	•
LIGHTING Overhead cargo box	•	•	•	•
DUTSIDE MIRRORS Outside remote with manual-folding, black	•	•	-	-
Power-adjustable, body-color, remote, manual-folding with driver-side spotter mirror	_	-	•	-
Heated power-adjustable, chrome, manual-folding with driver-side spotter mirror	-	-	-	•
MOLDINGS Black beltline	•	•	-	-
Chrome beltline	-	-	•	•
RECOVERY HODKS Front. Standard on 4WD models only. On 2WD SLE models, included and only available with All-Terrain Package.	-	•	•	•
SPRAY-IN BEDLINER Includes GMC logo	-	0	0	0
TAILGATE EZ-Lift and Lower Tailgate. On Canyon models, included and only available with Canyon Convenience Package.	-	0	•	•
ocking feature	•	•	•	•
SAFETY AND SECURITY				
AIR BAGS <sup>®</sup> Dual-stage frontal and seat-mounted side-impact for driver and front passenger, head-curtain for front and rear outboard seating positions and front Passenger Sensing System	•	•	•	•
FORWARD COLLISION ALERT AND LANE DEPARTURE WARNING Included and only available with Driver Alert Package	_	-	0	0
DAYTIME RUNNING LAMPS With automatic lamp control	•	•	•	•
REAR VISION CAMERA SYSTEM With dynamic grid lines	•	•	•	•
THEFT-DETERRENT SYSTEM Immobilization	•	•	•	•
THEFT-DETERRENT SYSTEM Unauthorized entry. On Canyon models, included and only available with Canyon Convenience Package.	-	0	•	•

"2WD Extended Cab only. 2Not compatible with all devices. 3Full functionality requires compatible Bluetooth and smartphone. Some devices require USB connectivity. Data plan rates apply. 4Go to my.gmc.com/learn to find out which phones are compatible with the vehicle. 5Devices manufactured prior to 2006 may not be compatible. Please consult your device manufacturer for information regarding the WPA2 security protocol and Wi-Fi device compatibility. Vehicle must be started or in accessory mode to access Will-Fi. Visit onstar.com for details and system limitations. 5If you subscribe after your trial period, subscriptions are continuous usual visit on cancel. See SiriusXM Customer Agreement for complete terms at siriusxm.com. Other fees and taxes will apply. All fees and subject to change. For more information about Nav1raffic, visit siriusxm.com/nav1raffic. XM satellite service is available only to those in the 4B contiguous USA and D.C. 7 Vehicle user interface is a product of Apple® and Apple's® terms and privacy statements apply. Requires compatible manufactured privacy statements apply. Pequires compatible manufactured privacy statements apply. Pequires compatible manufactured privacy statements apply. Pequires and newer vehicles and is transferable, including Vehicle Diagnostics, Dealer Maintenance Notification and access to limited OnStar RemoteLink mobile app features. The OnStar Basic Plan does not include emergency, security or navigation services. These and other services are available under a paid plan. Visit onstar.com for vehicle navigation screen services. These and other services are available under a paid plan. Visit onstar.com for vehicle services. These and other services are available under a paid plan. Visit onstar.com for vehicle services. These and other services are available under a paid plan. Visit onstar.com for coverage map, details and system limitations. Requires factory-installed remote start. Available 46 LTE Wi-Fi requires compatible mobile device, active OnStar subscription and da

#### PRO GRADE PROTECTION

For 2016, Canyon comes with the Pro Grade Protection Plan, which includes two maintenance visits, 3-year/36,000-mile bumper-tobumper limited warranty<sup>2</sup> and 5-year/60,000-mile powertrain limited warranty,<sup>2</sup> Roadside Assistance and Courtesy Transportation.

Starting with the owner orientation—and full tank of gas—you receive when you take possession of your Canyon to the 24-Hour Roadside Assistance, Courtesy Transportation and Travel Benefits, you receive a portfolio of owner privileges that lasts throughout your warranty. For expert product information, Roadside Assistance or other services, call 1-800-GMC-8782.

TRAVEL BENEFITS AND ROADSIDE ASSISTANCE Available around the clock; trip routing service, a program for reimbursement for trip interruption due to necessary warranty repairs, towing, flat tire change, jump-starts and more for 5 years or 60,000 miles (whichever comes first).

COURTESY TRANSPORTATION Available at participating dealers; shuttle service, reimbursement of certain public transportation or fuel expenses for overnight warranty repairs and courtesy rental for overnight work repairs. See your dealer for details.

GMC OWNER CENTER A complimentary, one-stop resource to enhance your GMC ownership experience. It's easy to sign up. Just go to am.com/amownercenter/amc.

#### DNSTAR



On Star services require vehicle electrical system (including battery), wireless service and GPS satellite signals to be available and operating for features to function properly. OnStar service required. OnStar acts as a link to existing emergency service providers. Not all vehicles may transmit all crash data. Visit onstar.com for coverage maps, details and system limitations. Services vary by model and conditions.

#### SIRIUSXM SATELLITE RADIO



SiriusXM Satellite Radio3 is standard on select Canvon models. It includes 3 trial months of service. SiriusXM Satellite Radio makes your drive come alive with commercial-free music channels from virtually every genre.

artist-dedicated channels, live performances and more. Tune in to live play-by-play from the biggest sports, exclusive entertainment from top personalities, compelling talk, hilarious comedy, world-class news, local traffic and weather and family-friendly programming. Welcome to the world of satellite radio. Visit siriusym com for details.

#### GMC CERTIFIED SERVICE

Certified Service

To help your Canyon live up to its performance promise, GMC Certified Service—found exclusively at your GMC dealer—is there. With all the engineering excellence in Canyon, GM-trained technicians have the expertise to care for all of it.

#### ADDITIONAL NOTES

A NOTE ON CHILD SAFETY Always use safety belts and the correct child restraint for your child's age and size, even with air bags. Even in vehicles equipped with the Passenger Sensing System, children are safer when properly secured in a rear seat in the appropriate infant, child or booster seat. Never place a rear-facing infant restraint in the front seat of any vehicle equipped with an active frontal air bag. See your vehicle Owner's Manual and child safety seat instructions for more safety information.

TRAILERING AND OFF-ROAD INFORMATION Please carefully review the Owner's Manual for important safety information about trailering or off-road driving in your vehicle.

FLEET ORDERS Some standard content may be deleted with fleet orders. See dealer for details.

**ENGINES** GMC products are equipped with engines produced by GM Powertrain or other suppliers to GM worldwide. The engines in GMC products may also be used in other GM makes and models.

GMC.COM See more of Canyon on our website: amc.com/canyon. More photos and information: hot links to related subjects: convenient dealer locator: pricing quide, spec out your own vehicle, Or call 1-800-GMC-8782,



BUYPOWER CARD™ Now it's even easier to get into the GMC of your dreams. Every purchase gives you Earnings redeemable toward part or even all of a new GMC, Chevrolet, Buick or Cadillac. Every year, enioy 5 percent Earnings on your first \$5,000 in purchases and 2 percent unlimited Earnings after that. No expiration on Earnings and no limit on how much you can earn or redeem.

Learn more at buypowercard.com/catalog. YOUR CARD IS THE KEY.™

IMPORTANT WORDS ABOUT THIS CATALOG We have tried to make this catalog comprehensive and factual. We reserve the right, however, to make changes at any time, without notice, in prices, colors, materials, equipment, specifications, models and availability. Specifications, dimensions, measurements, ratings and other numbers in this catalog and other printed materials provided at the dealership or affixed to vehicles are approximates based upon design and engineering drawings and prototypes and laboratory tests. Your vehicle may differ due to variations in manufacture and equipment. Since some information may have been updated since the time of printing, please check with your GMC dealer for complete details. GMC reserves the right to lengthen or shorten the model year for any product for any reason, or to start and end model years at different times. All competitive claims are based on the latest information available at the time of printing and GM Midsize Truck segment.

AN IMPORTANT NOTE ABOUT ALTERATIONS AND WARRANTIES Installations or alterations to the original equipment vehicle for chassis) as distributed by General Motors are not covered by the General Motors New-Vehicle Limited Warranty. The special body company, assembler, equipment installer or upfitter is solely responsible for warranties on the body or equipment and any alterations for any effect of the alterations) to any of the parts, components, systems or assemblies installed by GM. General Motors is not responsible for the safety or quality of design features, materials or workmanship of any alterations by such suppliers.

NEW-VEHICLE LIMITED WARRANTY All GMC light-duty vehicles come with a fully transferable, no-deductible 5-year/60.000-mile (whichever comes first) Powertrain Limited Warranty, GM vehicles registered in the USA are also covered for 3 years or 36,000 miles (whichever comes first). Coverage includes tires and towing to your nearest GMC dealership. Repairs will be made to correct any vehicle defect and most warranty repairs will be made at no charge. In addition, rust-through corrosion will be covered for 6 years or 100,000 miles (whichever comes first). Canvon also comes with two maintenance visits within the first 2 years/24.000 miles (whichever comes first).1 See dealer for details.

ASSEMBLY GMC vehicles and their components are assembled or produced by different operating units of General Motors, its subsidiaries or suppliers to GM worldwide. We sometimes find it necessary to produce GMC vehicles with different or differently sourced components than originally scheduled. Since some options may be unavailable when your vehicle is assembled, we suggest that you verify that your vehicle includes the equipment you ordered or, if there are changes, that they are acceptable to you.

GMMOBILITY.COM (1-800-323-9935) GM Mobility offers financial assistance for eligible adaptive equipment to make automotive travel easier for persons with disabilities or special transportation needs. To learn more about special GM Mobility offers, visit ammobility.com.

Maintenance visits must occur within 2 years or 24,000 miles of vehicle delivery, whichever comes first. Does not include air filters. See participating dealer for other restrictions and complete details. Whichever comes first. See dealer for limited warranty details. If you subscribe after your trial period, subscriptions are continuous until you call Sirius XM to cancel. See Sirius XM Customer Agreement for complete terms at sirius XM concel. See Sirius XM Customer Agreement for complete terms at sirius XM concel. fees and taxes will apply. All fees and programming subject to change. For more information about NavTraffic, visit siriusxm.com/navtraffic. XM satellite service is available only to those in the 48 contiguous USA and D.C.

©2015 General Motors. All rights reserved. GM, the GM logo, GMC, the slogans, emblems, vehicle model names, vehicle body designs and other marks appearing in this catalog are the trademarks and/or service marks of General Motors, its subsidiaries, affiliates or licensors. Apple, Apple CarPlay, Siri and iPhone are registered trademarks of Apple, Inc. Facebook is a registered trademark of Facebook, Inc. Twitter is a registered trademark of Twitter, Inc. YouTube is a registered trademark of Google, Inc. Sirius, XM and all related marks and logos are trademarks of Sirius XM Radio, Inc. BlackBerry is a registered trademark of BlackBerry Limited.





